

USA- Pizza Sales

1-- 1 total sales

select concat('\$',round(sum(quantity * price)/1000,2),'k') as total_sales from sales_data;

	total_sales
▶	\$189.48k

-- 2 sales amount by state

select branch, concat('\$',round(sum(quantity * price)/1000,2),'k') as total_sales from sales_data
group by branch;

	branch	total_sales
▶	California	\$37.80k
	Nevada	\$39.34k
	Oregon	\$37.33k
	Arizona	\$39.12k
	Idaho	\$35.88k

– 3 total avg sales

Ans 3-. select concat('\$',round(avg(quantity * price)/1,1),'k') as total_pct_sales from
sales_data

	total_sales
▶	\$37.9k

-- 4 sales by manager

Ans 4.select

b.manager,

concat('\$',round(sum(s.quantity * s.price)/1000,2),'k') as Total_Sale,

concat(round(sum(s.quantity * s.price)*100 /(select sum(quantity*price) from sales_data),2),'%')

as pct

from

sales_data as s join branch_data as b

on s.branch = b.branch

group by b.manager;

	manager	Total_Sale	pct
▶	Christy_Olson	\$37.80k	19.95%
	Dan_Peterson	\$39.34k	20.76%
	Mable_Lindsey	\$37.33k	19.70%
	Kyle_Carr	\$39.12k	20.65%
	Rachel_Gomez	\$35.88k	18.94%

-- 6 sales amount by pizza type

Asn 6 .select pizza_type, concat('\$',round(sum(quantity * price)/1000,1),'k') as total_sales from sales_data group by pizza_type order by sum(quantity * price)/1000 desc;

	pizza_type	total_sales
▶	Hot Pepperoni Feast	\$17.2k
	Chicken Suya	\$15.3k
	BBQ Philly Steak	\$15.2k
	Hot Veggie	\$15.2k
	Pepperoni Feast	\$14.5k
	BBQ Chicken	\$14.4k
	Margarita	\$13.9k
	Pepperoni Suya	\$12.9k

6- target date by sales

Asn 6.- select pizza_target.date, pizza_target.Target, sum(sales_data.quantity*sales_data.price) as Sales from sales_data join pizza_target on pizza_target.date = sales_data.date group by pizza_target.date, pizza_target.Target order by pizza_target.date;

	date	Target	Sales
▶	2015-12-03	16553	15048.00
	2015-12-04	11482	14352.00
	2015-12-05	16773	15248.00
	2015-12-06	15488	15488.00
	2015-12-07	18024	15020.00
	2015-12-08	17078	14232.00
	2015-12-09	16594	13828.00
	2015-12-10	15409	14008.00



USA- Pizza Sales Dashboard

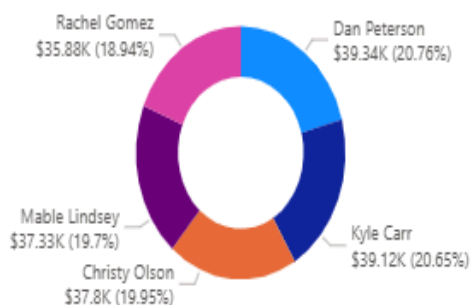
\$1,89,480.0

total sales

\$37.9

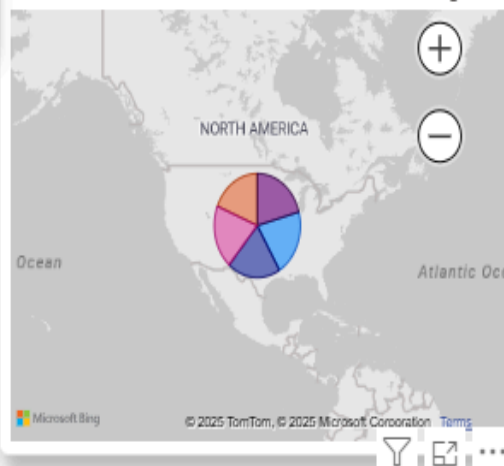
Avg sales

total sales by Manager



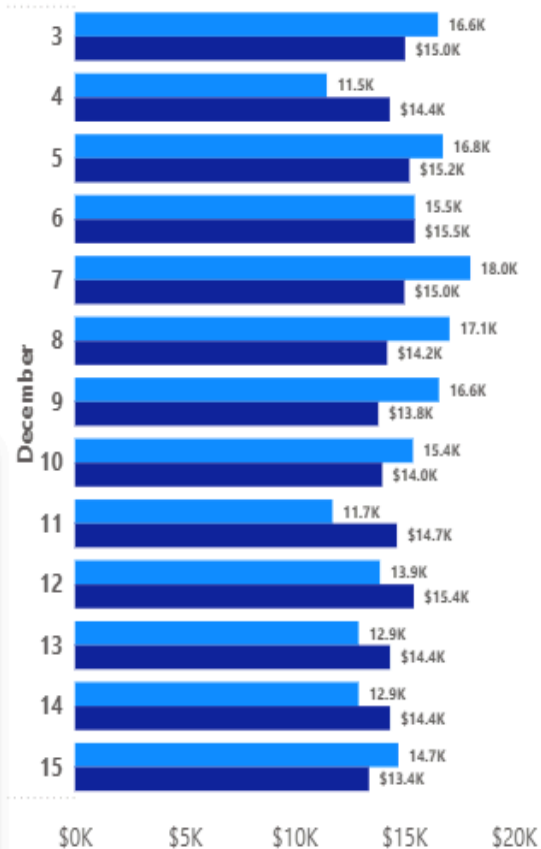
Sum of total sales by country and Branch

Branch ● Arizona ● California ● Idaho ● Nevada ● Oregon



Sum of Target and Sum of total sales by Month and Day

● Sum of Target ● Sum of total sales



Total sales by Pizza Type

