

# HR ANALYTICS DASHBOARD

Department

Human Resources

Research & Deve...

Sales

Attrition Count by Gender

Male

Female

150

87

Count of Employee

1470

Attrition Count

237

Attrition Rate

16.1%

Avg Age

37

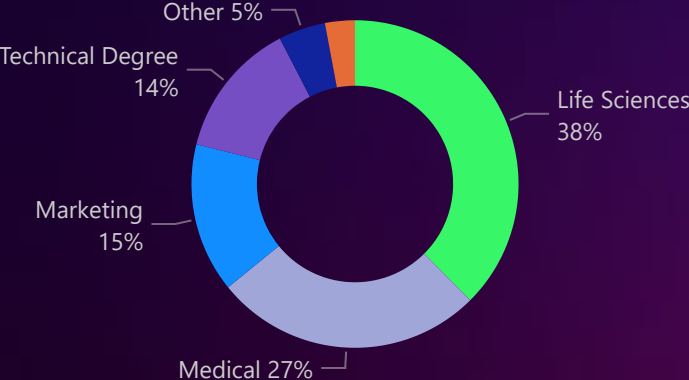
Avg Salary

6.5K

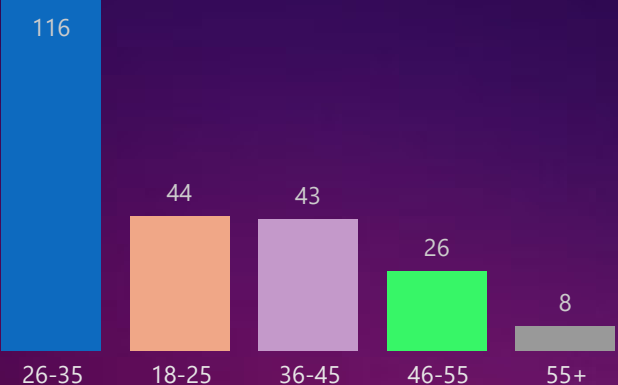
Avg Years

7.01

Attrition Count by Education Field



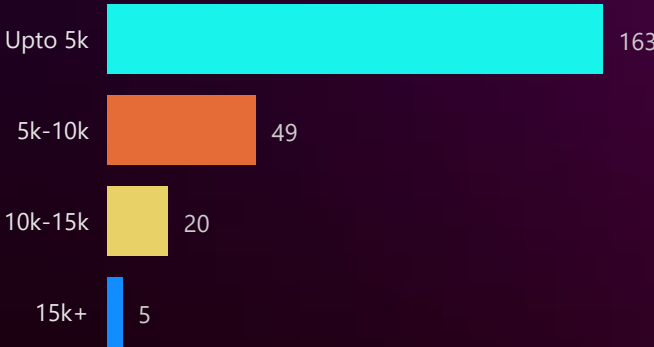
Attrition Count by Age Group



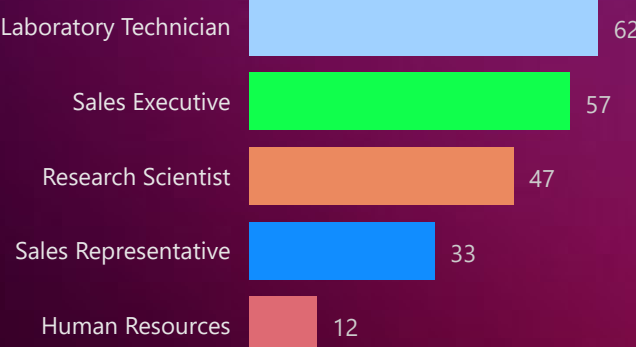
Job Satisfaction by Attrition

JobRole	1	2	3	4	Total
Healthcare Representative	2.00	2.00	1.00	4.00	9.00
Human Resources	5.00	2.00	3.00	2.00	12.00
Laboratory Technician	20.00	8.00	21.00	13.00	62.00
Manager	1.00	2.00	1.00	1.00	5.00
Manufacturing Director	2.00	2.00	4.00	2.00	10.00
Research Director	0.00	1.00	1.00	0.00	2.00
Research Scientist	13.00	10.00	15.00	9.00	47.00
Sales Executive	16.00	9.00	18.00	14.00	57.00
Sales Representative	7.00	10.00	9.00	7.00	33.00
Total	66.00	46.00	73.00	52.00	237.00

Attrition Count by Age Group



Attrition Count by Job Role



Attrition Count by Years at Company

