

ROAD ACCIDENTS ANALYSIS

Road Surface

All

Weather Conditions

All

Total CY Casualties

195.7K
-11.89%

Total CY Accidents

144.4K
-11.70%

CY Fatal Accidents

1.5K
-35.57%

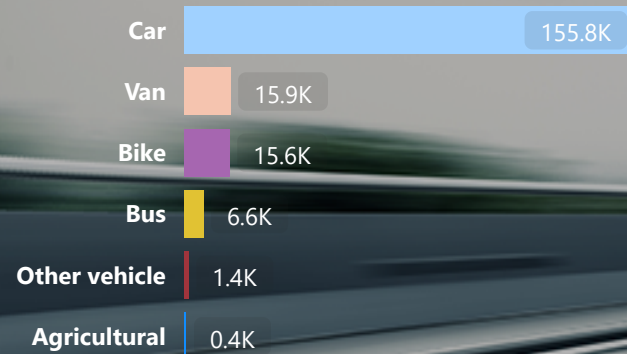
CY Serious Accidents

18.8K
-14.51%


CY Slight Accidents

124.1K
-10.84%

Casualties by Vehicles Type



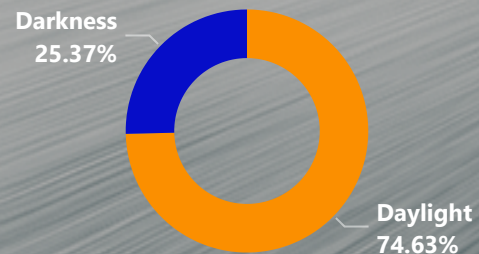
CY Casualties vs PY Casualties Monthly Trend



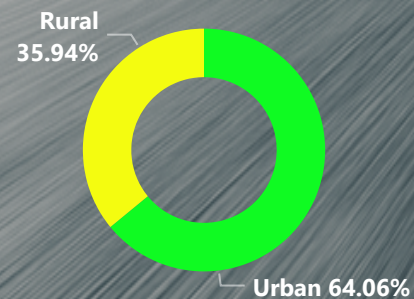
Casualties by Location



Casualties by Light Conditions



CY Casualties Rural/Urban



Casualties by Road Type

