

city

All

room_class

All

May 22

Jun 22

Jul 22

19

20

21

22

23

24

25

26

27

28

29

30

Revenue

1.69bn

Revpar

7.34K

DSRN

2.53K

Occupancy%

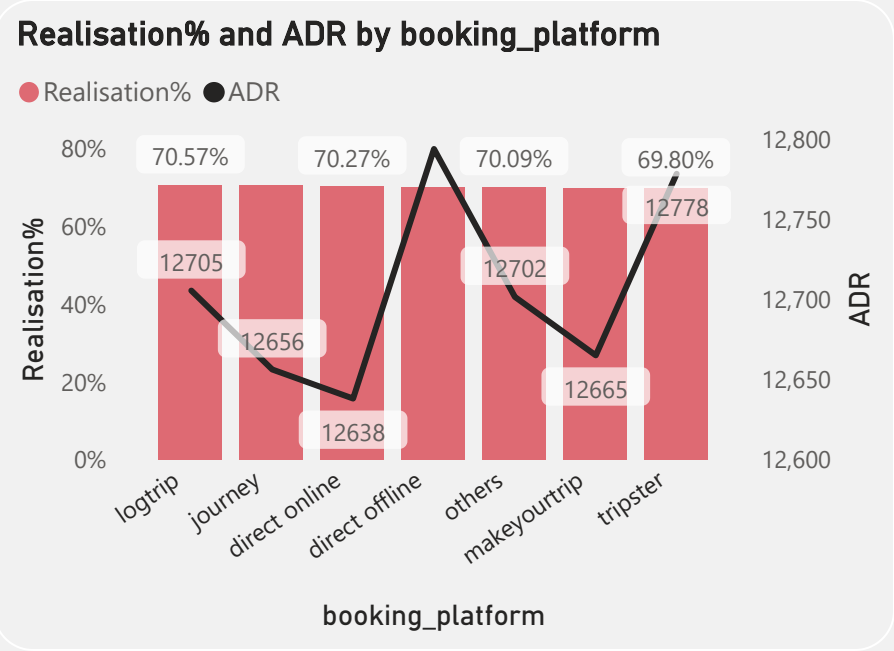
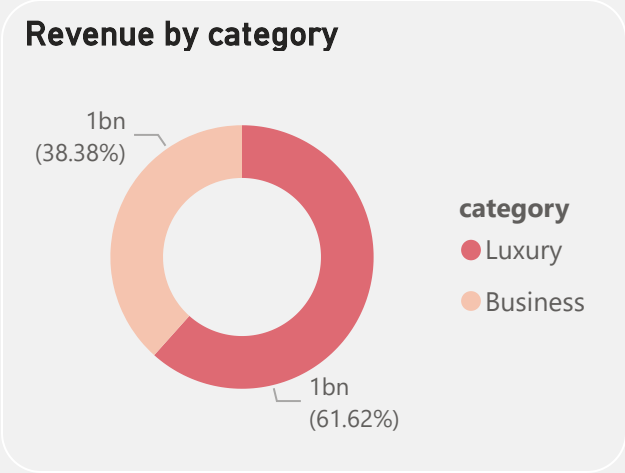
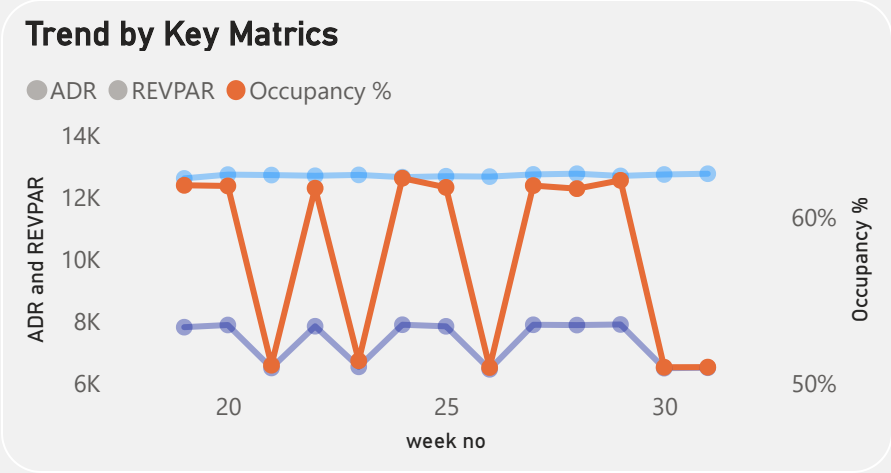
57.79...

ADR

12.70K

Realisation

70.14%



property_id	property_name	Revenue	Occupancy %	Cancelled %	Realisation%	Average Ratings	DURN
18561	Atliq Blu	55.30M	65.46%	24.27%	70.36%	4.25	49.
17563	Atliq Palace	100.25M	66.13%	24.38%	70.67%	4.29	48.
17559	Atliq Exotica	92.89M	66.09%	24.04%	70.81%	4.32	47.
17560	Atliq City	86.89M	53.07%	25.12%	69.51%	3.04	45.
19560	Atliq City	80.76M	65.53%	26.46%	69.00%	4.28	44.
19562	Atliq Bay	81.35M	65.66%	24.29%	70.47%	4.28	44.
19561	Atliq Blu	72.12M	53.25%	24.64%	69.80%	3.08	43.
19563	Atliq Palace	67.75M	53.42%	25.36%	69.50%	3.02	40.
18559	Atliq Exotica	47.31M	44.57%	24.33%	70.57%	2.33	40.
17561	Atliq Blu	73.07M	66.19%	24.41%	70.14%	4.30	39.
17558	Atliq Grands	73.82M	53.60%	25.67%	69.91%	3.05	38.
16562	Atliq Bay	55.77M	53.40%	25.24%	69.34%	3.07	36.
16560	Atliq City	54.30M	53.61%	24.03%	71.20%	3.01	36.
19559	Atliq Exotica	59.22M	52.72%	24.54%	70.76%	3.04	26.
Total		1687.76M	57.79%	24.84%	70.14%	3.62	1,024.0