

Blinkit

India's Last Minute App

FILTER PANEL

Outlet Location Type

All

Outlet Size

All

Item Type

All

\$776.32K

TOTAL SALES



\$141

AVERAGE SALES



3.9

AVG RATING



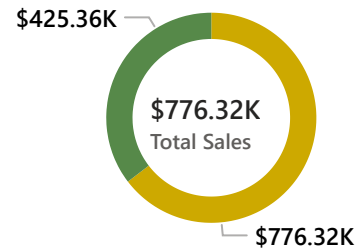
5517

NO OF ITEMS



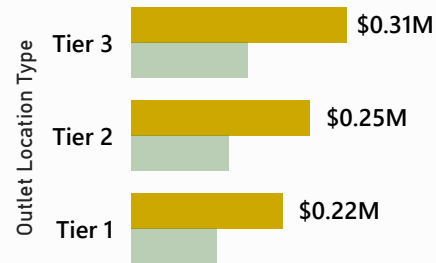
Fat Content

Low Fat Regular

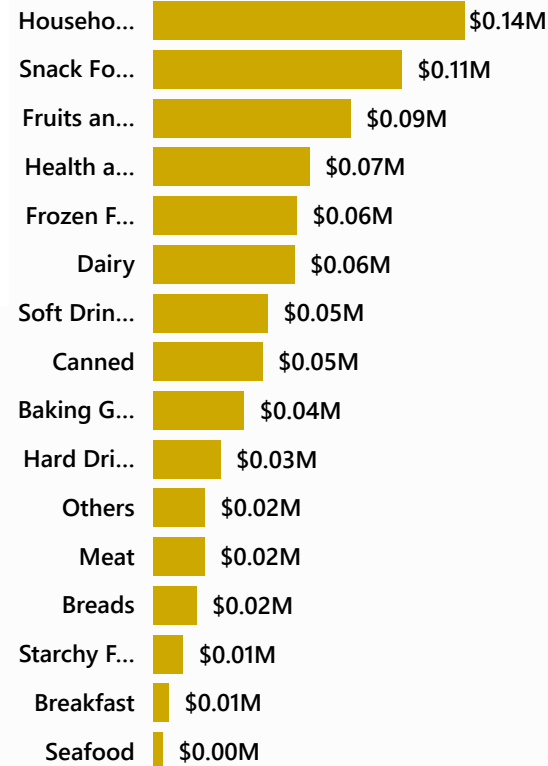


FAT BY OUTLET

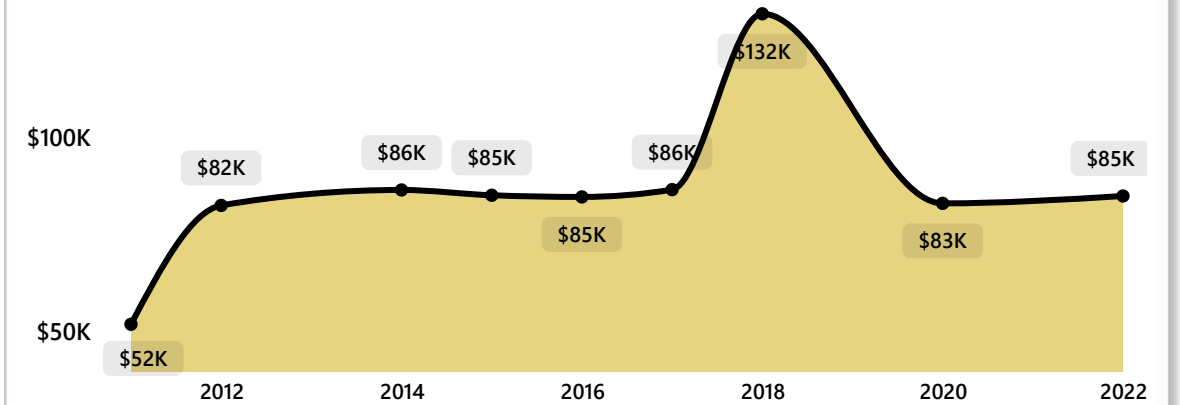
Low Fat Regular



ITEM TYPE

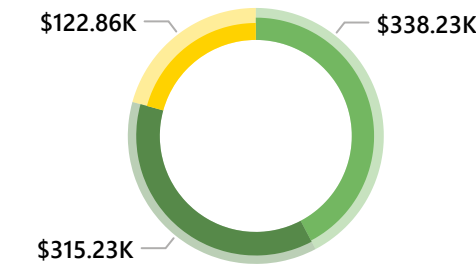


OUTLET ESTABLISHMENT

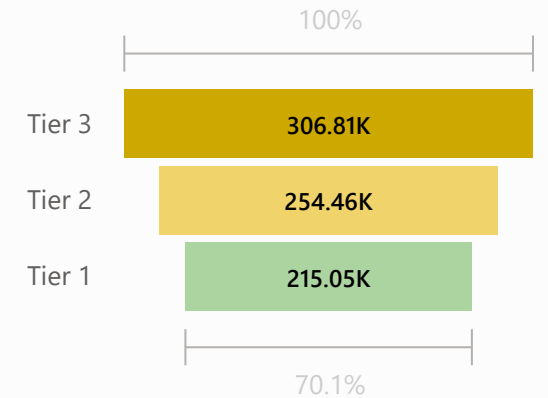


OUTLET SIZE

Medium Small High



OUTLET LOCATION



OUTLET TYPE

Outlet Type	No Of Items	Total Sales	Item Visibility	Average Sales	Avg_Rating
Supermarket Type1	3609	\$507.89K	0.06	\$141	4
Grocery Store	705	\$99.81K	0.10	\$142	4
Supermarket Type3	605	\$83.77K	0.06	\$138	4
Supermarket Type2	598	\$84.84K	0.06	\$142	4