



Overall



Vehicle Type



Revenue



Cancellation




Ratings

Date

05-07-2024



31-07-2024



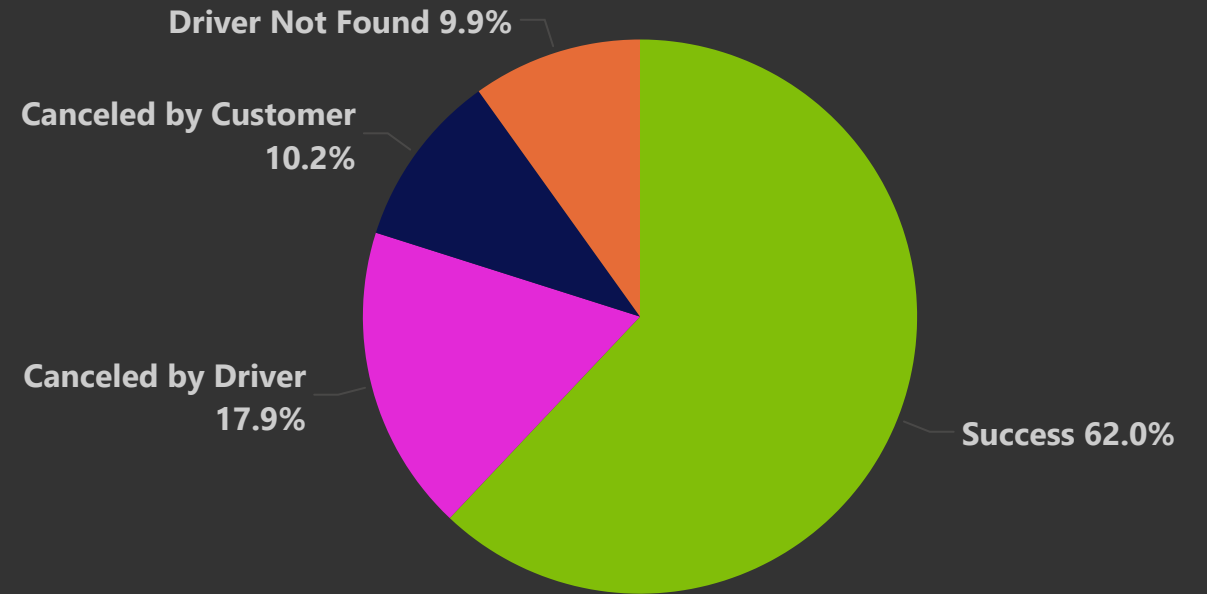
Total Booking

89,653

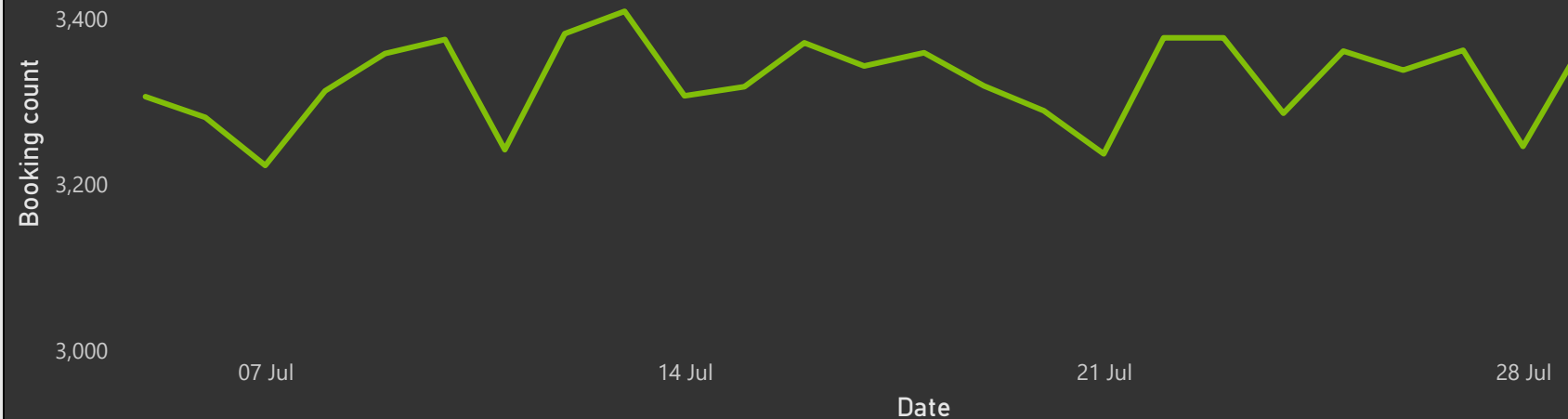
Total Booking Value

30M

Booking Status Breakdown



Ride Volume Over Time





Overall



Vehicle Type



Revenue










Cancellation



Ratings

01-07-2024

31-07-2024

Vehicle Type	Total Booking Value	Success Booking Value	Avg. Distance Travelled	Total Distance Travelled
 Prime Sedan	8.30M	5.22M	25.01	235K
 Prime SUV	7.93M	4.88M	24.88	224K
 Prime Plus	8.05M	5.02M	25.03	227K
 Mini	7.99M	4.89M	24.98	460K
 Auto	8.09M	5.05M	10.04	92K
 Bike	7.99M	4.97M	24.93	228K
 E-Bike	8.18M	5.05M	25.15	231K



Overall



Vehicle Type



Revenue

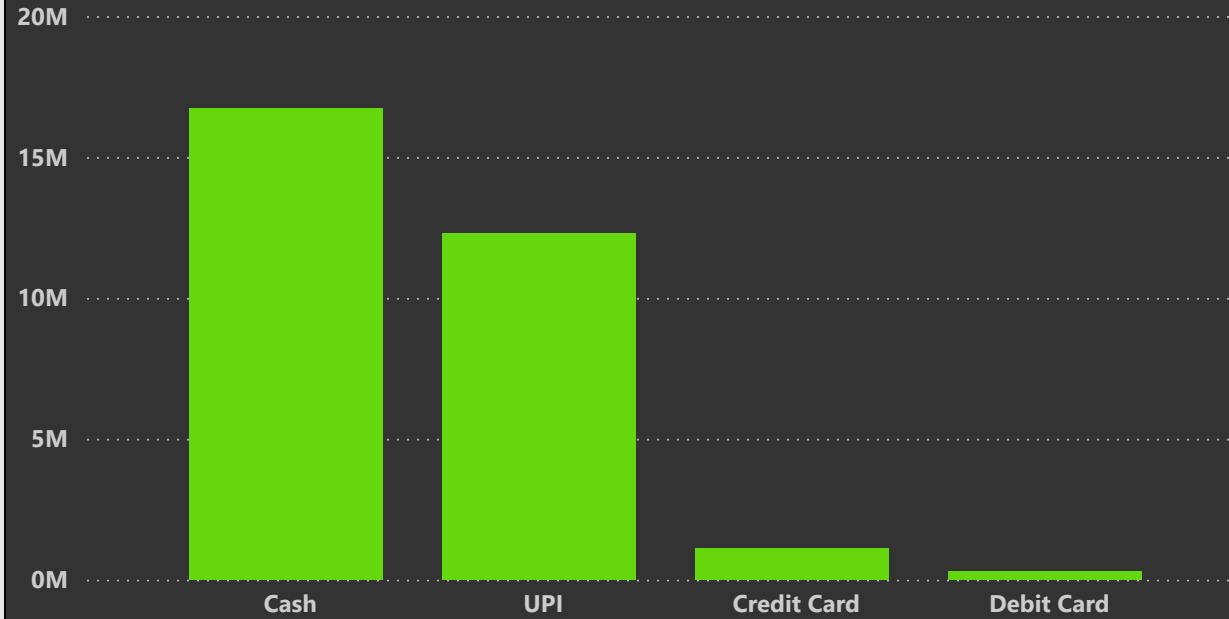


Cancellation



Ratings

## Revenue by Payment Method



## Date

05-07-2024



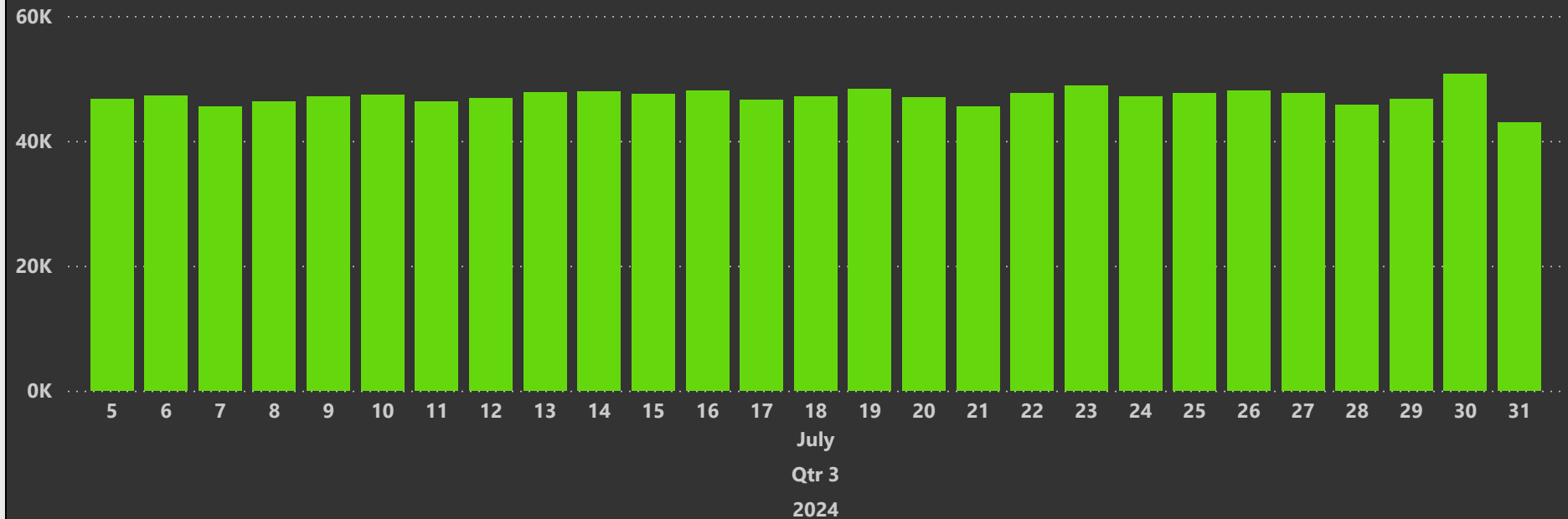
31-07-2024



## Top 5 Customers

customer_id	Sum of booking_value
CID308763	6281
CID353074	6110
CID785112	8025
CID836942	6019
CID868113	5986

## Ride Distance Distribution Per Day





Overall



Vehicle Type



Revenue



Cancellation




Ratings

Date

01-07-2024



23-07-2024



Total Booking

76,557

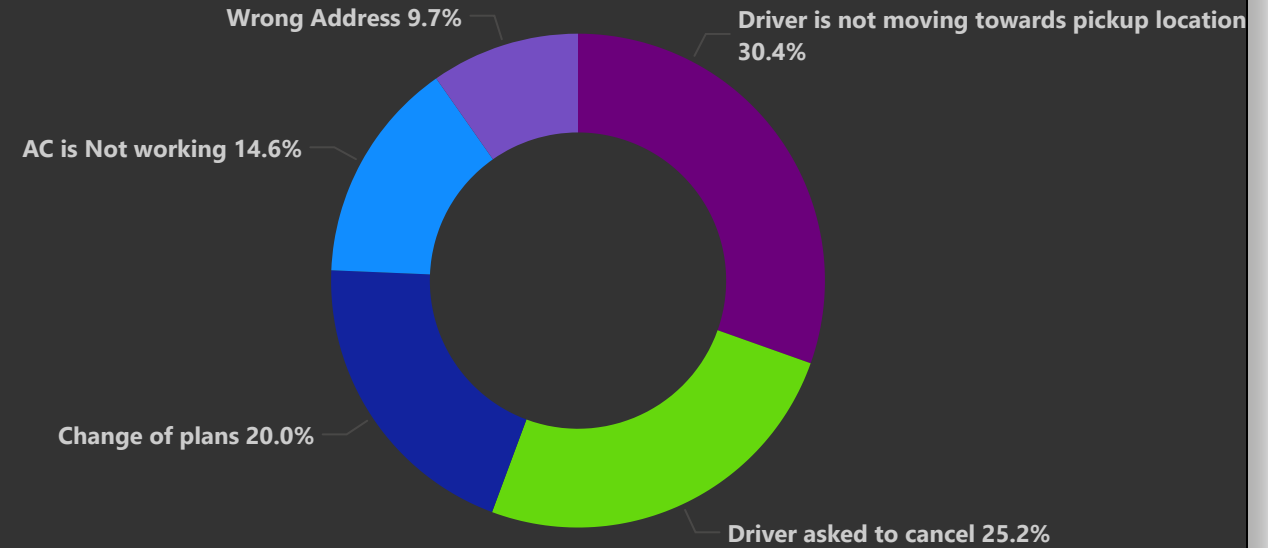
Succeeded Bookings

47,526

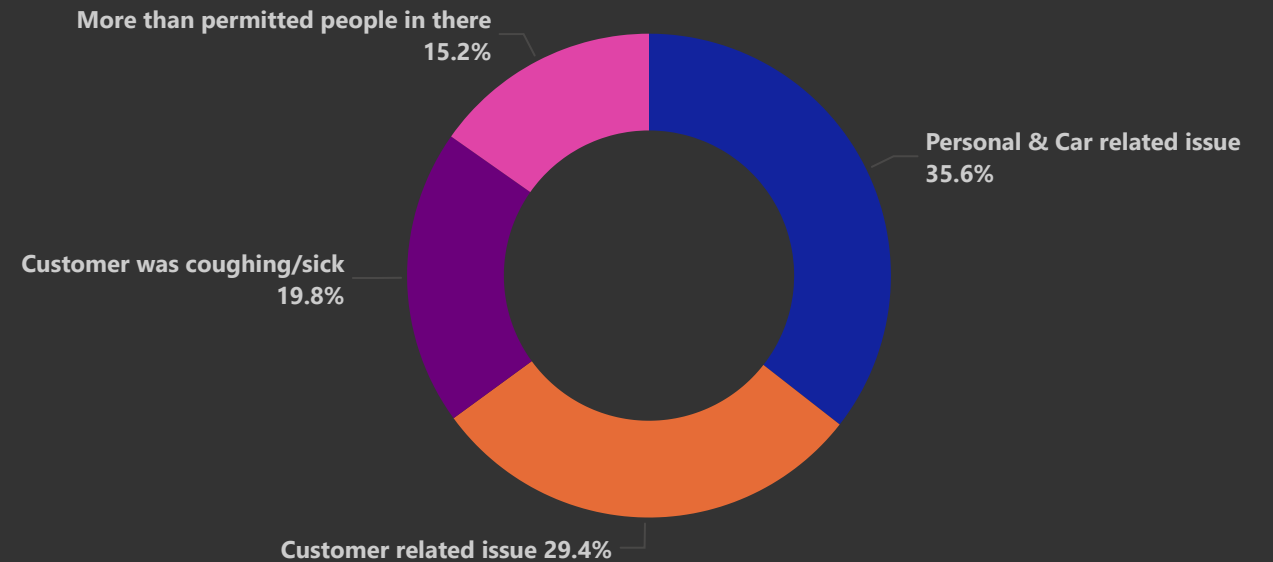
Cancelled Bookings

29,031

Cancelled Ride by Customer



Cancelled Ride by Drivers





Overall



Vehicle Type



Revenue



Cancellation



Ratings

Date

01-07-2024



27-07-2024



## Customers Rating

Prime Sedan	Prime SUV	Prime Plus	Mini	Auto	Bike	E-Bike
4.00	4.00	4.01	4.00	4.00	3.99	3.98

## Drivers Rating

Prime Sedan	Prime SUV	Prime Plus	Mini	Auto	Bike	E-Bike
3.99	4.00	4.00	3.99	4.01	3.99	4.01