

# HR ANALYTICS DASHBOARD

Education

All

MYAKALA ABHIVARMA

Employee Counts

1470

Attrition

237

Attrition rate

16.12%

Employee Counts

1233

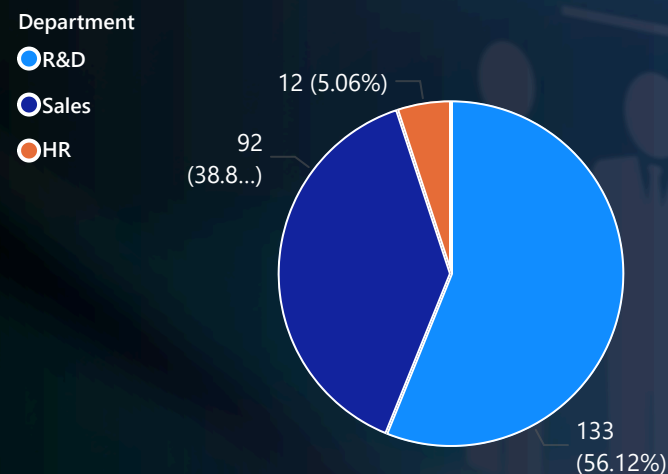
Employee Counts

37

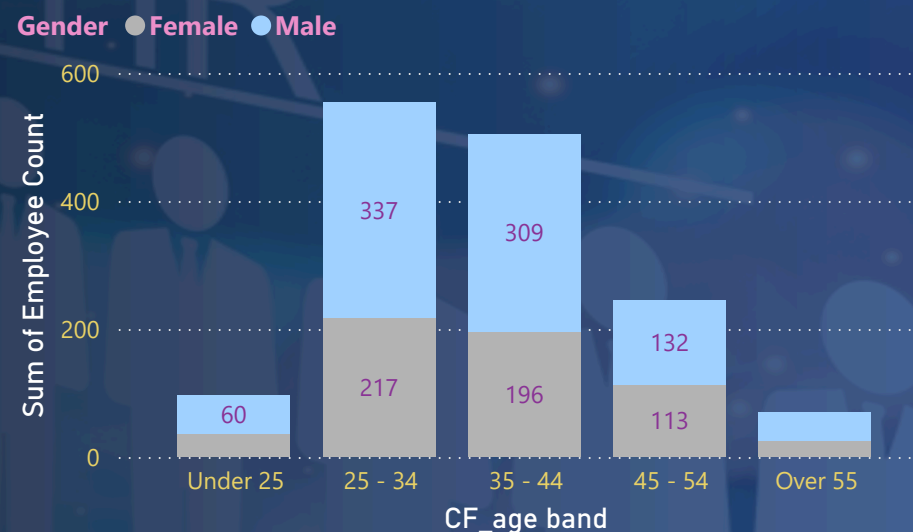
Attrition by Gender

Male 150  
87

Department Wise Attrition



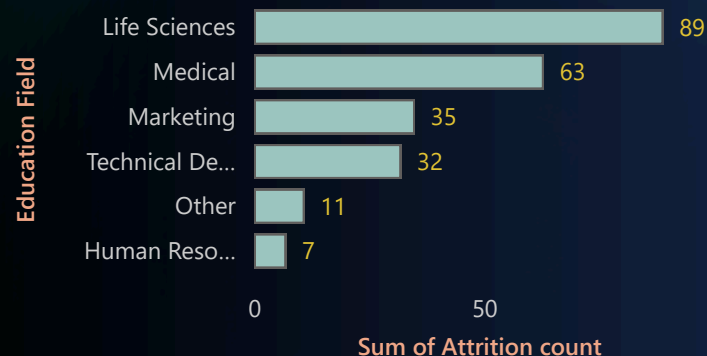
No Of Employee By Age Group



Job Satisfaction Rating

Job Role	1	2	3	4	Total
Healthcare Representative	26	19	43	43	131
Human Resources	10	16	13	13	52
Laboratory Technician	56	48	75	80	259
Manager	21	21	27	33	102
Manufacturing Director	26	32	49	38	145
Research Director	15	16	27	22	80
Research Scientist	54	53	90	95	292
Sales Executive	69	54	91	112	326
Sales Representative	12	21	27	23	83
Total	289	280	442	459	1470

Edu field wise Attrition



Attrition Rate By Gender For Different Age Group

