

























2 World Giving Index full table

Country								
	Ranking	Score (%)	Ranking	Score (%)	Ranking	Score (%)	Ranking	Score (%)
Myanmar	1	64	63	49	1	91	2	51
United States of America	1	64	1	79	9	68	5	44
Canada	3	60	11	66	6	71	5	44
Ireland	4	60	15	64	4	74	10	41
New Zealand	5	58	7	69	13	62	5	44
Australia	6	56	12	65	10	66	16	37
Malaysia	7	55	19	63	15	60	10	41
United Kingdom	7	55	24	61	4	74	33	29
Sri Lanka	9	54	40	56	17	56	3	50
Trinidad and Tobago	10	54	2	75	21	49	16	37
Bhutan	11	53	46	54	12	63	9	43
Netherlands	12	53	46	54	7	70	21	34
Indonesia	13	51	67	48	10	66	13	40
Iceland	14	50	52	52	7	70	33	29
Kenya	15	49	10	67	24	43	16	37
Malta	16	49	86	43	2	78	46	25
Austria	17	48	35	57	16	57	33	29
Denmark	18	47	44	55	13	62	52	23
Iran	19	46	22	62	20	52	50	24
Jamaica	20	45	4	73	58	26	20	35
Nigeria	21	44	19	63	50	29	10	41
Thailand	21	44	106	38	3	77	70	18
Cyprus	23	43	29	58	22	47	46	25
Turkmenistan	23	43	40	56	75	21	1	53
Finland	25	43	46	54	24	43	25	32
Guatemala	25	43	29	58	47	31	13	40
Dominican Republic	27	42	24	61	41	33	25	32
Germany	28	42	29	58	27	42	46	25
Uzbekistan	28	42	29	58	75	21	4	46
Philippines	30	41	35	57	56	27	15	38
Syria	30	41	12	65	37	36	60	21
Israel	32	40	98	40	19	53	39	28
Mongolia	32	40	86	43	27	42	19	36
Costa Rica	34	40	15	64	38	34	55	22
Slovenia	34	40	72	47	29	41	25	32
South Africa	34	40	15	64	68	23	23	33
Tajikistan	34	40	56	51	61	25	5	44
Uganda	34	40	9	68	71	22	30	30
Northern Cyprus	39	40	12	65	31	40	90	14
Guinea	40	39	22	62	58	26	30	30
Haiti	40	39	78	45	23	44	33	29
Sweden	40	39	56	51	18	55	104	12
Iraq	43	39	2	75	62	24	70	18
Nepal	44	38	52	52	38	34	33	29
Liberia	45	38	4	73	130	7	21	34
Panama	46	38	78	45	35	37	29	31

2 World Giving Index full table continued

Country								
	Ranking	Score (%)	Ranking	Score (%)	Ranking	Score (%)	Ranking	Score (%)
Saudi Arabia	47	37	7	69	47	31	107	11
Taiwan	47	37	62	50	31	40	60	21
Zambia	47	37	6	71	120	10	30	30
Chile	50	36	56	51	24	43	83	15
Kosovo	50	36	35	57	34	39	96	13
Belgium	52	36	86	43	29	41	50	24
Colombia	53	35	24	61	62	24	65	20
Ghana	54	34	24	61	93	16	43	26
Sierra Leone	55	34	19	63	120	10	33	29
Malawi	56	34	29	58	83	20	52	23
Bolivia	57	33	46	54	83	20	43	26
Cameroon	58	33	15	64	87	17	70	18
Honduras	58	33	76	46	75	21	25	32
Republic of Korea	60	33	86	43	41	33	55	22
Pakistan	61	32	67	48	45	32	78	16
Botswana	62	32	44	55	87	17	52	23
Spain	62	32	51	53	56	27	83	15
Uruguay	62	32	56	51	50	29	83	15
Lebanon	65	31	63	49	45	32	104	12
Luxembourg	65	31	126	31	31	40	55	22
Nicaragua	67	30	86	43	52	28	65	20
Paraguay	68	30	92	41	38	34	90	14
Côte d'Ivoire	69	29	28	60	85	19	114	9
Gabon	69	29	29	58	87	17	96	13
India	69	29	103	39	52	28	60	21
Bangladesh	72	29	46	54	85	19	90	14
Ethiopia	72	29	52	52	101	14	60	21
Hungary	72	29	56	51	62	24	104	12
Peru	72	29	78	45	68	23	68	19
The former Yugoslav Republic of Macedonia	72	29	98	40	41	33	90	14
Argentina	77	29	63	49	71	22	83	15
Portugal	78	28	76	46	62	24	83	15
Afghanistan	79	28	78	45	62	24	83	15
Italy	79	28	72	47	52	28	114	9
Senegal	79	28	35	57	101	14	96	13
Vietnam	79	28	52	52	71	22	108	10
Belarus	83	28	118	35	97	15	23	33
Kyrgyzstan	83	28	92	41	101	14	39	28
Albania	85	27	40	56	87	17	114	9
Mexico	85	27	83	44	93	16	55	22
Azerbaijan	87	27	92	41	101	14	46	25
United Republic of Tanzania	87	27	83	44	68	23	96	13
Latvia	89	26	106	38	52	28	96	13
Brazil	90	26	98	40	71	22	78	16
Burkina Faso	90	26	72	47	97	15	78	16

2 World Giving Index full table continued

Country								
	Ranking	Score (%)	Ranking	Score (%)	Ranking	Score (%)	Ranking	Score (%)
France	90	26	129	30	58	26	55	22
Japan	90	26	134	26	62	24	39	28
Slovakia	94	26	124	32	49	30	83	15
Zimbabwe	94	26	67	48	123	9	65	20
Angola	96	25	92	41	87	17	78	16
El Salvador	96	25	92	41	112	12	60	21
Republic of Moldova	96	25	113	36	75	21	76	17
Jordan	99	24	67	48	87	17	122	8
Congo	99	24	72	47	107	13	96	13
Kazakhstan	101	24	92	41	112	12	68	19
Niger	102	24	35	57	132	5	114	9
Benin	103	23	63	49	118	11	108	10
Bosnia and Herzegovina	103	23	126	31	41	33	129	6
Estonia	103	23	113	36	93	16	70	18
Ukraine	103	23	118	35	123	9	43	26
Nagorno-Karabakh Region	103	23	56	51	123	9	108	10
Cambodia	108	23	135	22	35	37	108	10
Romania	108	23	98	40	75	21	122	8
Madagascar	110	22	133	27	107	13	42	27
Rwanda	110	22	110	37	107	13	76	17
Czech Republic	112	22	126	31	75	21	90	14
Democratic Republic of the Congo	112	22	110	37	107	13	78	16
Morocco	112	22	40	56	132	5	132	5
Chad	115	22	103	39	112	12	90	14
Mauritania	115	22	113	36	93	16	96	13
Poland	115	22	118	35	75	21	114	9
Mali	118	21	78	45	112	12	125	7
Lithuania	119	21	106	38	112	12	96	13
Egypt	120	21	98	40	97	15	125	7
Greece	120	21	86	43	123	9	108	10
Tunisia	120	21	67	48	128	8	129	6
Georgia	123	20	103	39	134	4	70	18
Armenia	124	20	83	44	123	9	125	7
Serbia	124	20	118	35	75	21	134	4
Bulgaria	126	19	110	37	101	14	125	7
Russian Federation	126	19	122	34	131	6	70	18
China	128	18	113	36	107	13	129	6
Turkey	128	18	106	38	112	12	132	5
Croatia	130	18	131	29	101	14	108	10
Montenegro	130	18	131	29	97	15	114	9
Ecuador	132	17	124	32	118	11	114	9
Palestinian Territory	133	17	123	33	128	8	114	9
Venezuela	134	16	129	30	120	10	122	8
Yemen	135	14	113	36	134	4	135	3

Only includes countries surveyed in 2013.

World Giving Index scores are shown to the nearest whole number but the rankings are determined using two decimal points.