

ROAD ACCIDENT ANALYSIS

Road Surface
Multiple selections

Weather_Conditions
Snow/Fog

Total CY Casualties

1512

-70.7%

Total CY Accidents

1073

-73.1%

CY Fatal Casualties

0.0K

-70.3%

CY Fatal Casualties

177

-68.3%

CY Slight Casualties

1302

-71.0%

Casualties by Vehicle Type



Agricultural

3



Bike

126



Bus

35



Car

1187



Other

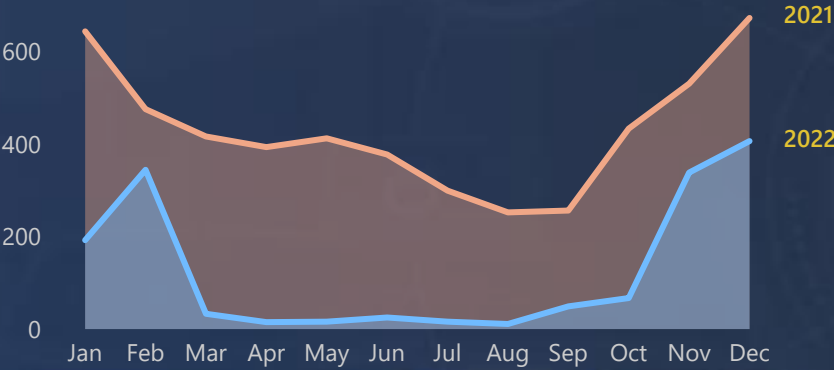
15



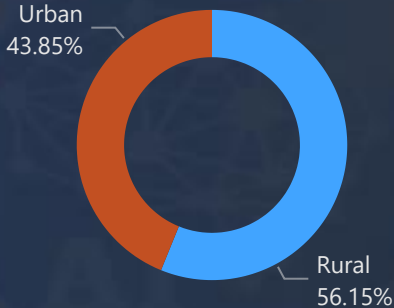
Van

146

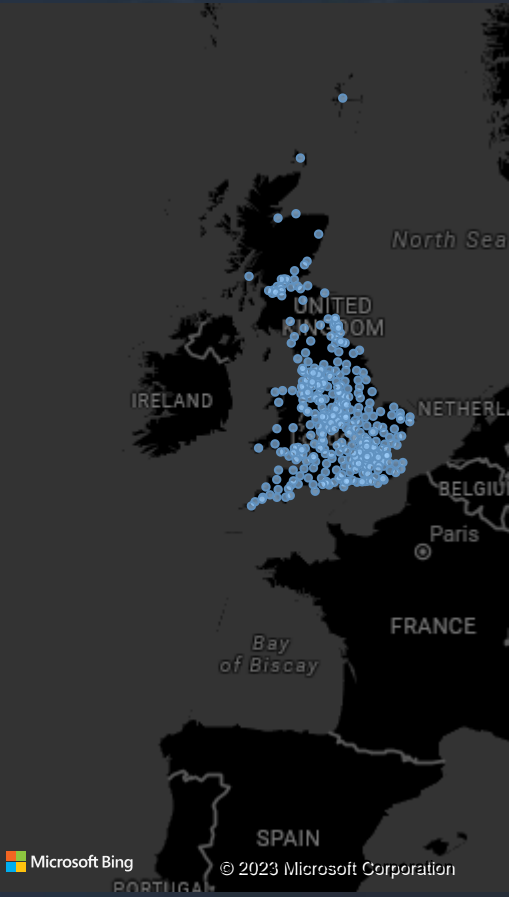
CY Casualties Vs PY Casualties Monthly Trend



Casualties by Urban/Rural



Casualties by Location



Casualties by Road_Type



Casualties by Light Condition

