

Covid-19 in Canada and 15 other developed Countries

By: Ali Boukrich

The purpose of this page is to provide a more in-depth analysis of the situation and position of canada between 15 other developed countries. we choose these countries based on their GDP per person

*The maps, charts and graphs below provide analysis for Covid-19 in Canada and 15 other developed Countries.

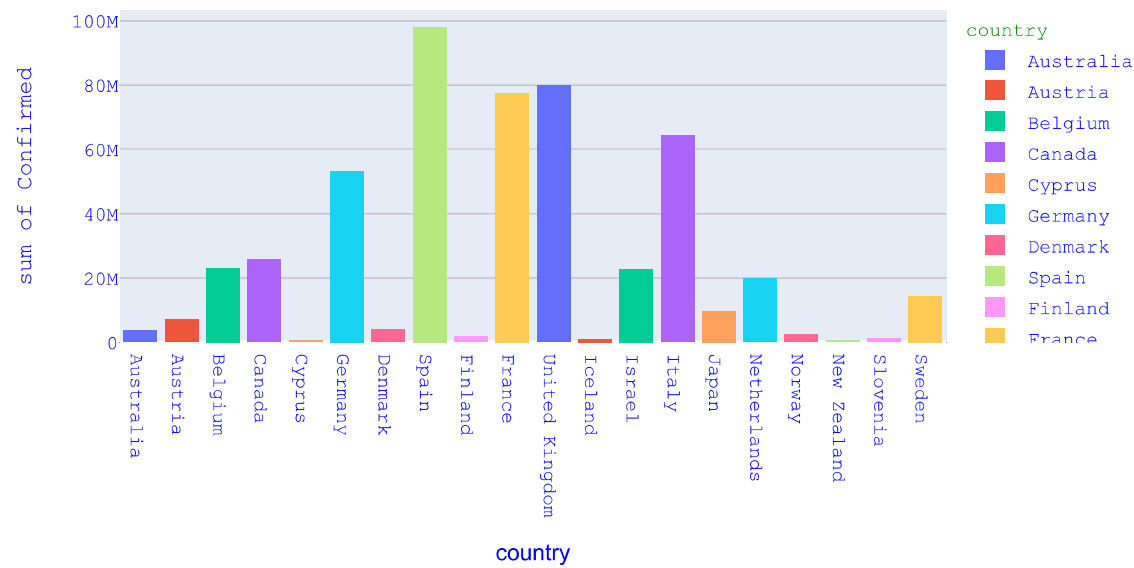
Table of dataframe used in this page:

		iso_co	contine	count	date	Confirm
		filter data...				
✖	<input type="checkbox"/>	AUS	Oceania	Australia	2019-12-31	
✖	<input type="checkbox"/>	AUS	Oceania	Australia	2020-01-01	
✖	<input type="checkbox"/>	AUS	Oceania	Australia	2020-01-02	
✖	<input type="checkbox"/>	AUS	Oceania	Australia	2020-01-03	
✖	<input type="checkbox"/>	AUS	Oceania	Australia	2020-01-04	
✖	<input type="checkbox"/>	AUS	Oceania	Australia	2020-01-05	
✖	<input type="checkbox"/>	AUS	Oceania	Australia	2020-01-06	
✖	<input type="checkbox"/>	AUS	Oceania	Australia	2020-01-07	
✖	<input type="checkbox"/>	AUS	Oceania	Australia	2020-01-08	
✖	<input type="checkbox"/>	AUS	Oceania	Australia	2020-01-09	

<< < 1 / 617 > >>

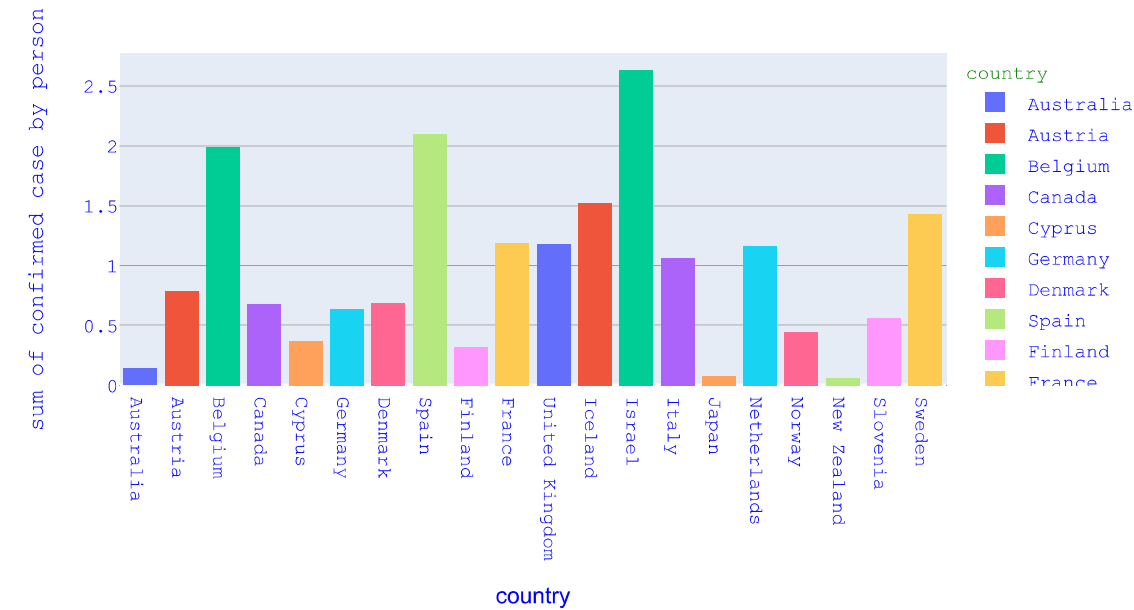
Histogram Graph of Confirmed Cases

Country comparison for COVID-19




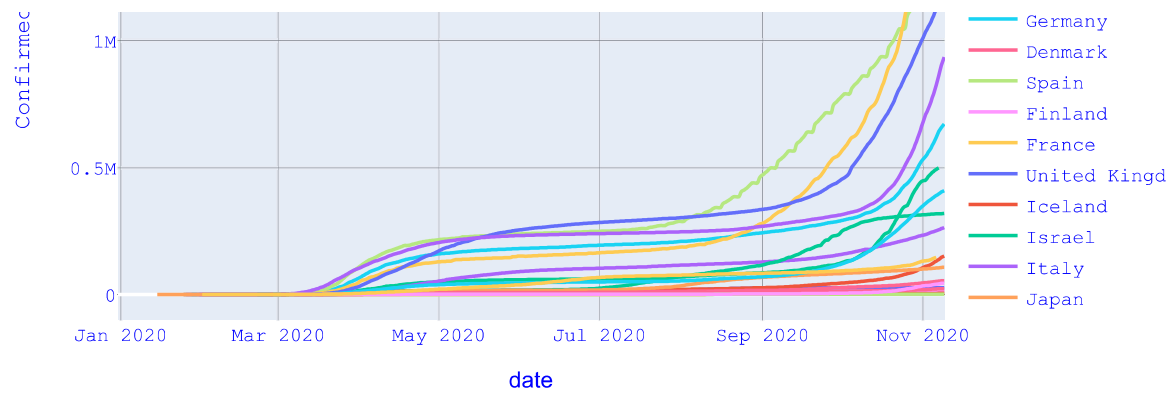
Histogram Graph of Confirmed Cases by Person

Country comparison for COVID-19



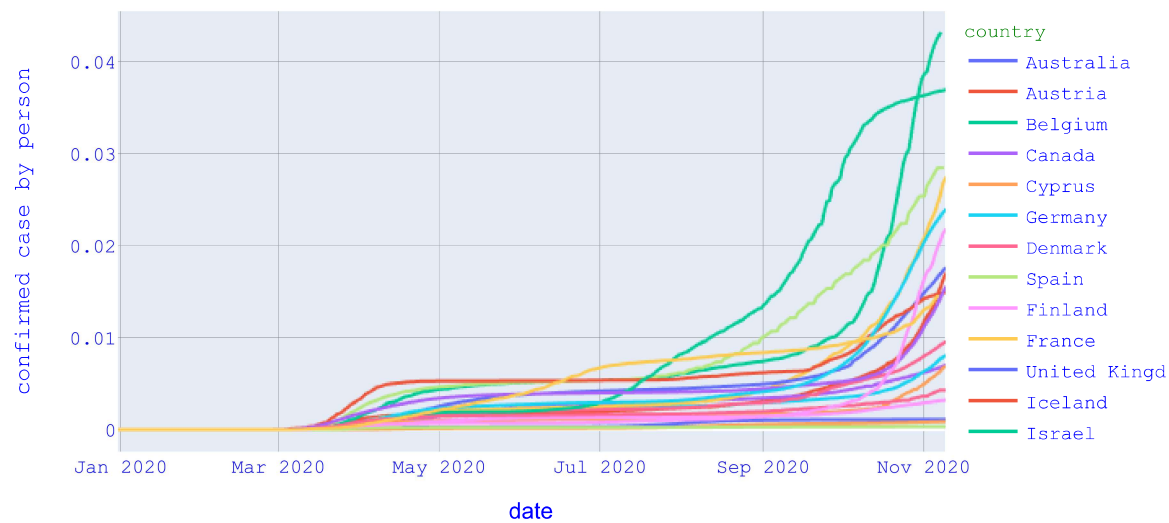
Line of Confirmed cases for each country





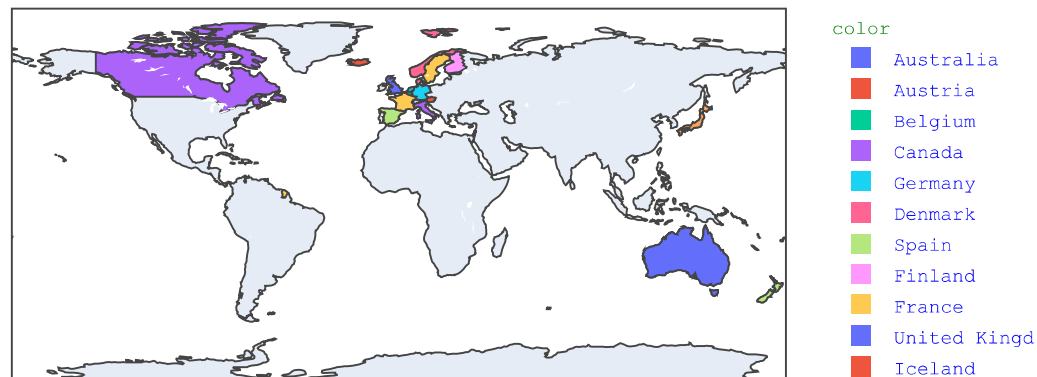
Line of Confirmed cases By Person for each country

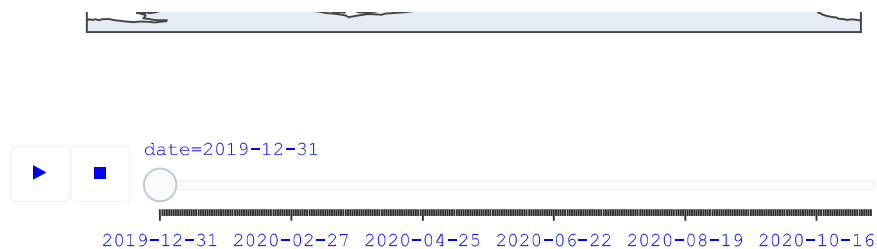
Country comparison for COVID-19



Map of Confirmed cases for each country

Evolution of confirmed cases In Each Country





Please let me know if I missed anything and welcome for any comments and advice. All data are collected from worldometers info and you can visit it at <https://covid.ourworldindata.org/data/owid-covid-data.csv>