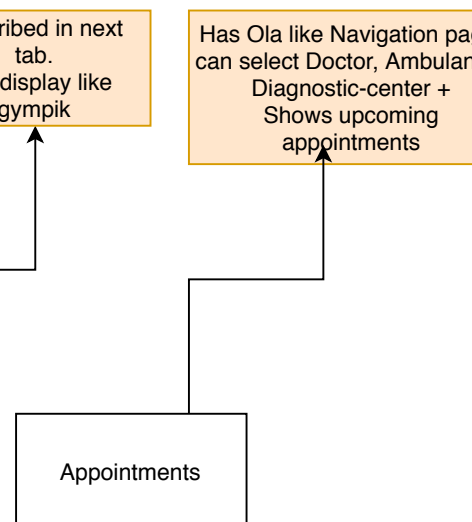
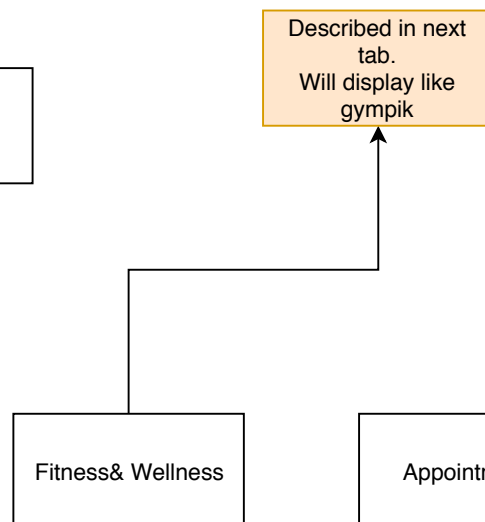
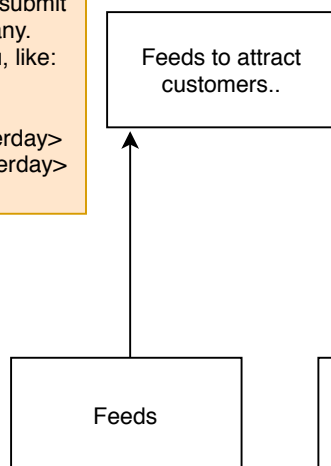
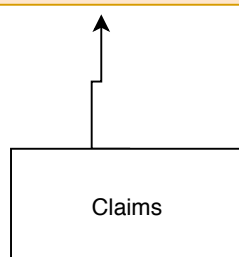
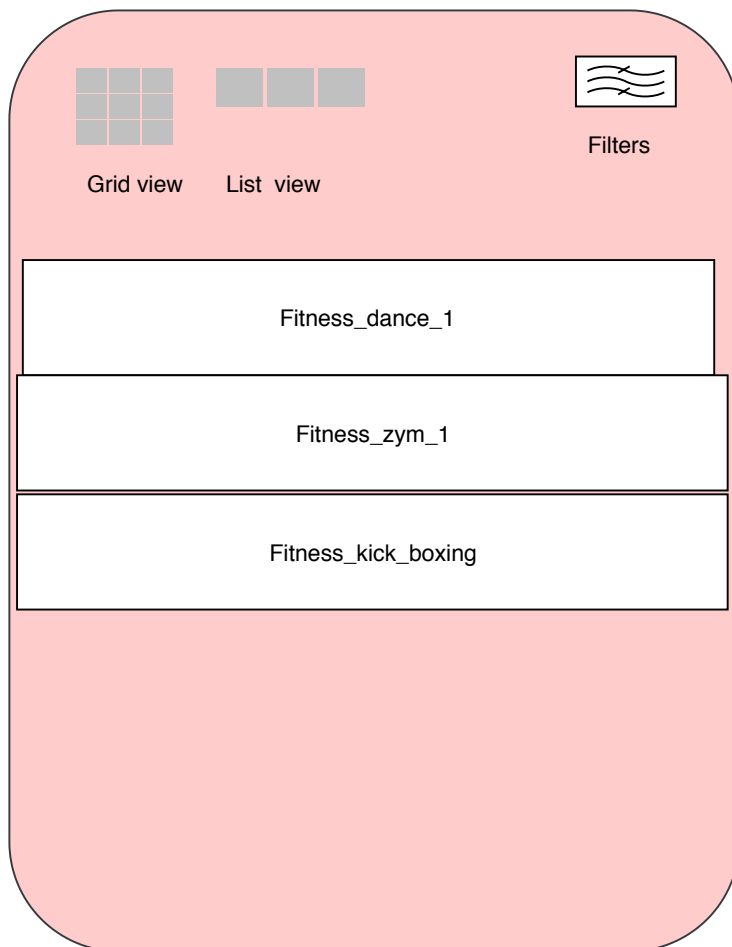


- 1.Should have nice Graphical display of your data.
2. Medical-claim Processing should submit users medical claim to the company.
3. Shows what all is covered for you, like:  
Accident, <sum-assured>  
Pregnancy<Sum assured>  
Pre-Hospitalization<Duration, Cost/perday>  
Post-Hospitalization<Duration, Cost/perday>



ge,  
nce,

Fitness & Wellness  
Tab



Credit is converted into points  
( 1 INR= 10 points.)

Based on the credit available in users account .  
Users can chose different fitness sessions.  
like

1. Cross-fitness : 1500 credits/session
2. Kick boxing : 1000 credits/session
3. gym : 750 credits/session

Normally when one subscribes to gym he pays  
annual/quarterly. And people don't go to gym and  
lose their money.

Now using our app

1. You pay only per session you go to gym  
hence don't lose the money.
2. You can go to multiple fitness center
3. You can purse multiple fitness/sports in one  
subscription.



New Medical Claim

Claim Status, History, Report

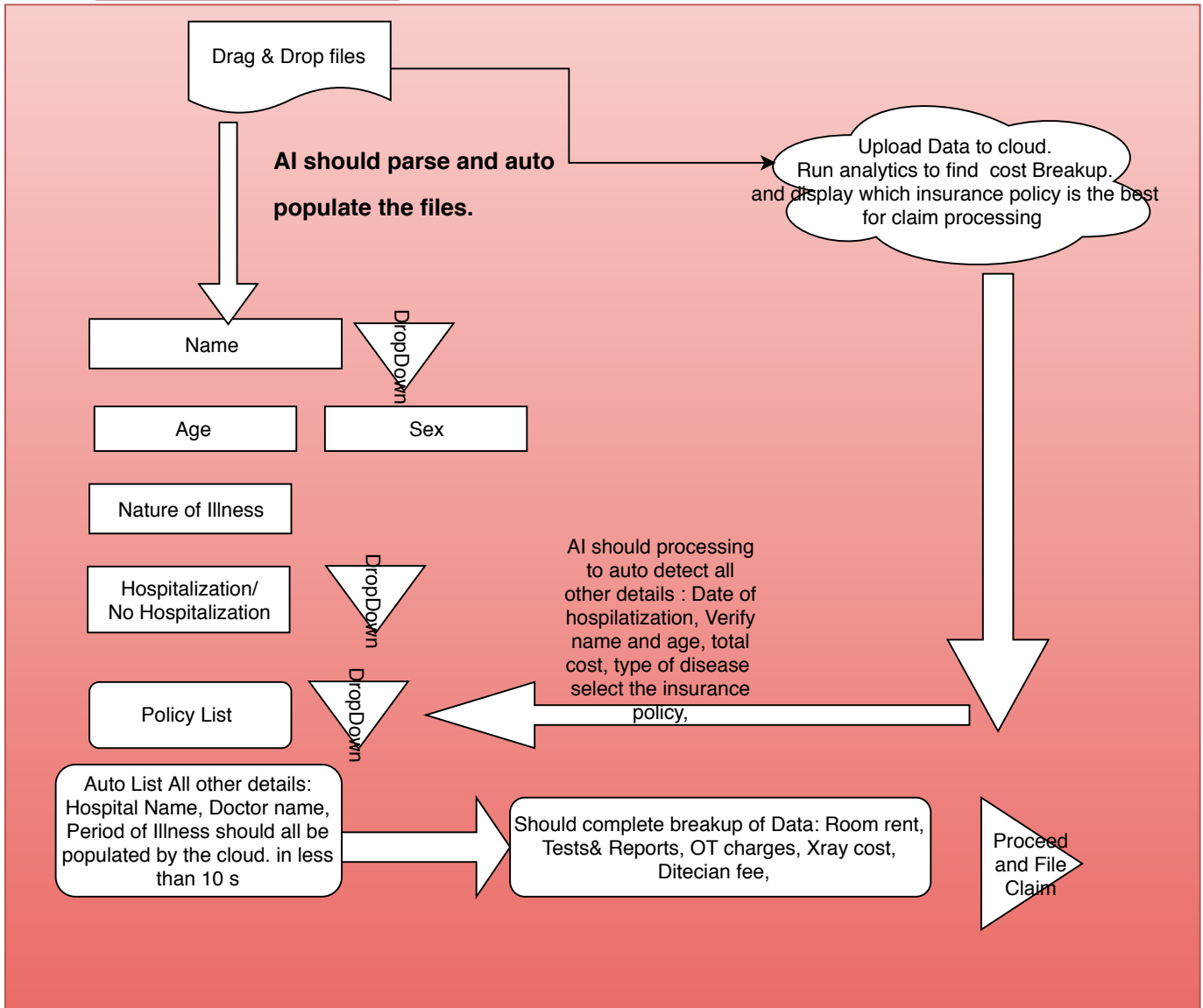
Insurance & Profile Details

## Heading

No Hamberger menu.:

tabs on the top.

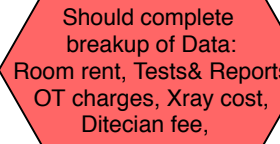
New Medical Claim



**idea: 1st option is to drop all the medical record files, AI & cloud should start processing and fill all the records automatically, and populates the bellow fields.**

1. Fields can be modified by the users.
2. Proceed & File claim should take you to another page with all the details and shows the medical cost break-up.





Should complete  
breakup of Data:  
Room rent, Tests& Reports  
OT charges, Xray cost,  
Ditecian fee,



Claim-Status-History, Report

## Pending Claim

1

2

3

Claim Filed

Claim Verification

Processing & Payment

## Claim History

Claim 1

Claim 2

## Medical Expense Reports:

Insurance Utilization: in %.

Co-Pay and  
Out of Pocket Expenses  
In INR,  
% of total medical cost.

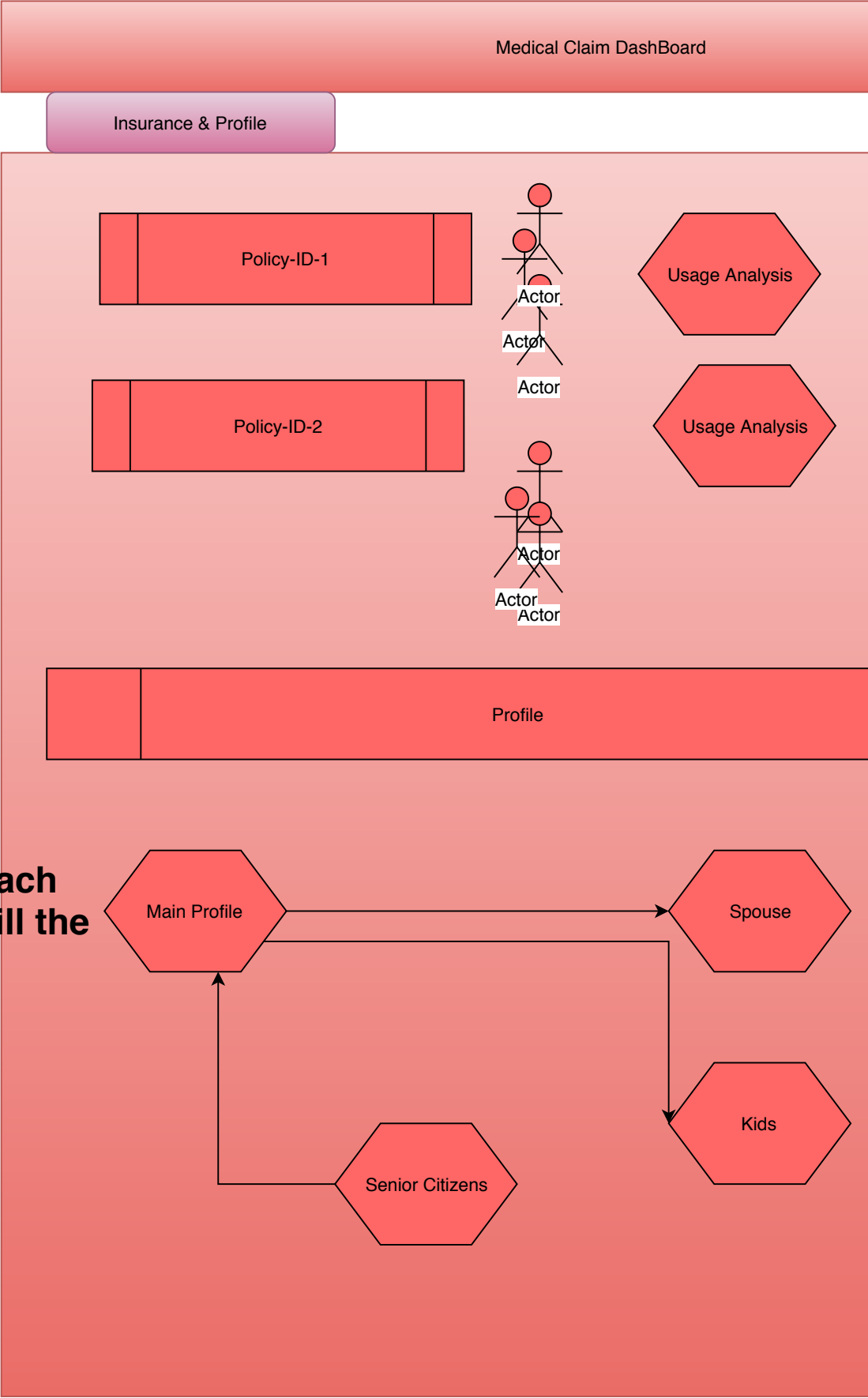
Medical Expenses  
per family member

Medical cost breakup: Procedure wise:  
1. Doctor Consultation fee.  
2. Medical Tests  
3. Medicines  
4. Medical/Precaution equipments.  
5. Hospitalization/ Non-Hospitalization.  
6. month wise/Quarter wise.  
7. Disease Wise.  
8. Hospital wise


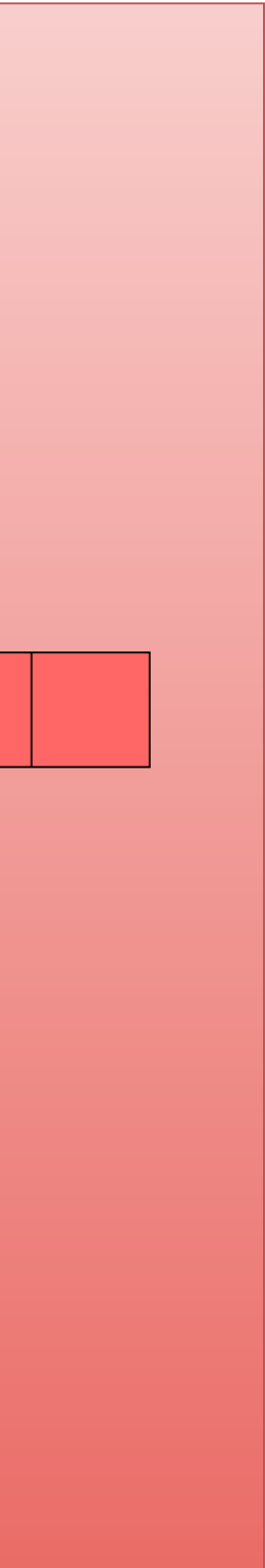
Display Records  
family member wise

Store MRN number  
for each hospital

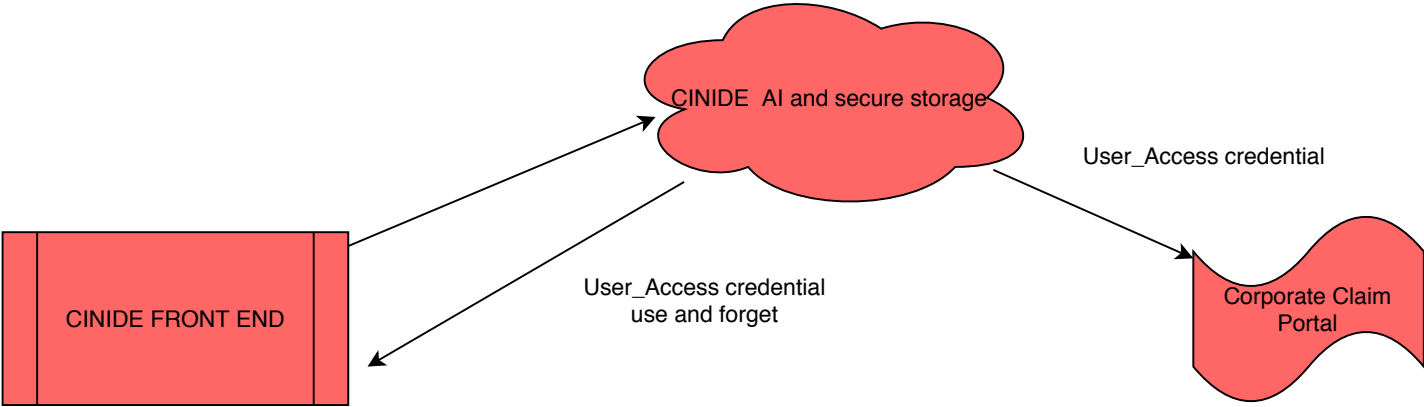




Click on each icon and fill the updates



Architecture 1



Architecture 2

