

Total Profit

Rp98.54B

Total Revenue

Rp346.96B

Avg Gross Profit

25.62%

Branch Rating

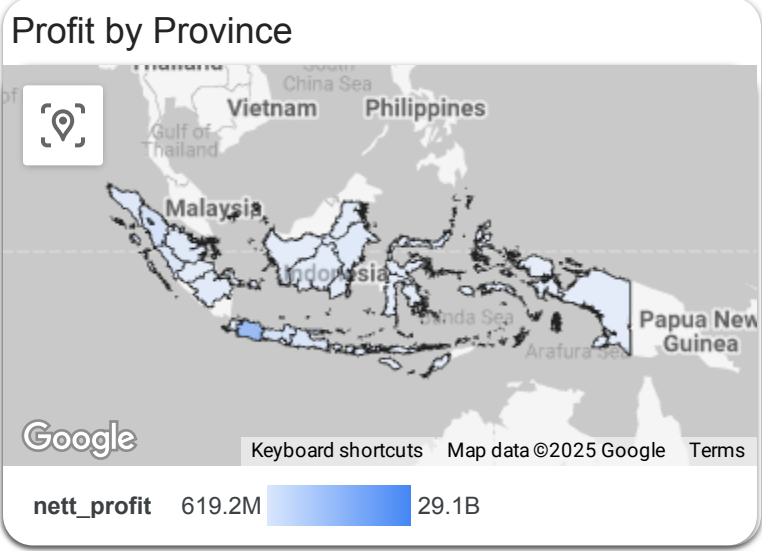
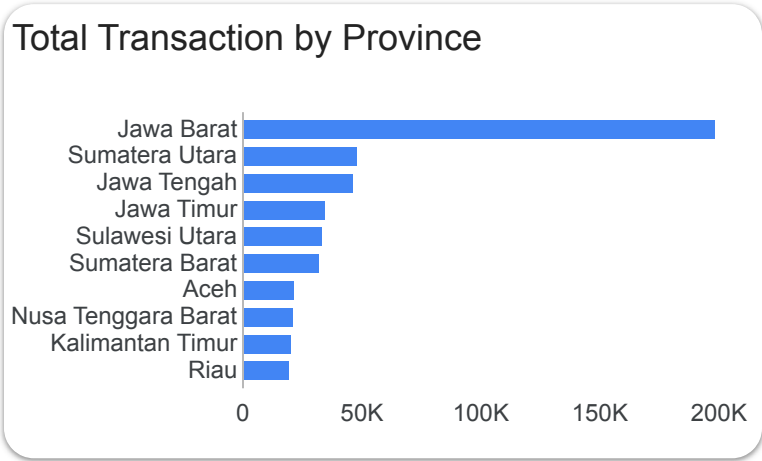
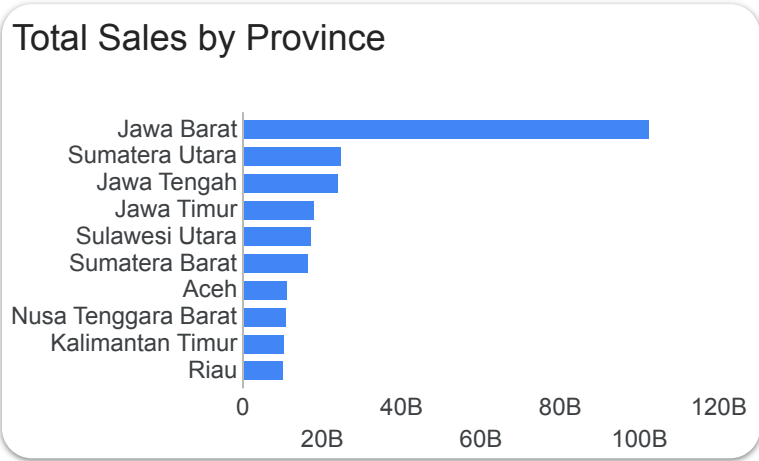
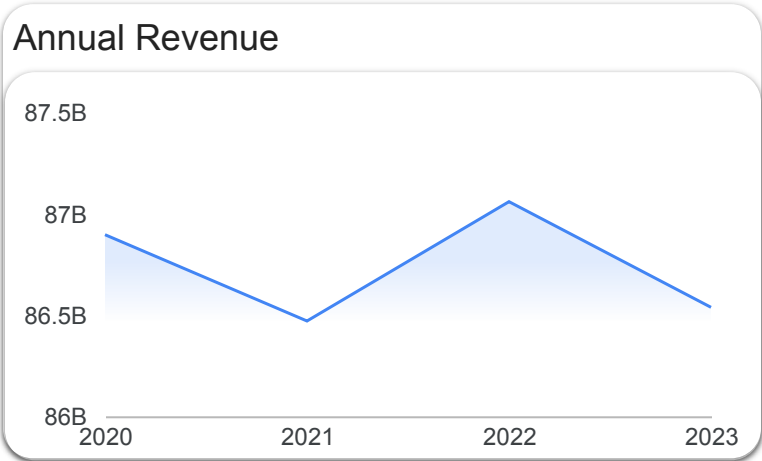
4.4

Trans Rating

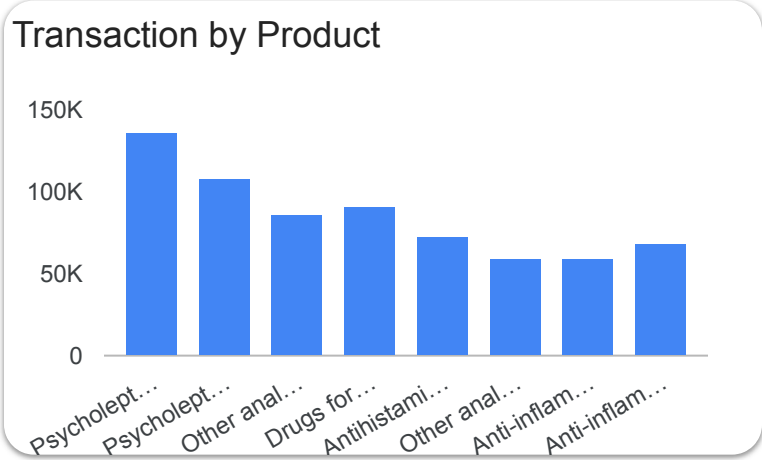
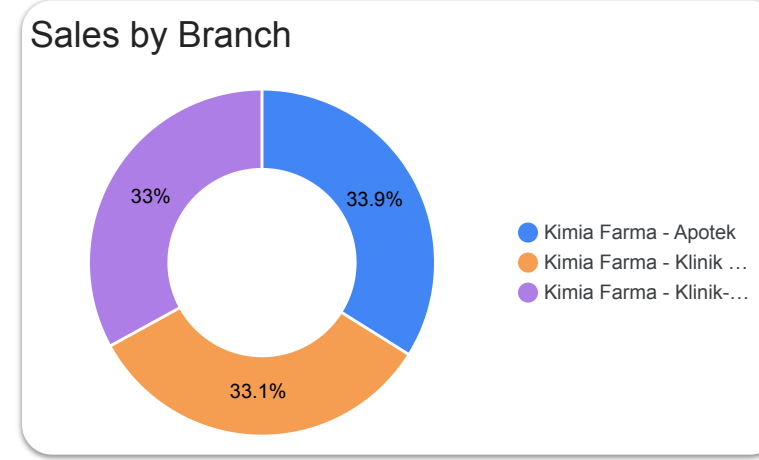
4.0

transaction_id

672.5K



	branch_name	provinsi	kota	rating_cabang	nett_sales	nett_profit
1.	Kimia Farma - Kli...	Jawa Barat	Subang	4.37	Rp5,012,034,472	Rp1,423,536,388
2.	Kimia Farma - Ap...	Jawa Barat	Subang	4.62	Rp4,799,070,806	Rp1,361,943,806
3.	Kimia Farma - Kli...	Jawa Barat	Garut	4.4	Rp4,498,907,531	Rp1,278,254,580
4.	Kimia Farma - Kli...	Jawa Barat	Sukabumi	4.5	Rp4,004,088,918	Rp1,137,257,351
5.	Kimia Farma - Ap...	Jawa Barat	Garut	4.37	Rp3,945,588,448	Rp1,120,181,194
6.	Kimia Farma - Kli...	Jawa Tengah	Semarang	4.34	Rp3,839,660,701	Rp1,090,258,792
7.	Kimia Farma - Ap...	Jawa Barat	Ciamis	4.37	Rp3,691,197,140	Rp1,049,014,974



	Bra...	provi...	kota	Branc...	Trans R...
1..	Kimia...	Sumat...	Pema...	4.83	3.99
2..	Kimia...	Jambi	Jambi	4.77	4
3..	Kimia...	Kepul...	Batam	4.73	4
4..	Kimia...	Papua...	Sorong	4.73	3.99
5..	Kimia...	Jawa ...	Cika...	4.72	4.02