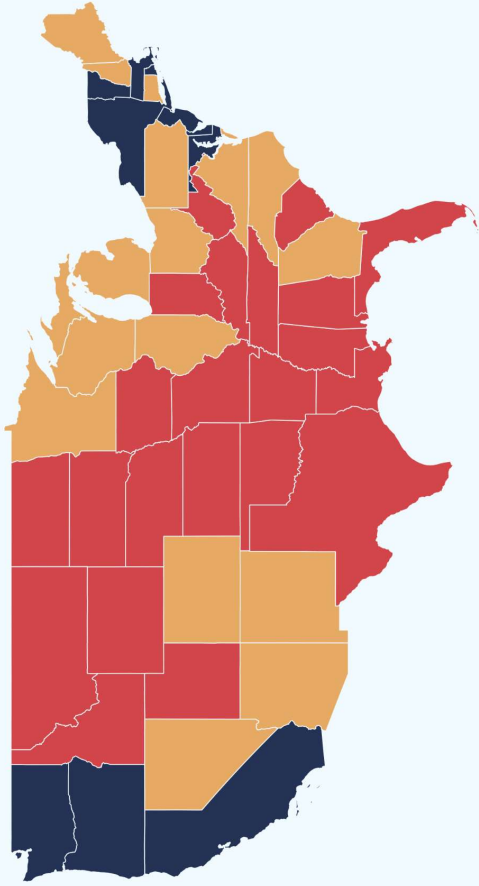


Election Project

CSC-235-01.24/SP

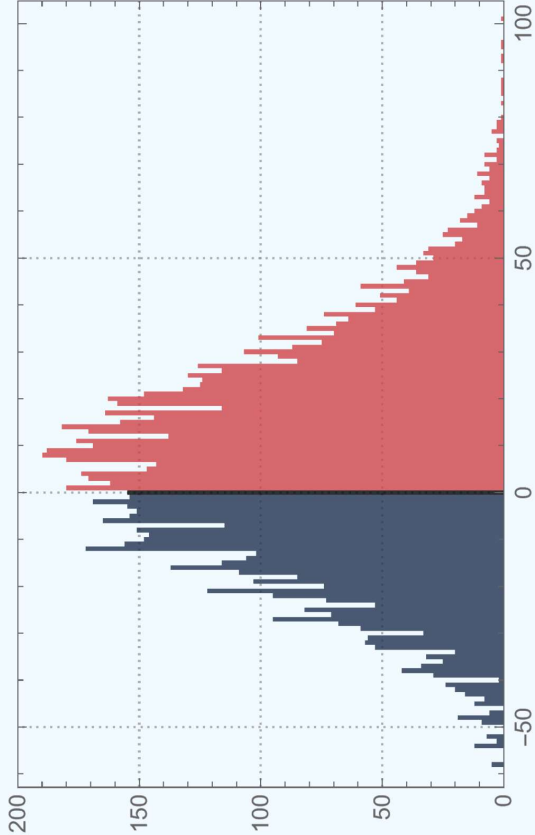


Arman Luthra, Abdul Basit Tonmoy, Arvid Ullah

Baseline

Red wins!

Blue: 39.1%
Tie: 1.55%
Red: 59.35%



EV: 260.183

EV: 277.817

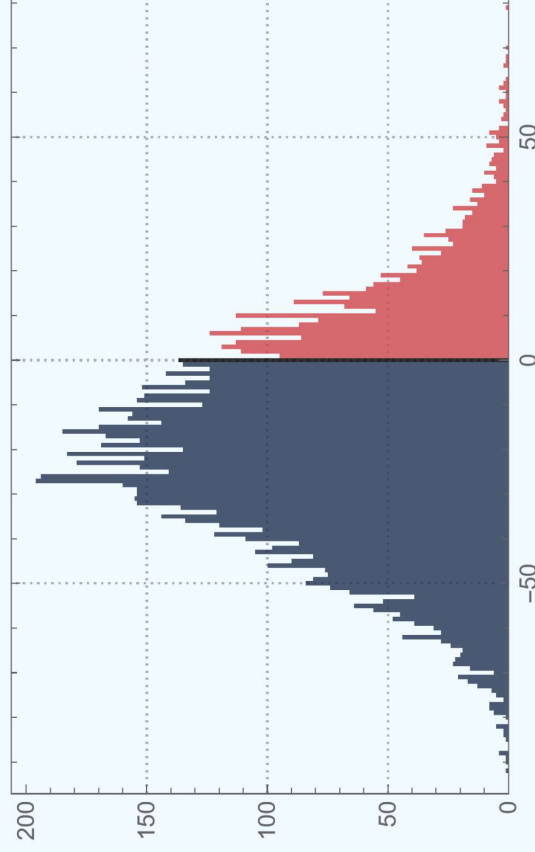
We simulated election outcomes by adjusting the polling margins using a Margin of Error parameter, and then used logistic regression to decide the allocation of electoral votes

Blue wins!

EV: 286.866

Red: 22.01%

EV: 251.135

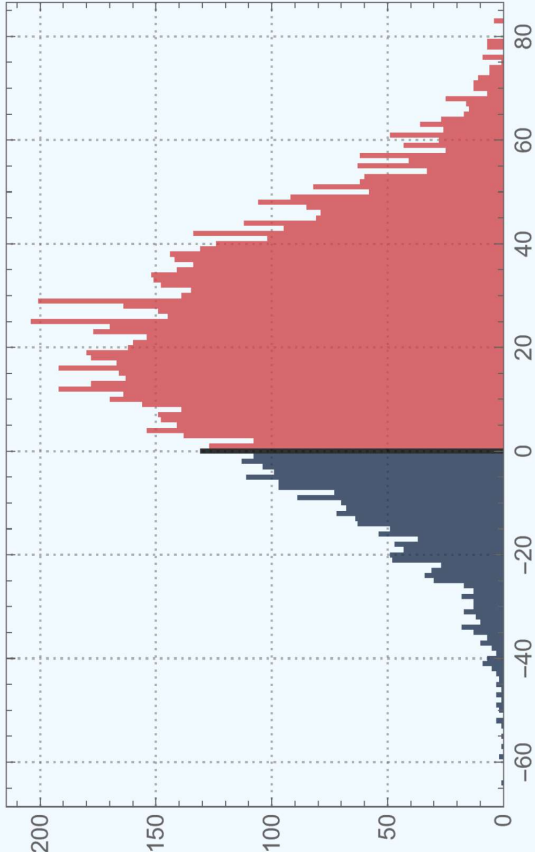


<https://outlook.office.com/mail/inbox/id/AAQKqADE1MWwM4ZmIvLTvNTtINDdhNC1hZDQzLThhNjYyOjllMmM2MgAQABK6FnhDvd9BrVpzlsJU%2Bmk%3D/sxs/AAMkADE1MWwM4ZmIvLTvNTtINDdhNC1...>

Biden slips on a banana peel and dies on camera

Blue: 18.94%
Tie: 1.31%
Red: 79.75%

Red wins!



EV: 249.775
EV: 288.225

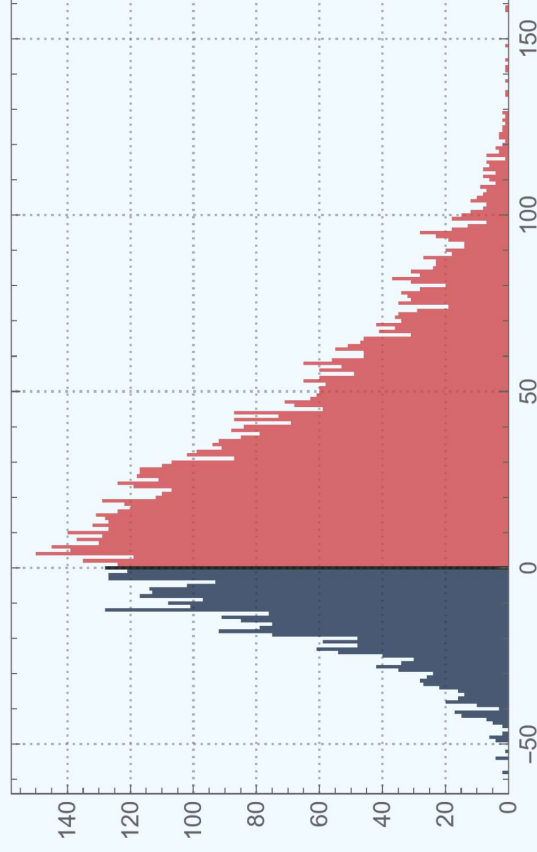
This would take away from much of the Democrat's share of votes,
and would swing some of the states red.

Red wins!

EV: 247.089

Red: 72.29%

EV: 290.911



<https://outlook.office.com/mail/inbox/id/AAQKqADE1MWwM4ZmIvLTvNTtINDdhNC1hZDQzLThhNjYyOjllMmM2MgAQABK6FnhDvd9BrVpzIsJU%2Bmk%3D/sxs/AAMkADE1MWwM4ZmIvLTvNTtINDdhNC1...>