








































Legend

Map Feature	Description	Symbology:	Points	Lines	Polygone	Shortened
<i>Aerialway</i>	different forms of transportation for people or goods by using aerial wires					Ai
<i>Aeroway</i>	related to aerodromes, airfields other ground facilities that support the operation of airplanes and helicopters					Ao
<i>Amenity</i>	facilities used by visitors and residents. For example: toilets, telephones, banks, pharmacies, cafes, parking and schools					Ae
<i>Barrier</i>	barriers and obstacles that are usually involved by traveling					Ba
<i>Boundary</i>	administrative and other boundaries					Bo
<i>Building</i>	individual buildings or groups of connected buildings					Bu
<i>Craft</i>	place that produces or processes customized goods					Ca
<i>Emergency</i>	location of emergency facilities and equipment					Em
<i>Geological</i>	geological makeup of an area					Ge
<i>Highway</i>	roads and footpaths					Hg
<i>Historic</i>	various historic places. For example: archeological sites, wrecks, ruins, castles and ancient buildings					Ht
<i>Landuse</i>	the purpose for which an area of land is being used					La
<i>Leisure</i>	leisure and sports facilities					Le

Man made	manmade (artificial) structures that are added to the landscape				Mm
Military	facilities and on land used by the military				Mi
Natural	natural and physical land features				Na
Office	place of business where administrative or professional work is carried out				Of
Place	give details about settlements				Pl
Power	electrical power generation and distributions systems				Po
Public transport	features related to public transport. For example: railway stations, bus stops and services				Pt
Railway	all kinds of railways ranging from heavily used mainline railways to an abandoned rail line				Ra
Route	describe routes of all different kinds				Ro
Shop	place of business that has stocked goods for sale				Sh
Sport	information about which sports are placed on a facility such as a pitch or stadium				Sp
Tourism	places and things of specific interest to tourists				To
Waterway	type of water body and is only used together with natural=water				Wa