

The Vision of Phototheology: Restoring God's Visual Teaching Method

Phototheology exists because the Bible is not merely a collection of words—it is a living tapestry of images, symbols, and narratives woven by the hand of God Himself. Throughout Scripture, the Almighty has consistently taught through visual metaphors and tangible object lessons that capture both mind and heart.

Consider the divine pattern: Adam clothed in sacrificial skins pointing to redemption, Noah's rainbow covenant arching across the sky, Abraham's star-filled promise stretching to infinity, Moses constructing an earthly sanctuary mirroring heavenly realities. Jesus Christ, the Master Teacher, never delivered sterile lectures but instead painted truth through parables, transformed everyday objects into eternal lessons, and used vivid metaphors that burned themselves into memory. The Apostle John's Revelation reads like a divine cinematic masterpiece—beasts rising from seas, trumpets shattering silence, scrolls unsealing mysteries, angels proclaiming judgment.

Phototheology restores this biblical method to modern believers. It transforms Scripture from random scattered notes into an organized palace of meaning, where every story, verse, and prophecy occupies its proper chamber. Instead of information alone, Phototheology produces formation—training believers to think reflexively in biblical patterns, instinctively mapping verses into cycles, and instantly recognizing Christ's fingerprints across all Scripture. This is not merely a study technique; it is a comprehensive system for saturating your mind with God's Word until thinking biblically becomes as natural as breathing.

The Palace Metaphor: Eight Ascending Floors of Biblical Mastery



1st Floor: Furnishing

Build your foundation by stocking the mind with biblical stories, images, translations, and precious gems—the raw materials of Scripture memory.



2nd Floor: Investigation

Become a biblical detective, training your eye to observe details, ask penetrating questions, and cross-examine Scripture with Scripture.



3rd Floor: Freestyle

Learn to think Scripture spontaneously throughout daily life, making connections in nature, history, and personal experience on the fly.



4th Floor: Next Level

Construct Christ-centered theology across five dimensions, organizing every passage by genre, theme, pattern, and parallel.



5th Floor: Vision

Open the prophetic telescope to see sanctuary patterns and timeline prophecies converging in God's master plan.



6th Floor: Three Heavens

Situate every text within the grand cycles of redemptive history and the three cosmic Day-of-the-LORD judgments.



7th Floor: Spiritual Fire

Engage Scripture emotionally and devotionally through meditation, conviction, and rapid-fire application that transforms the heart.



8th Floor: Mastery

Achieve reflexive thinking where the palace disappears because Phototheology has become your natural mode of thought.

Just as Solomon's temple ascended through courts of increasing holiness, the Phototheology Palace trains believers to climb from basic memory toward complete mastery. Each floor builds upon the previous, creating an integrated system where Scripture memory, theological depth, prophetic insight, and spiritual transformation unite into one seamless method of encountering God's Word.

The Role of Sanctified Imagination and Participatory Memory

Biblical Memory as Participation

In Scripture, remembering was never mere mental recall—it was active participation in divine realities. When God commanded Israel to "remember the Sabbath," He wasn't requesting abstract historical awareness but calling them to enter rhythmic rest. The Passover celebration required eating unleavened bread "as if you yourselves had been brought out" of Egypt, collapsing past and present into living experience.

Phototheology makes this ancient principle practical for modern believers. Instead of rote memorization producing sterile lists, we train imagination to store narratives as vivid mental cinema. Abstract doctrines transform into concrete images. Dry recall becomes immersive encounter.

Imagination Sanctified by the Spirit

Far from being mere fantasy, sanctified imagination is empathy under the Spirit's guidance. When you mentally stand beside Peter during his denial of Christ, hearing the rooster's crow pierce the night air, feeling shame burn in your chest—you remember the story with your whole being, not just your intellect.

This is the Imagination Room at work: stepping inside the text to feel its weight, taste its tears, and experience its triumph. Such imagination doesn't distort Scripture; it fulfills its purpose by letting biblical truth penetrate layers of human experience that cold facts alone cannot reach.


First Floor: The Furnishing Floor—Building Your Biblical Foundation

The Furnishing Floor serves as the essential starting point for every Phototheology practitioner. Like a master craftsman carefully preparing a workshop or an architect thoughtfully furnishing a home, this foundational stage focuses on gathering and systematically arranging the raw materials of Scripture. Without this critical floor, the entire palace remains hollow and unstable; without it, later theological discoveries lack substance to build upon.



Story Room

Transform biblical narratives into vivid mental movies using visual anchors: Joseph's coat → pit → caravan → prison → palace sequence



Imagination Room

Step inside Scripture to experience stories with all five senses—stand at the Red Sea, hear the crowd at Calvary, feel Pentecost's fire



24FPS Room

Create one memorable symbolic image per biblical chapter, turning Scripture into a mental film strip you can rapidly scan



Bible Rendered Room

Map the entire Bible with just 51 master images representing 24-chapter blocks—compress Scripture into scannable panoramas



Translation Room

Convert abstract words into concrete images: "Thy word is a lamp" becomes a glowing scroll lighting a dark forest path



Gems Room

Collect and preserve striking insights that shine with clarity—David's five stones for Goliath's four brothers, the significance of 12 baskets

The purpose of this floor transcends simple information gathering—it aims to fill your mental palace with as much Scripture as possible in immediately memorable forms. These aren't yet deeply analyzed theological propositions; they're stored like a reference library or stocked like a master craftsman's toolbox. Later floors will draw upon this stored content to forge connections, construct theology, and progressively discover Christ throughout all Scripture. Each room on this floor serves a unique but complementary purpose in building the comprehensive foundation required for advanced biblical study.

Second Floor: The Investigation Floor— Becoming a Biblical Detective

The Investigation Floor transforms passive Bible readers into active detectives of the Word. If the First Floor furnished your palace with raw materials, this floor equips you with investigative skills that turn casual observation into forensic analysis. Here you don't merely collect information—you scrutinize it with the intensity of a seasoned detective reconstructing a complex case from seemingly disconnected clues.

Picture a detective's workspace: walls covered with evidence photographs, detailed notes on suspects, timelines meticulously mapped out, every element potentially meaningful. The Investigation Floor trains you to approach Scripture with identical seriousness. Nothing is filler text or throwaway detail. Every phrase, name, repetition, and narrative pattern becomes a potential clue pointing toward deeper truth.

1

Observation Room

Log details without rushing to interpretation—the father "ran" (culturally undignified), "had compassion" (before the son's speech), "fell on his neck" (physical embrace preceding confession). Each detail is a fingerprint bagged for later analysis.

2

Definition-Commentary Room

Run forensic tests on words and contexts—Greek/Hebrew definitions reveal nuance (agapao vs. phileo in John 21), historical commentary sharpens understanding (Laodicea's eye-salve industry amplifying Revelation 3:18's rebuke).

3

Symbols & Types Room

Build behavioral profiles of God's recurring imagery—lamb = Christ, rock = Christ, water = Spirit/Word. Learn to spot God's symbolic fingerprints across Scripture like recognizing a criminal's signature pattern.

4

Questions Room

Interrogate passages relentlessly with 75 questions per text across three categories: intratextual (within), intertextual (across Scripture), and Phototheological (within the PT framework). Cross-examine until truth emerges.

5

Q&A Internship Room

Let Scripture cross-examine itself—verses answering verses, witnesses corroborating testimony. Why did the father run? Psalm 103:13 provides the answer. Cross-check alibis until alignment confirms truth.

By mastering this floor, you graduate from passive reading to active case-building. You don't merely skim verses; you construct comprehensive files where every observation contributes to understanding. Scripture transforms into a living investigation, with Christ emerging as the central figure in every case you solve. The Investigation Floor ensures that your biblical study possesses both depth and precision, preventing superficial interpretations while revealing the intricate details God embedded throughout His Word.

Third Floor: The Freestyle Floor— Spontaneous Biblical Thinking

If the Second Floor made you a methodical detective, the Third Floor transforms you into a creative artist capable of spontaneous biblical improvisation. Here you learn to "riff" on Scripture like a skilled musician freestyling over a beat—content flowing naturally in the moment, drawn from deep memory wells and connected through Spirit-led creativity. The Freestyle Floor trains you to engage Scripture not just at your desk but throughout every moment of daily life.



Nature Freestyle Room

Every element of creation becomes a sermon illustration when your eyes are trained. A tree by water recalls Psalm 1's righteous soul. Storm clouds breaking open illustrate Matthew 24's end-time signs. Daily sunrise embodies Malachi 4:2's Sun of Righteousness rising with healing.

Personal Freestyle Room

Your own life experiences become object lessons—traffic jams mirror Israel at the Red Sea learning patience, misplaced keys echo Luke 15's lost sheep and coin, receiving forgiveness reflects Joseph forgiving his brothers. Live the verses authentically.

Bible Freestyle Room

Develop verse genetics—tracing family relationships between passages. John 3:16 and Romans 5:8 are siblings revealing God's love. Genesis 22 and John 19 are cousins linked by typology. Build spontaneous genealogies of thought.

History/Social Freestyle Room

Let Scripture interpret the world around you—the printing press as divine providence for truth, social media echoing Babel's one voice, wars illustrating humanity's repeated failure without God. Current events become teaching points.

Listening Room

Train to hear Scripture in conversations—someone mentions healing, you connect James 5:16; a friend discusses anxiety, you recall Philipians 4:6. Become agile and responsive, using dialogue as springboards for Scripture.

The Freestyle Floor ensures that Bible study isn't confined to scheduled sessions or formal settings. Instead, it becomes a continuous flow of biblical thinking woven throughout your entire day. The more you practice these freestyle rooms, the more natural spontaneous connections become—like a seasoned jazz musician who hears a melody and instinctively knows exactly how to respond with creative improvisation that honors the original composition while adding fresh expression.

Fourth Floor: The Next Level—Christ-Centered Depth and Structure

The Fourth Floor represents the transition from gathering materials and practicing improvisation to constructing sophisticated theology with architectural precision. Every verse now reveals itself in deliberate relation to Christ, carefully organized across multiple dimensions, genres, themes, and parallel patterns. This floor is where biblical study graduates from scattered insights to coherent theological architecture.




Concentration Room

Every text must reveal Christ—no exceptions. Exodus presents Christ as Deliverer and Passover Lamb, Psalms as Singer and Song, Daniel as Son of Man and Kingdom Stone. This lens prevents Bible study from collapsing into disconnected moral lessons.




Dimensions Room

Stretch every passage across five dimensions: literal meaning, Christ-focus, personal application, church application, and heavenly fulfillment. Like examining a diamond under different lights, each cut reveals unique brilliance from the same stone.



Connect 6 Room

Classify texts by genre—prophecy uses symbols and codes, poetry employs metaphor and rhythm, history tells events with theological undertones, gospels focus on Christ's life, epistles present logical doctrine, parables hide depth in simplicity.



Theme Room

Organize Scripture along great structural walls: Sanctuary Wall, Life of Christ Wall, Great Controversy Wall, Time Prophecy Wall, Gospel Floor as foundation, Heaven Ceiling as ultimate hope. Every beam must support the palace structure.



Time Zone Room

Locate passages across three tenses (past, present, future) and two levels (Heaven, Earth) for six total time zones. Track biblical "flights" as landed, in-flight, or scheduled to arrive—preventing confusion between eras.



Patterns Room

Recognize God's fingerprints repeating with variation—40 days (Noah's rain, Moses on Sinai, Jesus in wilderness), 3 days (Joseph in prison, Jonah in fish, Christ in tomb). Train your ear for these divine motifs.

The Fourth Floor also includes the Parallels Room (showing mirrored actions across time like Babel/Pentecost), the Fruit Room (testing whether interpretations produce Christlike character), Christ in Every Chapter (ensuring every chapter traces its line to Christ), and Room 66 (tracing one theme through all sixty-six books). By mastering this floor, you transform from spontaneous improvisation into deliberate construction—building theology with walls, beams, and balance where every element points upward to Christ as the cornerstone and capstone of all Scripture.

Fifth Floor: The Vision Floor—Prophecy and Sanctuary Unveiled

The Fifth Floor functions as the prophetic telescope of Phototheology. While earlier floors taught memory techniques, observation skills, freestyle connections, and Christ-centered construction, this floor dramatically lifts your gaze to perceive the vast panoramic sweep of prophecy and sanctuary truth spanning from Eden to the New Jerusalem. If the Fourth Floor resembled constructing walls and beams for individual buildings, the Fifth Floor is like stepping back to see the entire theological skyline rising majestically toward heaven.

Blue Room: The Sanctuary Blueprint

God commanded Moses to "make all things according to the pattern" shown on the mountain. The sanctuary isn't mere furniture arrangement—it's the architectural blueprint of salvation history itself. Every element maps to Christ: Altar of Burnt Offering represents the cross, Laver symbolizes baptism and cleansing, Lampstand embodies the Spirit's light, Table of Showbread points to God's Word, Altar of Incense illustrates intercession, and the Ark of the Covenant reveals law, mercy, and God's throne united.

In the Blue Room, you learn to trace every doctrine back to sanctuary furniture and services, discovering that nothing in Scripture exists randomly—everything fits the divine pattern perfectly.

Prophecy Room: The Telescope Lens

Here you align the stars of Daniel and Revelation to perceive their magnificent constellations. Daniel 2's statue of empires, Daniel 7's kingdom beasts, Daniel 8-9's sanctuary and 2300 days, Revelation 13's beast and mark, Revelation 14's three angels—each prophecy appears isolated until viewed through the prophetic telescope, revealing they form repeat-and-enlarge timeline patterns.

The Prophecy Room makes you fluent in the historicist method, understanding prophecy as progressively fulfilled from the prophet's era through to the ultimate end.

Three Angels' Room: The Mission Capstone

Revelation 14:6-12's Three Angels' Messages serve as the final gospel curriculum where all doctrine converges. First Angel: everlasting gospel, worship the Creator, judgment hour. Second Angel: Babylon's fall, false systems exposed. Third Angel: warning against beast, image, and mark, revealing the endurance of the saints.

This room teaches that Phototheology transcends academics—it's profoundly missional, preparing a peculiar people for Christ's glorious return.

Feasts Room: Israel's Prophetic Calendar

Every biblical text and story correlates with Israel's sacred feasts—Passover, Unleavened Bread, Firstfruits, Pentecost, Trumpets, Day of Atonement, and Tabernacles. These feasts aren't merely ancient rituals but prophetic symbols pointing forward through salvation history. Each feast serves as a lens revealing deeper layers of meaning in the passages you study, connecting earthly celebrations to heavenly realities.

The Vision Floor fundamentally expands your spiritual sight, enabling you to perceive connections between earthly sanctuary patterns, prophetic timelines spanning millennia, and the ultimate gospel mission. By mastering this floor, you gain the ability to trace how local texts fit within God's cosmic master plan—understanding that every prophecy, every sanctuary detail, and every mission imperative works together in divine harmony toward one glorious end: the restoration of all things in Christ.

Sixth Through Eighth Floors: Cosmic Context, Spiritual Fire, and Mastery



Sixth Floor: Three Heavens & Cycles

The Sixth Floor situates everything within the cosmic stage of redemptive history. Here the Five Ascensions converge—rising from text to chapter to book to cycle to heaven. The Three Heavens Framework spans First Heaven (Jerusalem's destruction and rebuilding), Second Heaven (Christ's heavenly sanctuary and church age), and Third Heaven (final new creation). Eight great cycles (@Ad → @No → @Ab → @Mo → @Cy → @CyC → @Sp → @Re) map salvation's repeat-and-enlarge patterns from Eden to Eternity.

The Juice Room on this floor forces comprehensive application—you "squeeze" an entire biblical book with all Phototheology principles simultaneously, extracting every drop of theological richness until the book saturates your consciousness.



Seventh Floor: Spiritual & Emotional Dimension

The Seventh Floor represents the heart chamber where intellectual study ignites into transformational encounter. The Fire Room plunges you into Scripture's emotional weight—feeling Gethsemane's crushing loneliness, trembling at Calvary's forsaken cry, experiencing Pentecost's wind and flame shaking your soul. The Meditation Room slows you down to marinate in truth until words saturate your spirit. The Speed Room trains rapid application and reflexive recall.

This floor ensures study is experiential, devotional, and dynamic—burning truth into your heart, marinading your soul, and building lightning-fast recall reflexes.



Eighth Floor: The Master Floor

The Eighth Floor is unique—it contains no rooms at all. This floor represents the state where you've so completely internalized Phototheology that the method no longer feels external. The palace is no longer outside you; it resides within you. You read a text and instantly recall its story frame without conscious effort. You naturally ask investigative questions. You reflexively place texts into cycles and heavens. You automatically test meaning against spiritual fruit.

The true aim isn't expertise in rooms and codes but becoming a living sanctuary of the Word—having Christ so saturate your mind that study transforms from method into natural mode of thinking, speaking, and living. The scaffolding served its purpose; now the building stands complete.

These three floors complete the ascent from basic memory work through investigative analysis, spontaneous connection, structural theology, prophetic vision, cosmic placement, spiritual fire, and finally to reflexive mastery. Each floor builds upon all previous floors, creating an integrated system where Scripture memory, theological depth, prophetic insight, emotional engagement, and spiritual transformation unite into one seamless encounter with the living God through His eternal Word.

Walking Through the Palace: Daniel 7:13-14 as Living Example

To demonstrate the power of Phototheology in action, let's walk Daniel's vision of the Son of Man through every floor of the palace. This isn't abstract theory—it's practical application showing how the integrated system transforms a single passage into multi-dimensional encounter with Christ.



Coded Summary

This passage tags as: **OR + CR + DR + PR + BL + @CyC + 2H (DoL²/NE²)**

Meaning: Observation, Christ-centered, Five Dimensions, Prophecy, Sanctuary, Cyrus-Christ cycle, Second Heaven horizon. This shorthand compresses the entire multi-floor analysis into portable reference code.

Running Daniel 7:13-14 through the complete palace demonstrates Phototheology's transformative power. This isn't merely a prophecy lesson—it's a systematic, multi-dimensional encounter that is simultaneously Christ-centered, historically anchored, prophetically connected, emotionally convicting, and spiritually transforming. The Palace doesn't just help you read Scripture; it equips you to live it, teach it, and carry it reflexively as natural thought. This is the vision fulfilled: believers whose minds have become living sanctuaries of God's Word, prepared to proclaim truth with precision, passion, and power until Jesus returns in glory.