

## HOLIDAY STATIONSTORES SPACE MGMT



STATIONSTORES

# CARBONATED SOFT DRINKS

GTC STORES

SKU Count =

58

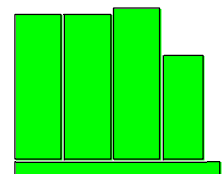
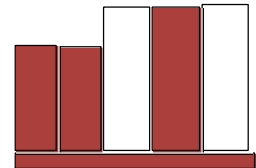
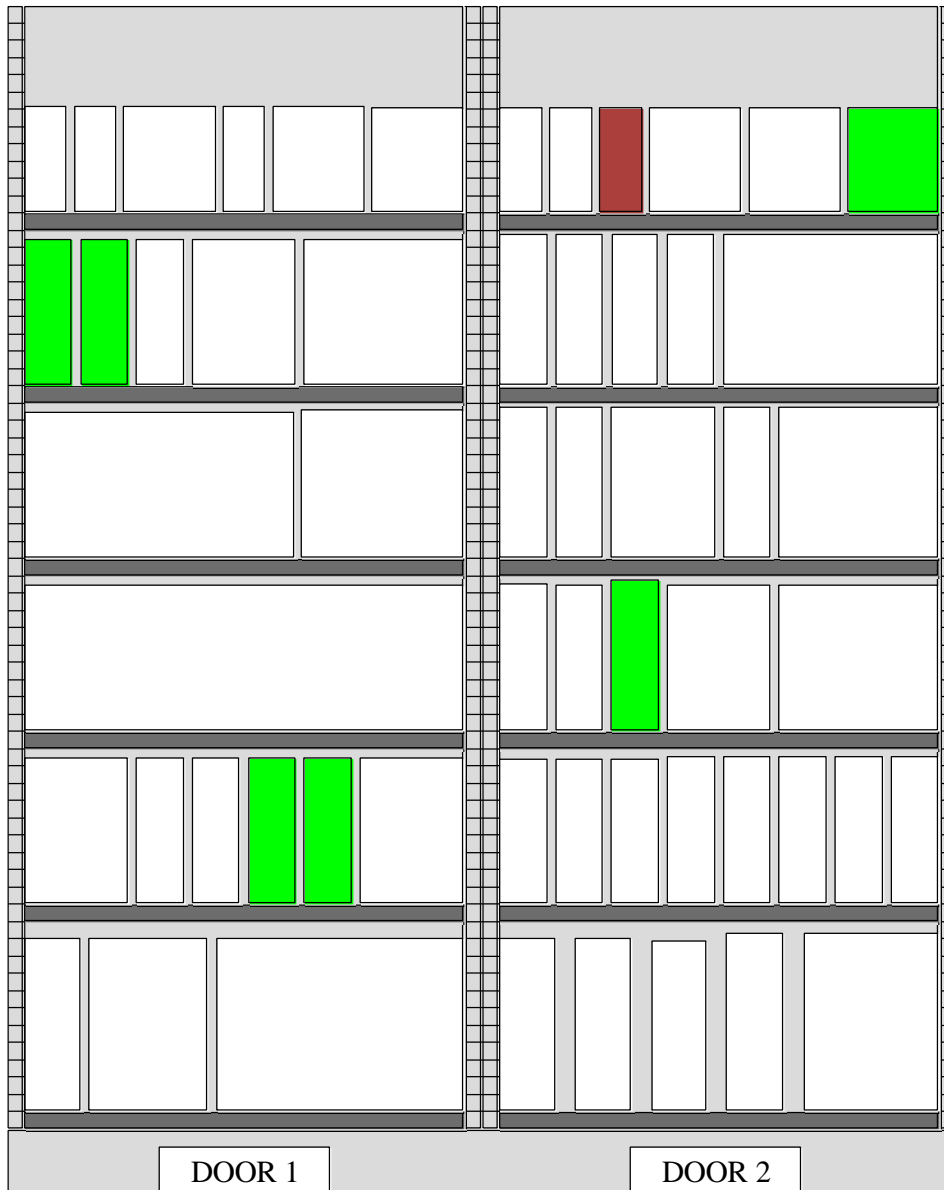
2 DR - NARROW SHORT

## HANDLE RIGHT

THIS DOOR IS SET FOR HINGE LEFT AND HANDLE RIGHT. IF YOUR DOORS ARE HINGE RIGHT AND HANDLE LEFT, ITEM SEQUENCE SHOULD BE REVERSED.

## HANDLE RIGHT

THIS DOOR IS SET FOR HINGE LEFT AND HANDLE RIGHT. IF YOUR DOORS ARE HINGE RIGHT AND HANDLE LEFT, ITEM SEQUENCE SHOULD BE REVERSED.



ALL GTC (JUNE 3 - OCTOBER 14, 2020)  
MOVEMENT ADDED

2/24/2021

2021 SPRING RESET (CAT.MGR - CULLEN PROUTY)

HOLIDAY STATIONSTORES SPACE MGMT



# CARBONATED SOFT DRINKS

## 2 DR - NARROW SHORT

### HANDLE RIGHT

THIS DOOR IS SET FOR HINGE LEFT AND HANDLE RIGHT. IF YOUR DOORS ARE HINGE RIGHT AND HANDLE LEFT, ITEM SEQUENCE SHOULD BE REVERSED.



DOOR 1

ALL GTC (JUNE 3 - OCTOBER 14, 2020) MOVEMENT ADDED

LOC	MCLANE	Desc_A	UNIT	UPC	PACK	DESCRIPTION	Size	UOM	FACINGS
DOOR 1/1									
1	DSD	124692	012000	15116	12	KICKSTART MIDNIGHT GRAPE 16OZ	16.00	OZ	1
2	DSD	110488	012000	04300	12	KICKSTART BLK CHRY 16OZ	16.00	OZ	1
3	DSD	103526	012000	11044	12	KICKSTART ORG CITRUS 16OZ	16.00	OZ	2
4	DSD	103525	012000	11046	12	KICKSTART FRUIT PUNCH 16OZ	16.00	OZ	1
5	DSD	144493	012000	18032	12	KICKSTART PINEAPPLE ORANGE MANGO 16OZ	16.00	OZ	2
6	DSD	84204	012000	02721	24	MT DEW CAN 16OZ	16.00	OZ	2
DOOR 1/2									
1	DSD	158427	012000	20603	24	PEPSI MANGO ZERO	20.00	OZ	1
2	DSD	158426	012000	18420	24	PEPSI MANGO	20.00	OZ	1
3	DSD	138606	012000	17238	24	PEPSI WLD CHRY DT 20OZ NEW	20.00	OZ	1
4	DSD	20213	012000	00559	24	PEPSI WLD CHRY 20OZ	20.00	OZ	2
5	DSD	20229	012000	00129	24	PEPSI 20OZ	20.00	OZ	3
DOOR 1/3									
1	DSD	20214	012000	00134	24	MT DEW DT 20OZ	20.00	OZ	5
2	DSD	138603	012000	17174	24	PEPSI DT 20OZ NEW	20.00	OZ	3
DOOR 1/4									
1	DSD	20212	012000	00131	24	MT DEW 20OZ	20.00	OZ	8
DOOR 1/5									
1	DSD	148869	012000	19143	24	MT DEW ZERO 20OZ	20.00	OZ	2
2	DSD	60808	012000	02862	24	MT DEW VOLTAGE 20OZ	20.00	OZ	1
3	DSD	30400	012000	081131	24	MT DEW LIVEWIRE 20OZ	20.00	OZ	1
4	DSD	156870	012000	20505	24	MT DEW MAJOR MELON ZERO 20OZ	20.00	OZ	1
5	DSD	156869	012000	20495	24	MT DEW MAJOR MELON 20OZ	20.00	OZ	1
6	DSD	20249	012000	00224	24	MT DEW CODE RED 20OZ	20.00	OZ	2

LOC	MCLANE	Desc_A	UNIT UPC	PACK	DESCRIPTION	Size	UOM	FACINGS
DOOR 1/6								
1	DSD	20301	01200000362	15	MOUNTAIN DEW CODE RD	1.00	LTR	1
2	DSD	20315	01200000318	15	MT DEW DT 1LT	1.00	LTR	2
3	DSD	20316	01200000297	15	MT DEW 1LT	1.00	LTR	4



# CARBONATED SOFT DRINKS

## 2 DR - NARROW SHORT

### HANDLE RIGHT

THIS DOOR IS SET FOR HINGE LEFT AND HANDLE RIGHT. IF YOUR DOORS ARE HINGE RIGHT AND HANDLE LEFT, ITEM SEQUENCE SHOULD BE REVERSED.



DOOR 2

LOC	MCLANE	Desc_A	UNIT	UPC	PACK	DESCRIPTION	Size	UOM	FACINGS
DOOR 2/1									
1	DSD	108876	07800000586	24		DR PEPPER CAN 16OZ	16.00	OZ	1
2	DSD	84206	01200003028	24		PEPSI CAN 16OZ	16.00	OZ	1
3	DSD	122557	04900006273	24		SURGE CAN	16.00	OZ	1
4	DSD	108872	04900005342	24		COKE DIET CAN	16.00	OZ	2
5	DSD	108871	04900005341	24		COCA COLA CAN	16.00	OZ	2
6	DSD	151778	08806705706	12		1919 ROOT BEER	16.00	OZ	2
DOOR 2/2									
1	DSD	60786	04900004754	24		COKE CHRY ZERO 20OZ	20.00	OZ	1
2	DSD	20222	04900001801	24		COKE CHRY 20OZ	20.00	OZ	1
3	DSD	43892	04900004086	24		COKE ZERO 20OZ	20.00	OZ	1
4	DSD	144272	04900007891	24		COKE ORANGE VANILLA 20OZ	20.00	OZ	1
5	DSD	20217	04900000044	24		COCA COLA CLASSIC	20.00	OZ	4
DOOR 2/3									
1	DSD	20220	04900001679	24		MELLO YELLO 20OZ	20.00	OZ	1
2	DSD	20270	04900001916	24		FANTA ORANGE 20OZ	20.00	OZ	1
3	DSD	20223	04900000764	24		SPRITE	20.00	OZ	2
4	DSD	20219	04900000046	24		COKE CF DT 20OZ	20.00	OZ	1
5	DSD	20218	04900000045	24		COKE DIET	20.00	OZ	3
DOOR 2/4									
1	DSD	20248	07800011340	24		SUNKIST ORAN 20OZ	20.00	OZ	1
2	DSD	149886	07800003351	24		DR PEPPER CREAM SODA 20OZ	20.00	OZ	1
3	DSD	159065	07800003530	24		DR PEPPER ZERO	20.00	OZ	1
4	DSD	20254	07800008340	24		DR PEPPER DT 20OZ	20.00	OZ	2
5	DSD	20232	07800008240	24		DR PEPPER 20OZ	20.00	OZ	3

LOC	MCLANE	Desc_A	UNIT	UPC	PACK	DESCRIPTION	Size	UOM	FACINGS
DOOR 2/5									
1	DSD	96709	07800001352	24		CRUSH GRAPE NEW 20OZ	20.00	OZ	1
2	DSD	96712	07800001369	24		CRUSH STRAWBERRY	20.00	OZ	1
3	DSD	96708	07800001328	24		CRUSH ORG NEW 20OZ	20.00	OZ	1
4	DSD	20210	07800015240	24		CAN DRY GINGER ALE 20OZ	20.00	OZ	1
5	DSD	20233	07800000161	24		7UP 20OZ	20.00	OZ	1
6	DSD	20242	07800005440	24		A&W CR SDA 20OZ	20.00	OZ	1
7	DSD	20241	07800005340	24		A&W RT BEER DT 20OZ	20.00	OZ	1
8	DSD	20240	07800005240	24		A&W RT BEER 20OZ	20.00	OZ	1
DOOR 2/6									
1	DSD	138602	01200017175	15		PEPSI DT 1LT NEW	1.00	LTR	1
2	DSD	20308	01200000294	15		PEPSI 1LT	1.00	LTR	1
3	DSD	20307	07800008245	15		DR PEPPER 1LT	1.00	LTR	1
4	DSD	20312	04900000524	12		COKE DT 1LT	1.00	LTR	1
5	DSD	20311	04900000522	24		COKE 1LT	1.00	LTR	2
DOOR DISCO									
1	DSD	137788	01200017079	12		KICKSTART ORIG DEW 16OZ	16.00	OZ	1
2	DSD	132086	01200016215	12		KICKSTART MANGO LIME 16OZ	16.00	OZ	1
3	DSD	60785	01200001880	24		PEPSI DT MAX 20OZ	20.00	OZ	1
4	DSD	144449	01200018375	24		PEPSI VANILLA 20OZ	20.00	OZ	1
5	DSD	144476	07800003024	24		CANADA DRY GINGER ALE LEMONADE	20.00	OZ	1
DOOR NEW									
1	DSD	158426	01200018420	24		PEPSI MANGO	20.00	OZ	1
2	DSD	158427	01200020603	24		PEPSI MANGO ZERO	20.00	OZ	1
3	DSD	159065	07800003530	24		DR PEPPER ZERO	20.00	OZ	1
4	DSD	151778	08806705706	12		1919 ROOT BEER	16.00	OZ	1