

Store Transaction Report



category

payment_method

Select date range

Revenue
\$8.69bn

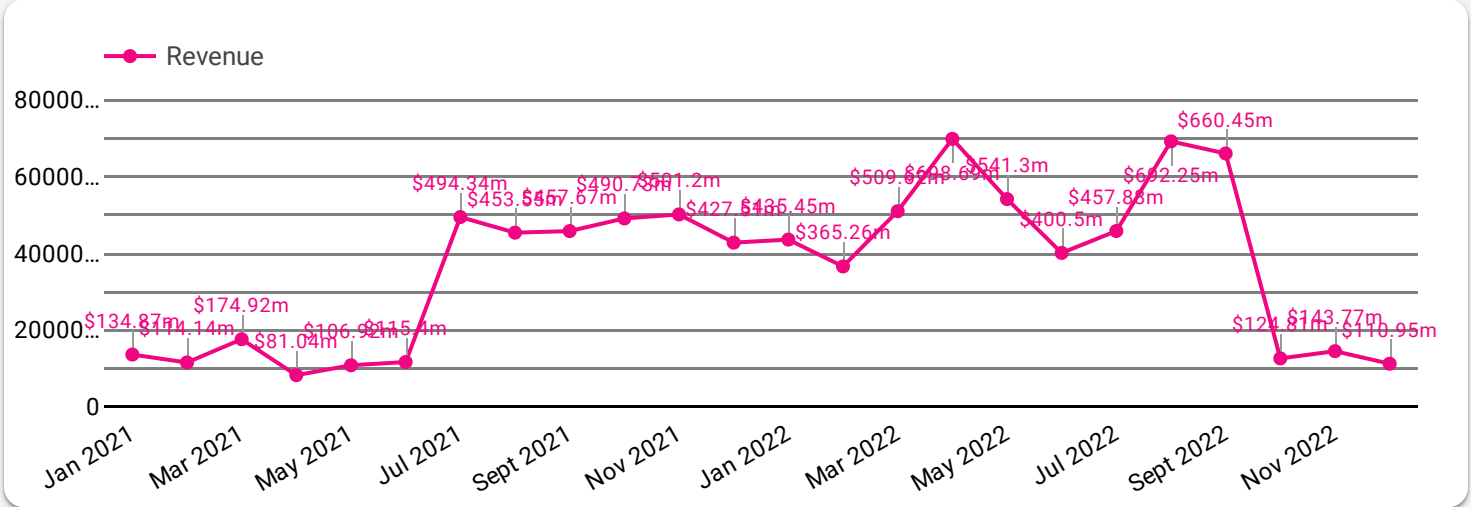
Customer
4.0k

Profit
\$2.03bn

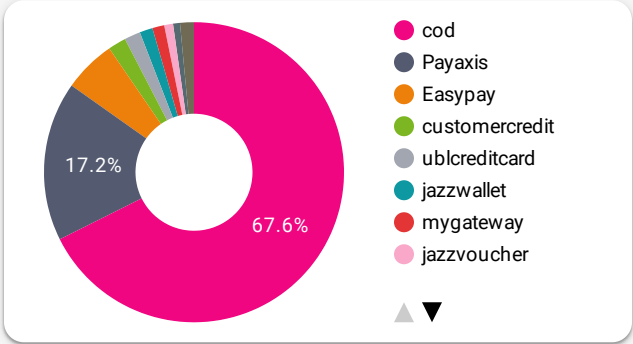
Discount
\$33.83m

Quantity
13.6k

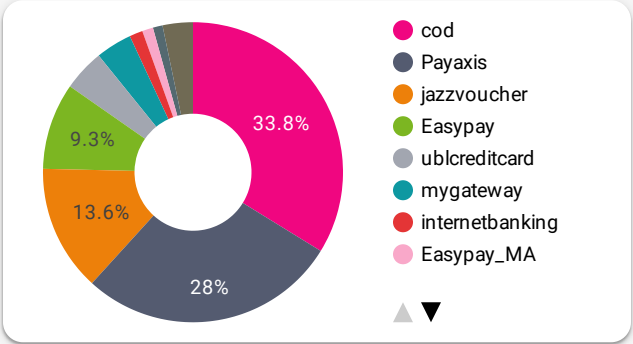
Sales Trend



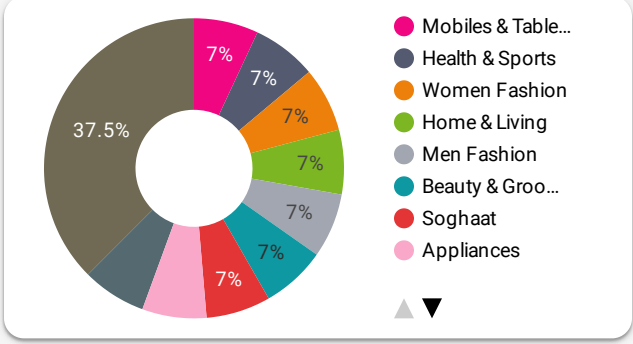
Payment Method Usage (%)



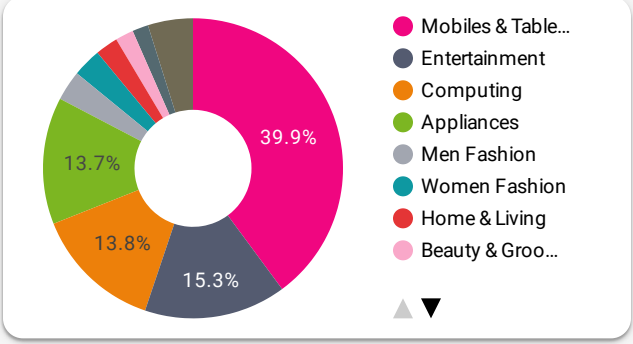
Value per Payment (%)



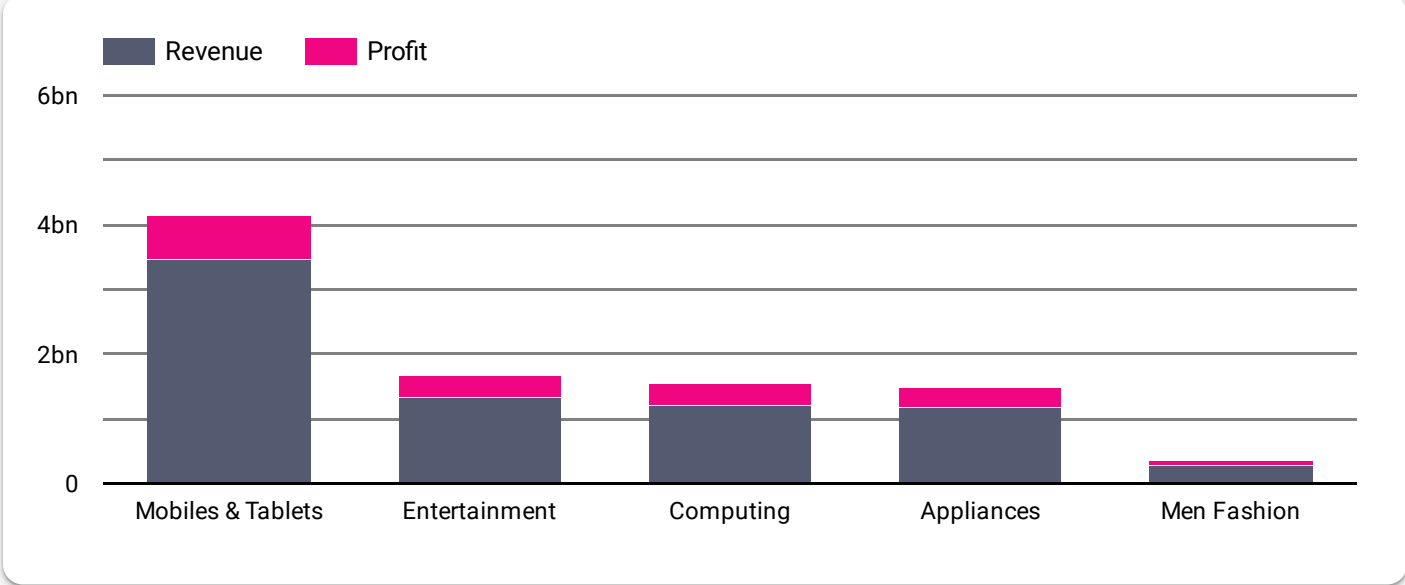
Transaction per Category



Value per Category



Top 5 Category Revenue vs Profit Comparison



Product Details

	Product	QTY	before_discount	discount_amount	Profit
1.	IDROID_BALRX7-Gold	2,000	1,037,504,000	0	132,240,000
2.	samsungGALAXY S-7 EDGE 3...	41	188,106,238	440,800	21,687,360
3.	MACBOOK PRO 15-INCH 2.2G...	13	177,190,000	0	63,788,400
4.	iphone_7-128GB-wof-Matt Black	23	130,456,732	58,000	16,720,356
5.	Apple iPhone 6S Plus 16GB Si...	26	129,997,720	0	24,619,608
1 - 100 / 3202 < >					

Customer Details

	Customer ID	QTY	before_discount	discount_am...	Profit
1.	C206125L	1,010	520,122,250	0	66,519,620
2.	C460487L	1,000	518,752,000	0	66,120,000
3.	C378684L	33	122,152,408	0	31,572,474
4.	C492850L	47	114,752,710	440,800	29,353,162
5.	C374672L	71	109,412,998	0	26,888,858
1 - 100 / 3998 < >					