

Total Shootings  
**4,895**

out of which, about  
**88%** of incidents  
were **unfilmed**

**138** people **neither**  
**had a weapon**  
**nor posed any threat**

**37%** people  
**fled the scene**

White

51%

Black

27%

Hispanic

18%

Asian

2%

Native

2%

Other

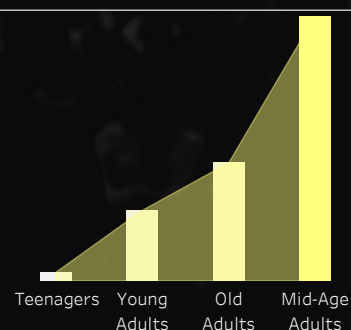
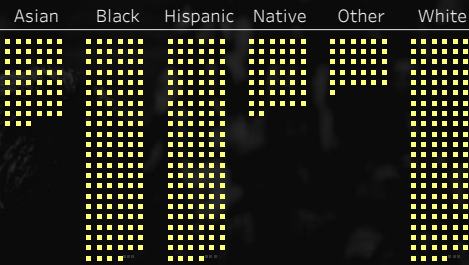
1%

Top States

CA

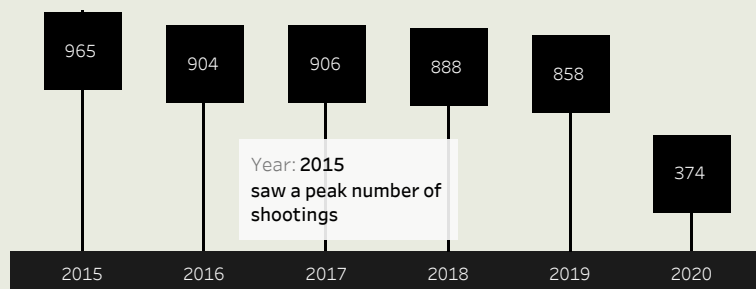
TX

Attackers

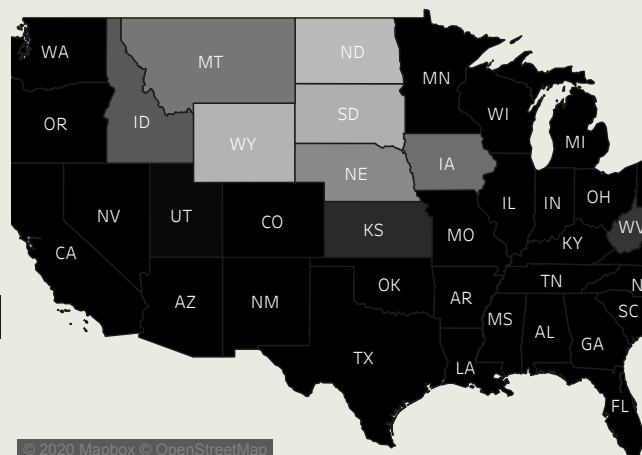


## Police Shootings in USA

From 2015 to 2020



Year: 2015  
saw a peak number of  
shootings



© 2020 Mapbox © OpenStreetMap

Mostly used weapons

Sharp objects

Multiple

Guns

Other unusual objects

Vehicles

Blunt instruments

Most affected City

