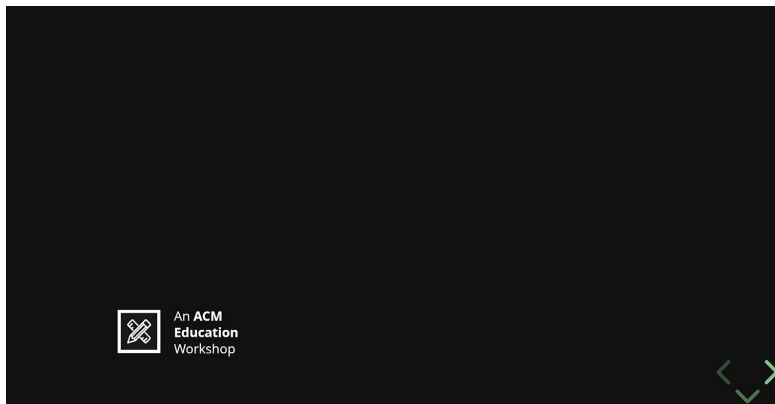



Technical Workshops Presentation Guidelines

IMPORTANT: ACM EDU Logo remains in the bottom left corner throughout the presentation!

Guidelines for Titles:

- A bottom centered ACM EDU Logo with text* that slides to the left corner of the screen when the title page is passed. (text*: An **ACM**\n **Education**\n Workshop)




The ACM EDU logo moves from center to the left

- Animated workshop name (take animation off socket.io template)

More Guidelines:

- Slides Title Fades In
- Animation of left to right (slideshow) for each bullet point
- **Color Palettes** → darker color background and white text, icons, and arrows,
 - Ex: for flutter, use a darker shade of blue and white text.

- For text, shapes of interest, use complementing colors. Use this website to come up with some: <https://www.sessions.edu/color-calculator/>
- **Official Font** → Montserrat
 - Until we get premium, in that case, Lexend Deca
- **Icons**
 - <https://www.flaticon.com/>
 - Use icons with no color. Give the icons color (white) with the color option (required to sign in, but it's free)
- Note: Formatted font for code blocks. Example below:



Guidelines for Ending Screen:

- Simple centered h1-sized message, like “Code Along!”, or “Questions?”
- ACM EDU Logo with text* animated back to the bottom center. (take animation off socket.io template)

Example-

