


DISCLAIMER: STRICTLY FOR EDUCATIONAL USE ONLY  
THIS PROJECT IS NOT INVESTMENT ADVICE

Capstone Project by Anthony Pieri

July 2024

Market**Mati**



# Executive Summary of Capstone Project



## ■ Description

- Keep any eye on your favorite Digital Assets with MarketMati!
- With a focus on data visualisations through historical chart analysis.
- This Webb App aims to assist in your learning and understanding of current and historical market prices. The program has been developed with a fully operational ETL data pipeline.
- Accessible from <https://marketmativ1.streamlit.app/> and GitHub <https://github.com/acp-dscs/MarketMativ1>

## ■ Extract

- Financial Historical and Current Data from the Yfinance API <https://pypi.org/project/yfinance/>
- Updated data from Yfinance, is then rooted to and stored in specific database tables. (Digital Futures PostgreSQL database)
- Data is updated via automated CRON Jobs for Current Prices every 15mins and Day Close Prices once a day.

## ■ Transform

- Using Python and SQL, data tables are then queried to present this updated data to users.
- Data cleansing and transformation: column renaming, dropping of data, sorting, calculations and new columns for calculated data.

## ■ Load

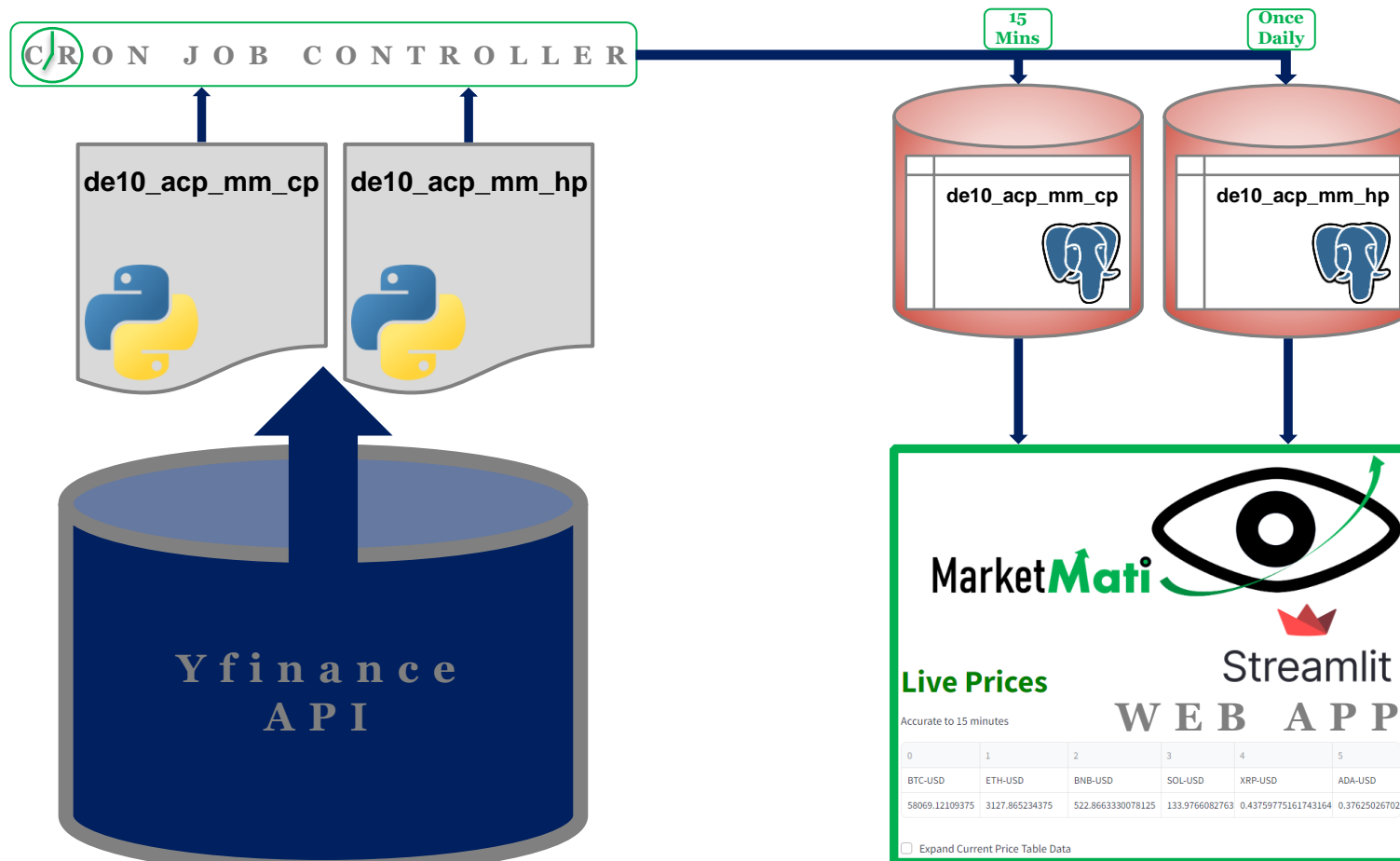
- Transformed and updated data is now used to create an interactive user experience through chart visualisations.
- The Web App is hosted with Streamlit, providing users with a simple and seamless experience. <https://streamlit.io/>

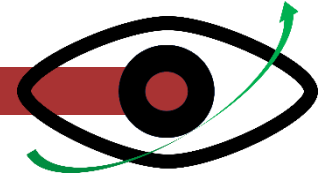
## ■ Project Learnings and Stretch Goals

- Facebook Prophet Forecasting worked in testing environment. However, was not compatible with the live Streamlit hosting platform. [https://facebook.github.io/prophet/docs/quick\\_start.html](https://facebook.github.io/prophet/docs/quick_start.html)
- Unfortunately this had some great features and needs additional work and time to see if it is possible to implement!

# MarketMati

## Data Flow Diagram





Current Prices and Ticker Dropdown to drive the Web App

## Live Prices

Accurate to 15 minutes

| 0              | 1                | 2                 | 3                  | 4                  | 5        |
|----------------|------------------|-------------------|--------------------|--------------------|----------|
| BTC-USD        | ETH-USD          | BNB-USD           | SOL-USD            | XRP-USD            | ADA-USD  |
| 58455.61328125 | 3158.26904296875 | 527.6180419921875 | 134.57972717285156 | 0.4447668790817261 | 0.378261 |

☐ Expand Current Price Table Data

## Previous Day Market Prices USD

Updated daily, end of day prices for 2024-07-03

| Digital Asset | Open       | Close       | High        | Low        |
|---------------|------------|-------------|-------------|------------|
| ADA-USD       | 0.4178     | 0.4077      | 0.4217      | 0.4013     |
| MATIC-USD     | 0.5706     | 0.5313      | 0.5725      | 0.5269     |
| BNB-USD       | 579.0104   | 556.6202    | 579.8839    | 550.597    |
| XRP-USD       | 0.4845     | 0.4667      | 0.4859      | 0.4626     |
| DOT-USD       | 6.5149     | 6.0573      | 6.5299      | 6.0028     |
| LINK-USD      | 14.4033    | 13.7127     | 14.5519     | 13.5797    |
| BTC-USD       | 62,034.332 | 60,265.8906 | 62,179.3516 | 59,454.625 |
| ETH-USD       | 3,416.2549 | 3,299.3442  | 3,425.5769  | 3,254.5212 |
| SOL-USD       | 153.7111   | 141.1581    | 154.198     | 139.7207   |
| ZEC-USD       | 20.7608    | 20.5255     | 20.9443     | 19.9208    |

## Cryptocurrency Deep Dive

### Top Picks and Analysis

Cryptocurrency tickers:

BTC-USD



### Bitcoin

Max Supply: 21,000,000

Often referred to as Digital Gold. A pioneer crypto using blockchain for decentralise

Cryptocurrency tickers:

BTC-USD

BTC-USD

ADA-USD

LINK-USD

DOT-USD

XRP-USD

MATIC-USD

SOL-USD

BNB-USD



## Pi Cycle Indicator – Simple Moving Averages

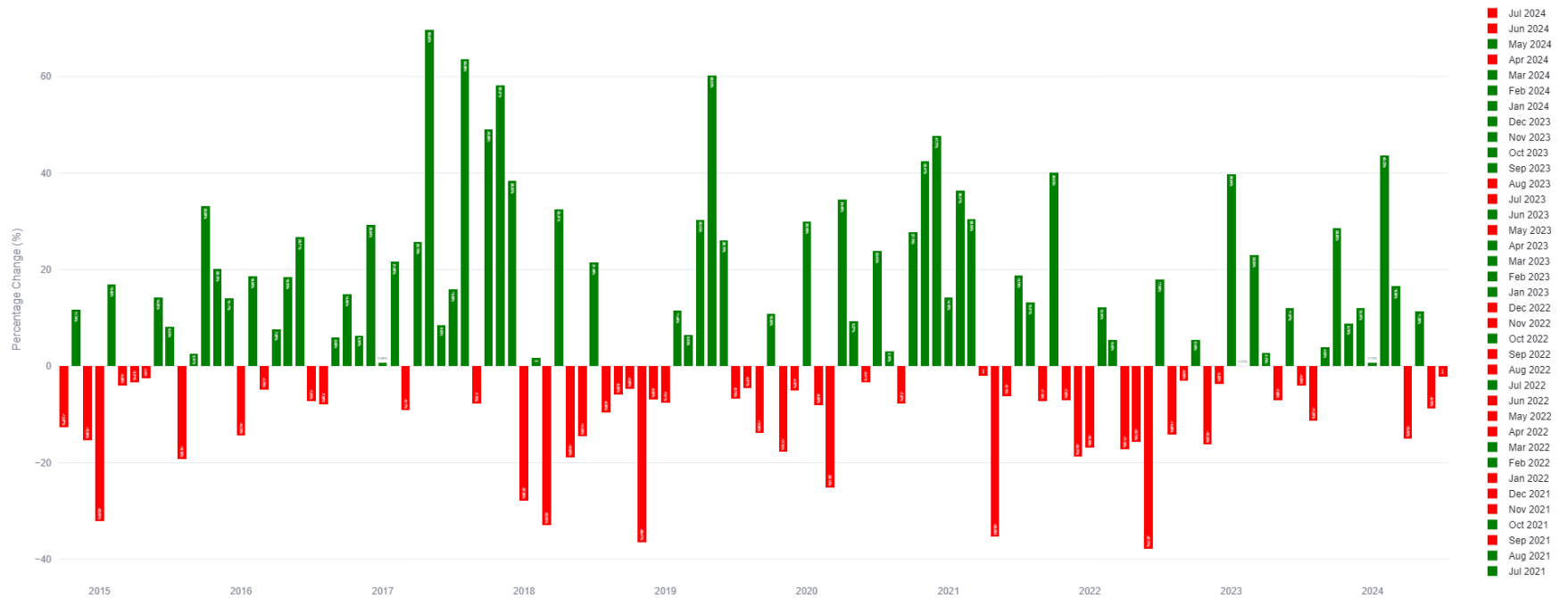
BTC-USD Price with Pi Cycle Indicator





## Monthly Percentage Change Chart (Historical Prices)

Monthly Percentage Changes for BTC-USD



# MarketMati



Prophet Chart, a forecasting algorithm, for future price predictions

Move the toggle to gain an insight into what the future holds for this cryptocurrency:



Forecasting BTC-USD for 1 year





1w 1m 6m 1y all

140k

120k

100k

80k

60k

40k

20k

0

2016

2018

2020

2022

2024

2026



Any Questions?

