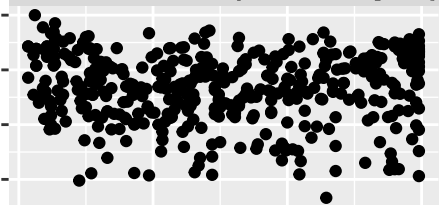


est

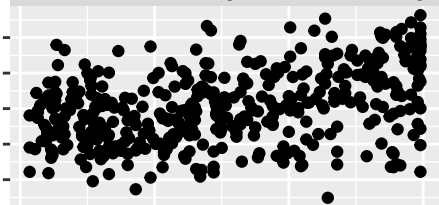
Classic ( $\hat{p}$ )

1.00  
0.75  
0.50  
0.25



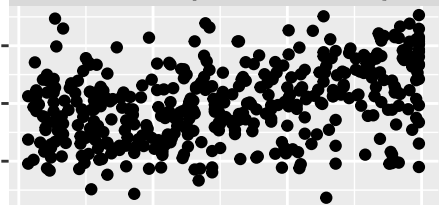
Rasch ( $\eta_T$ )

2  
1  
0  
-1  
-2




2PL ( $\eta_T$ )

2  
0  
-2



GRM ( $\eta_T$ )

2  
0  
-2  
-4



0 100 200 300

0 100 200 300

nProb