

# Optimal Contact Collection at MTA Stations for WTWY Gala

Created By:

Sam Adams

Luke Von Glan

Rishi Sheth

Skyler Lehto

9/28/18

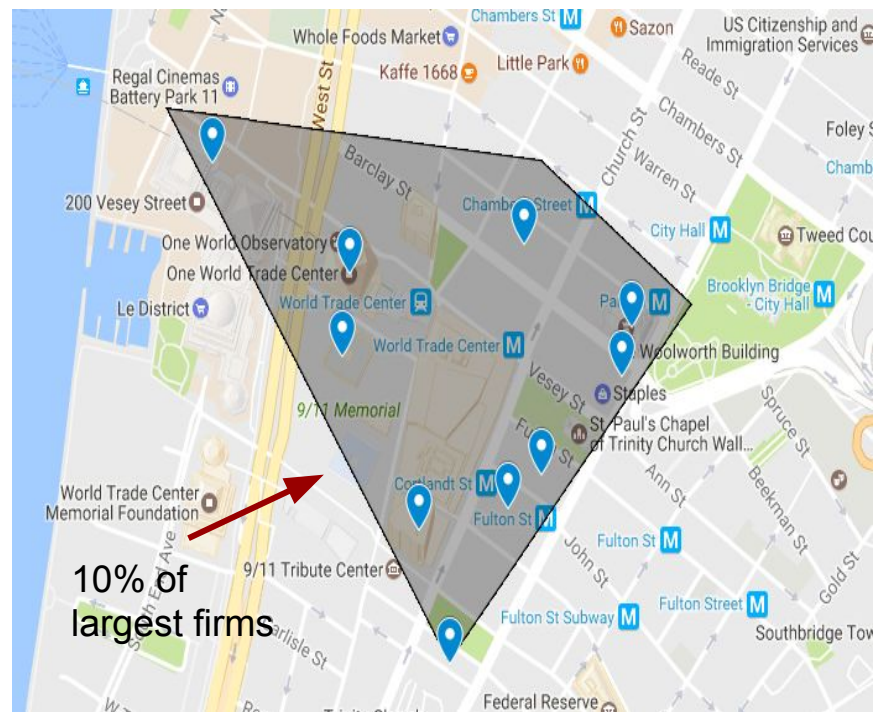
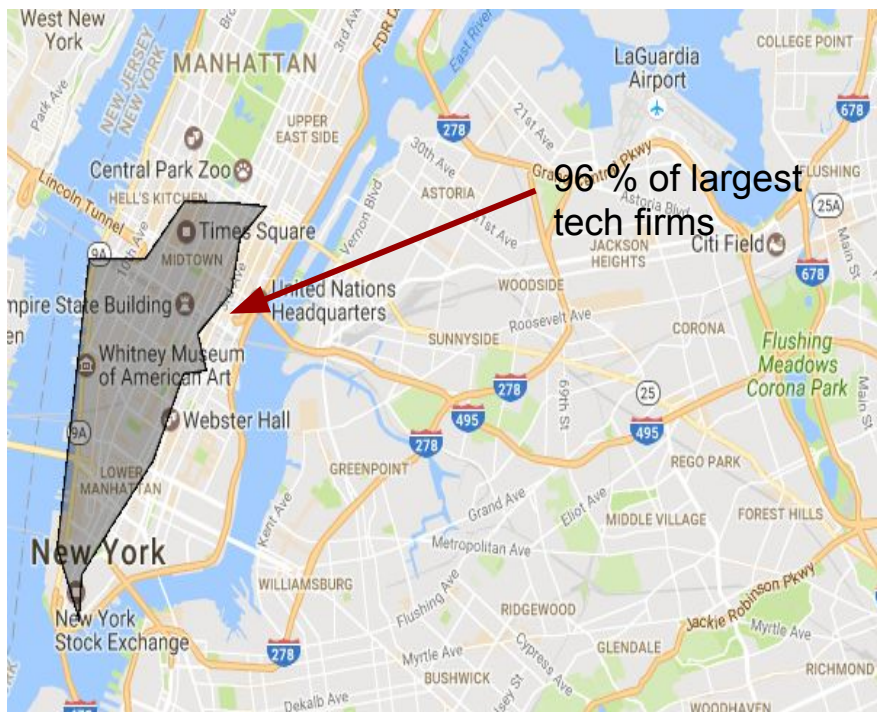




# Objective and Method

- ❖ Determine best stations to place street teams for WTWY Gala
- ❖ Filter MTA turnstile data by:
  - Location
    - Lower Manhattan tech zone
  - Timeframe
    - Spring 2016-18
- ❖ Identify highest traffic stations

# NYC's "Silicon Alley"



Source: <https://www.builtinnyc.com/2016/12/13/big-tech-companies-nyc-locations>



# Assumptions

- ❖ Tech employees most likely to support WTWY
- ❖ Smaller tech firms located near large ones
- ❖ Stations are busiest right before/after work



# Data Collection and Processing - Location

1. Retrieve station coordinates
2. Filter out stations not in 'Silicon Alley'
3. Identify highest priority station locations (those next to smaller cluster of many tech firms)



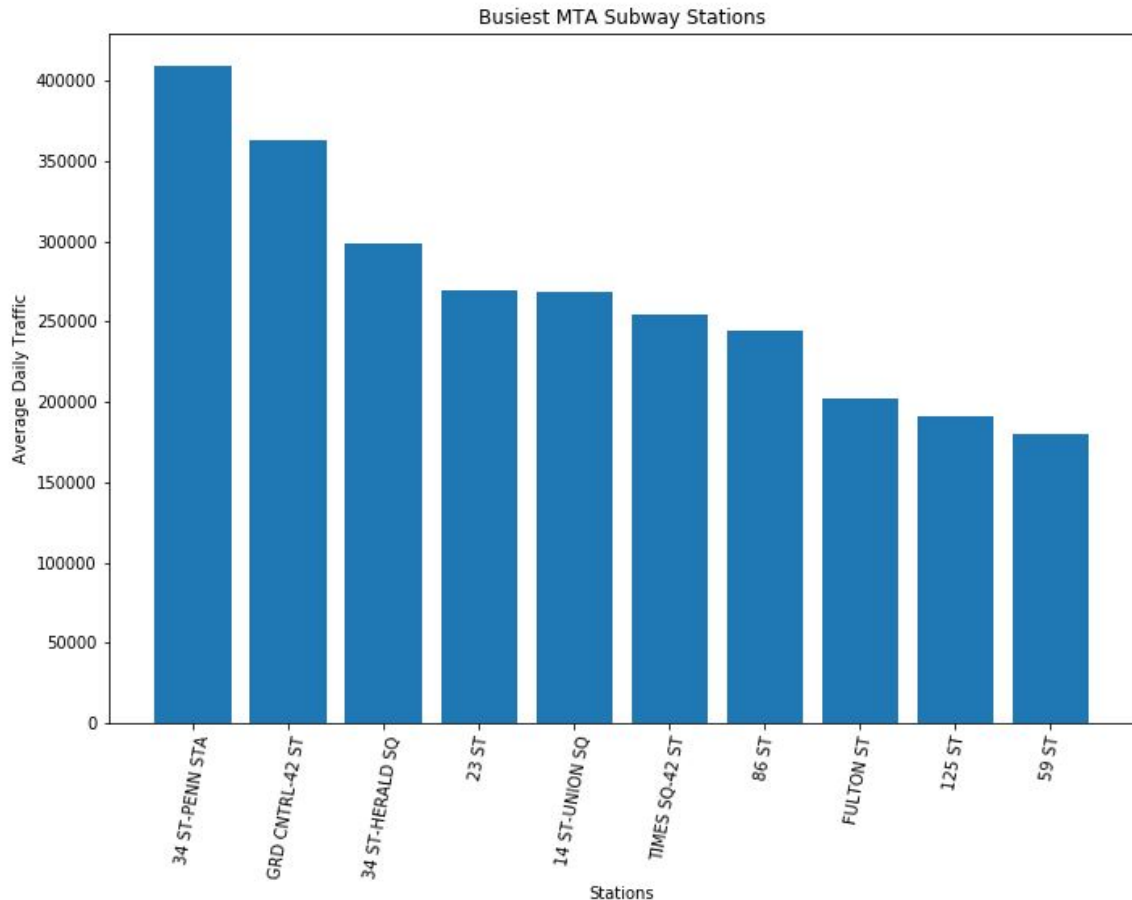
# Data Collection and Processing - Traffic

1. Collect turnstile data
2. Filter turnstiles that are outside of map coordinates
3. Find remaining stations with highest traffic
4. Reconcile station name differences between station entrance and turnstile data sources

# Highest Traffic Stations

Average Daily Traffic calculated from sum of daily entries and exits

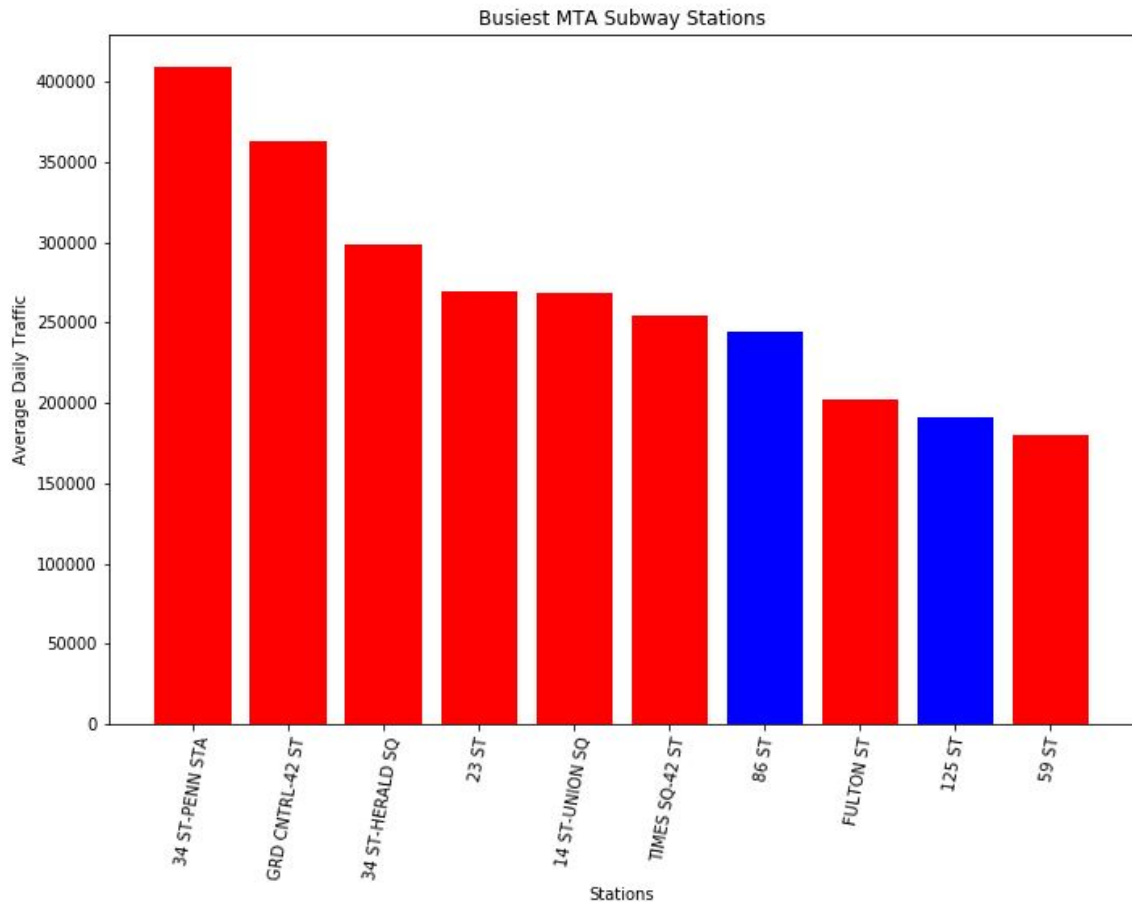
Send people to highest traffic stations within tech zone



# Highest Traffic Stations

Average Daily Traffic calculated from sum of daily entries and exits

Send people to highest traffic stations within tech zone






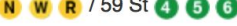





# Sanity Check

The busiest subway stations according to MTA's website:

## The Ten Busiest Subway Stations 2016

Station and Subway Lines	Borough	Annual Ridership
1. Times Sq-42 St  / 42 St 	Manhattan	64,531,511
2. Grand Central-42 St 	Manhattan	46,121,509
3. 34 St-Herald Sq 	Manhattan	39,000,352
4. 14 St-Union Sq 	Manhattan	34,289,822
5. 34 St-Penn Station 	Manhattan	27,741,367
6. 34 St-Penn Station 	Manhattan	25,183,869
7. Fulton St 	Manhattan	25,162,937
8. 59 St-Columbus Circle 	Manhattan	23,203,443
9. Lexington Av  / 59 St 	Manhattan	21,000,635
9. 86 St 	Manhattan	20,337,593

Source: <http://web.mta.info/nyct/facts/ffsubway.htm>



# Recommendations for WTWY

- ❖ Target core Silicon Alley stations:
  - Fulton St & Chambers St
  
- ❖ Target busiest Silicon Alley stations:
  - Grand Central & Penn. Station
  - 14th St - Union Square
  
- ❖ Send street team to all Silicon Alley stations if possible



## Appendix A - More to Investigate

- ❖ Are there stations where many tech employees live nearby?
- ❖ Best to send extra people to high traffic stops with many entrances?
- ❖ Areas with high density of start-ups/small tech firms?
- ❖ Optimal timespan before gala to approach people?



## Appendix B - Highest Traffic Stations

The following stations are ranked from highest to lowest traffic in Silicon Alley:

- |                           |              |                |
|---------------------------|--------------|----------------|
| 1) 34th St - Herald Sq.   | 5) Fulton St | 9) Chambers St |
| 2) 14th St - Union Square | 6) 59th St   | 10) 28th St    |
| 3) Times Square - 42nd St | 7) Canal St  | 11) 50th St    |
| 4) 23rd St                | 8) 14th St   | 12) Wall St    |

Heuristic: Advertise west of Q & R lines in middle and lower Manhattan



# Appendix C - Data Cleaning

Issues in Data Analysis:

Current method for string matching in station names is crude.

Initial “in Manhattan” filtration missed a few high-traffic stations, such as:

Grand Central

34th St & Penn