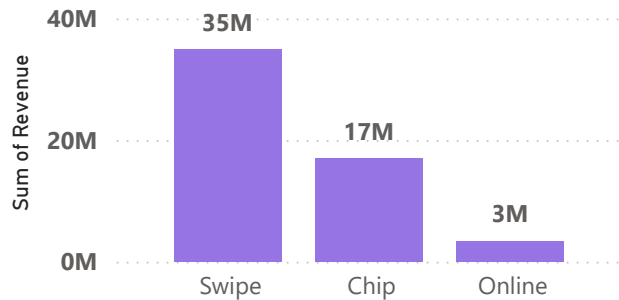


# Credit Card Transaction Report


Sum of Revenue by use\_chip



Count of client\_num by gender



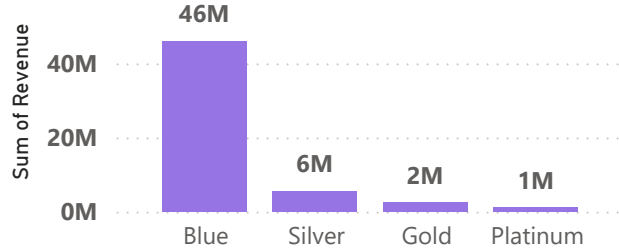
Count of client\_num by IncomGroup



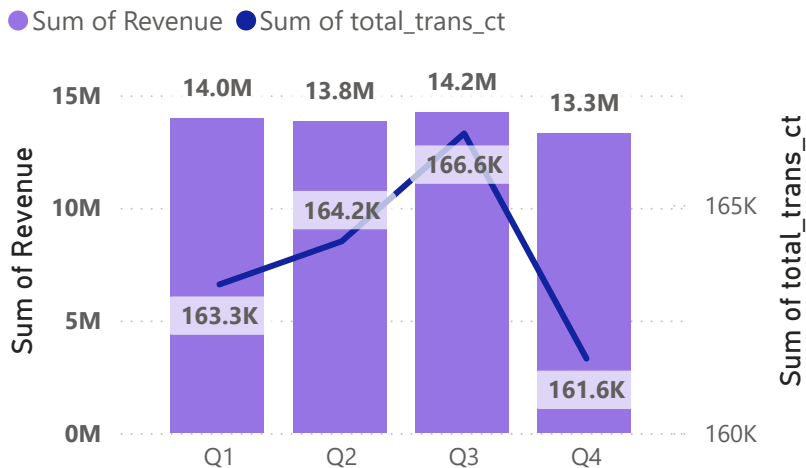
Count of client\_num by qtr



Sum of Revenue by card\_category



Sum of Revenue and Sum of total\_trans\_ct by qtr



week\_start\_date

All

card_category	Sum of Revenue	Sum of total_trans_amt	Sum of interest_ea
Blue	46139398	36957875	6491
Gold	2454072	2024078	373
Platinum	1135608	953314	167
Silver	5586332	4586746	814
Total	55315410	44522013	7843

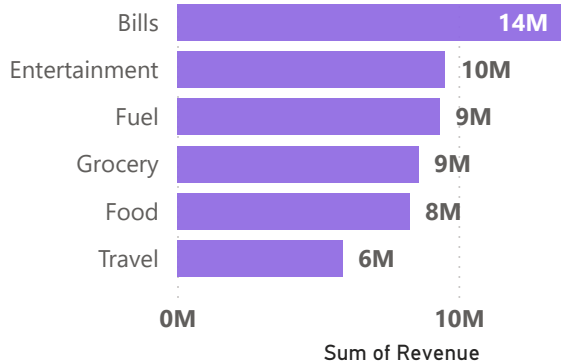
Revenue

55M

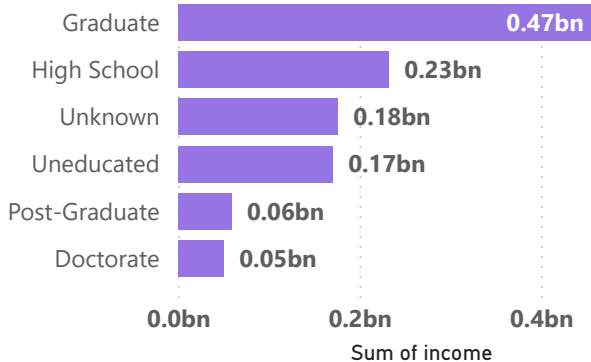
interest

8M

Sum of Revenue by exp\_type



Sum of Revenue by education\_level



Sum of Revenue by customer\_job

