

E-Commerce Sales Analysis

State

All

Quarter

Qtr 1

Qtr 2

Qtr 3

Qtr 4

44.21K

Sum of avg order v...

161K

Sum of Amo...

26K

Sum of Profit

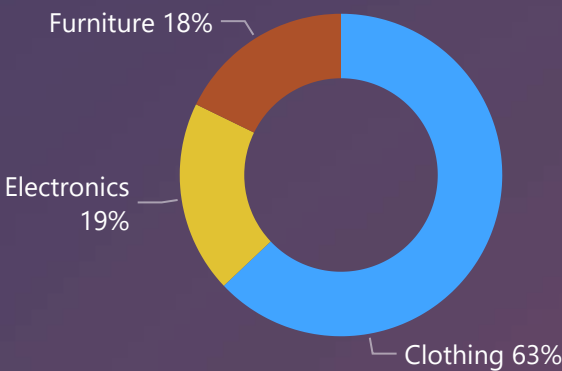
2008

Sum of Qu...


Sum of Amount by State



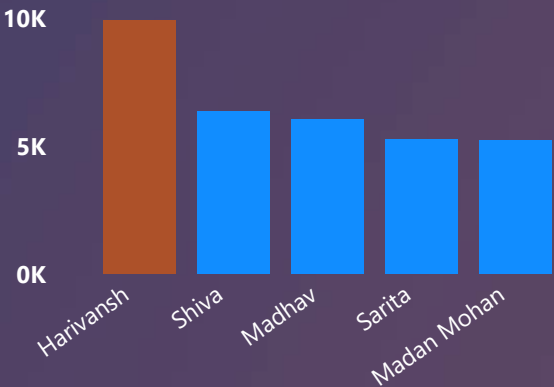
Sum of Quantity by Category



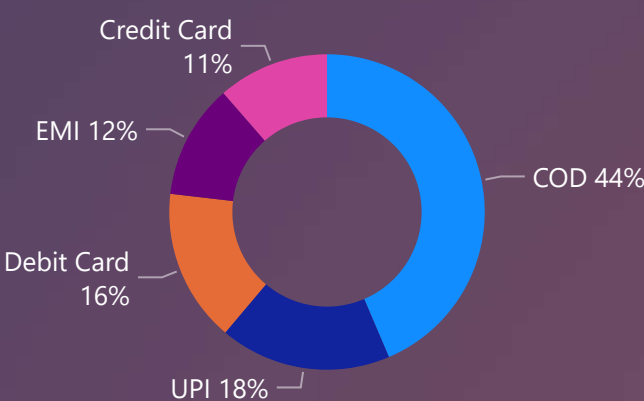
Sum of Profit by Month



Sum of Amount by CustomerName



Sum of Quantity by PaymentMode



Sum of Profit by Sub-Category

