

Performance Analysis Of Goodcabs

Trip View



Passenger View



Performance Analysis

City Name

All

Months Name

All

Day Type

All



Clear all slicers

0 - 10 Km = Short
10- 25 Km = Medium
25- 45 Km = Long

Analysis Base On
6 Months
Jan To June

Max Trip Distance = 45
Min Trip Distance = 5
(In Km)



426K

Total Trips

108M

Total Fare Revenue

8M

Total Distance Travel

₹ 13.28

Avg Fare Per Km

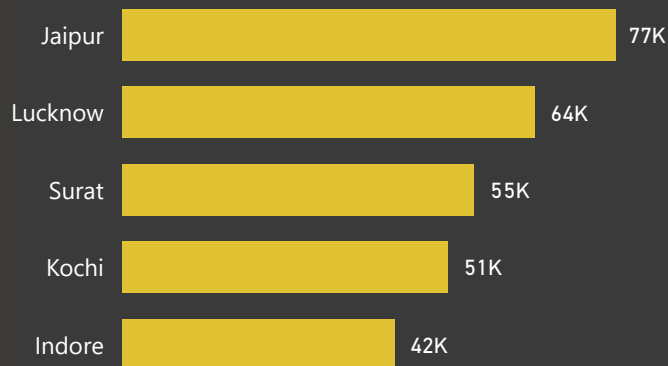
₹ 254.02

Avg Fare Per Trip

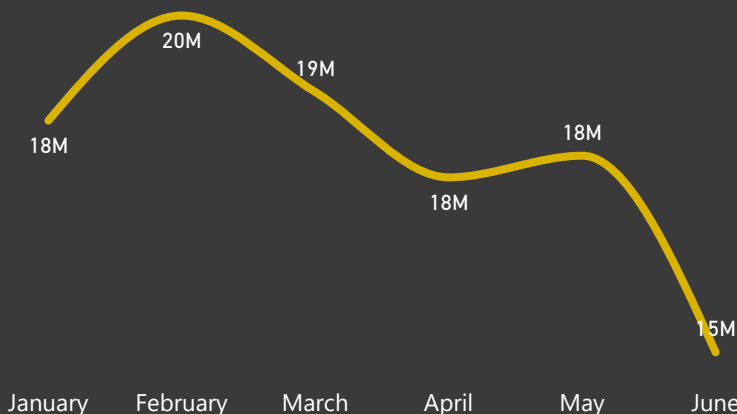
19.13

Avg Trip Distance (Km)

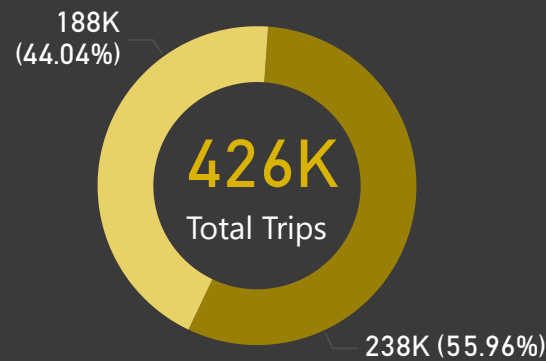
Total Trips By Top 5 City



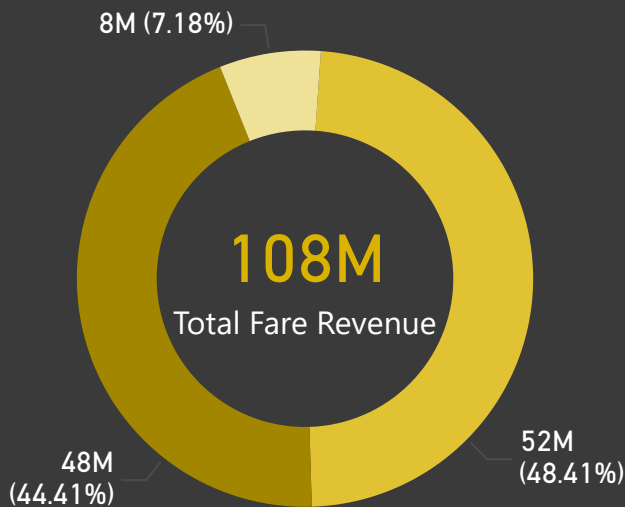
Revenue by Month



Weekday Weekend



Medium Long Short



City Name	Avg Trip Distance	Avg Fare Per Trip	Avg Fare Per km	Total Fare Revenue
Jaipur	30.02	₹ 483.92	₹ 16.12	37M
Kochi	24.07	₹ 335.25	₹ 13.93	17M
Chandigarh	23.52	₹ 283.69	₹ 12.06	11M
Lucknow	12.51	₹ 147.18	₹ 11.76	9M
Visakhapatnam	22.55	₹ 282.67	₹ 12.53	8M
Indore	16.50	₹ 179.84	₹ 10.90	8M
Surat	11.00	₹ 117.27	₹ 10.66	6M
Mysore	16.50	₹ 249.71	₹ 15.14	4M
Vadodara	11.52	₹ 118.57	₹ 10.29	4M
Coimbatore	14.98	₹ 166.98	₹ 11.15	4M
Total	19.13	₹ 254.02	₹ 13.28	108M

Performance Analysis



City Name

All

Months Name

All

Day Type

All



Clear all slicers

0 - 10 Km = Short
10- 25 Km = Medium
25- 45 Km = Long

Analysis Base On
6 Months
Jan To June

Max Trip Distance = 45
Min Trip Distance = 5
(In Km)



238K

Total Passengers

177K

Total New Passengers

61K

Total Repeat Passengers

25.73%

Repeat Passenger Rate

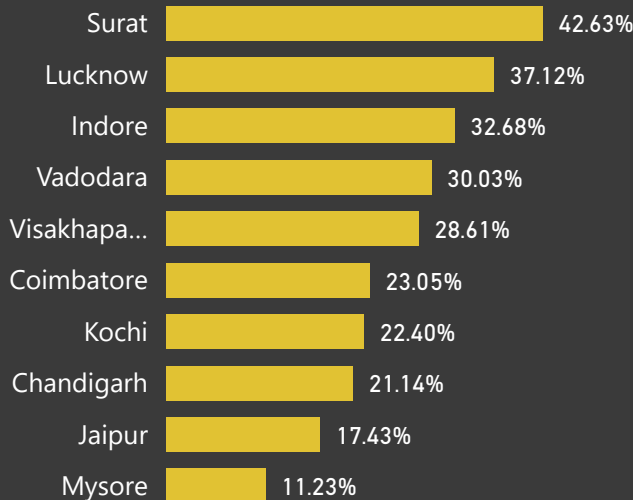
7.66

Avg Passenger Rating

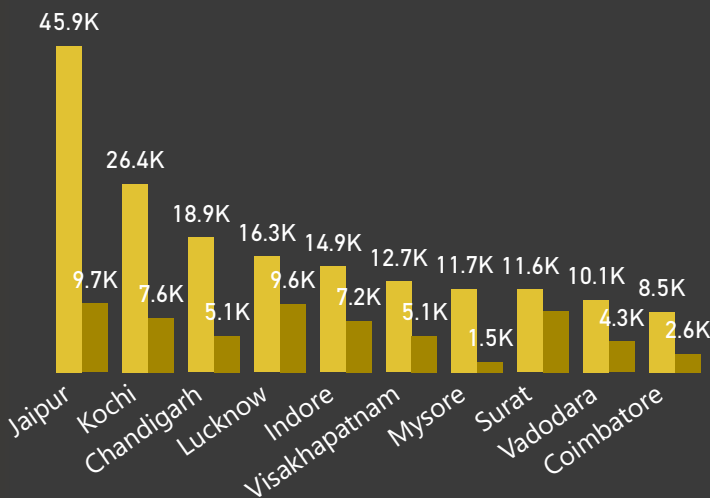
7.83

Avg Driver Rating

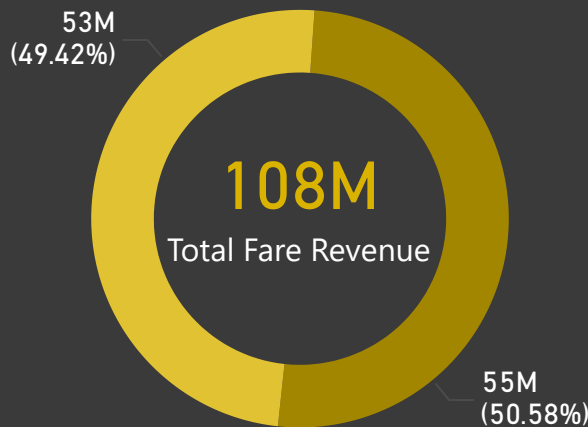
Repeat Passenger Rate By City



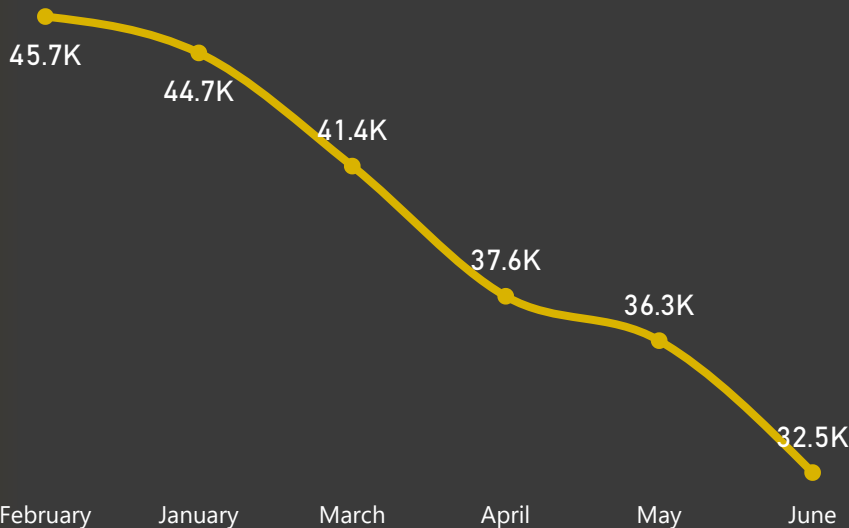
total New passenger total repeat passenger



repeated new



Passenger By Months



City Name	10-Trips	2-Trips	3-Trips	4-Trips	5-Trips	6-Trips	7-Trips	8-Trips	9-Trips
Chandigarh	1.79%	32.31%	19.25%	15.74%	12.21%	7.42%	5.48%	3.47%	2.33%
Coimbatore	1.22%	11.21%	14.82%	15.56%	20.62%	17.64%	10.47%	6.15%	2.31%
Indore	1.51%	34.34%	22.69%	13.40%	10.34%	6.85%	5.24%	3.26%	2.38%
Jaipur	0.97%	50.14%	20.73%	12.12%	6.29%	4.13%	2.52%	1.90%	1.20%
Kochi	0.81%	47.67%	24.35%	11.81%	6.48%	3.91%	2.11%	1.65%	1.21%
Lucknow	1.10%	9.66%	14.77%	16.20%	18.42%	20.18%	11.33%	6.43%	1.91%
Mysore	0.47%	48.75%	24.44%	12.73%	5.82%	4.06%	1.76%	1.42%	0.54%
Surat	1.35%	9.76%	14.26%	16.55%	19.75%	18.45%	11.89%	6.24%	1.74%
Vadodara	1.61%	9.87%	14.17%	16.52%	18.06%	19.08%	12.86%	5.78%	2.05%
Visakhapatnam	0.92%	51.25%	24.96%	9.98%	5.44%	3.19%	1.98%	1.39%	0.88%