



# HOSPITAL EMERGENCY ROOM DASHBOARD

Year

2024

Month

Feb

MONTHLY VIEW Feb 2024

Menu

Monthly View

Consolidated View

Patient Details

Developed By Adarsh

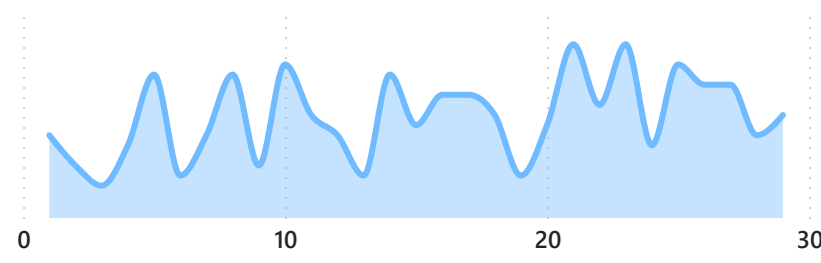
Get Data

For Any Queries



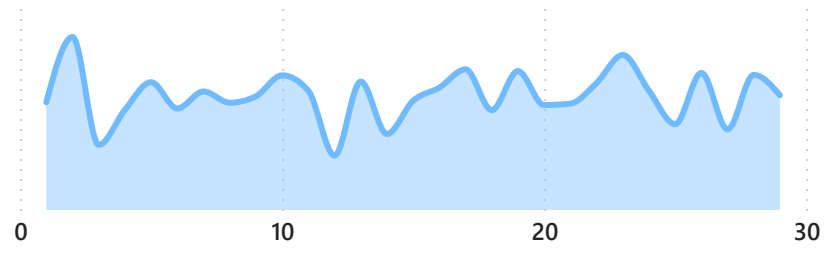
No. of Patients

431



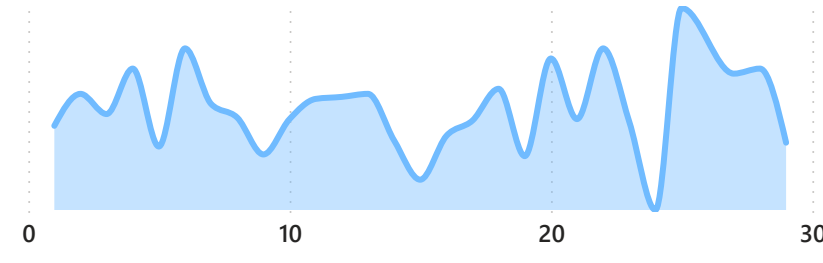
Avg. Wait Time

36.7 Min



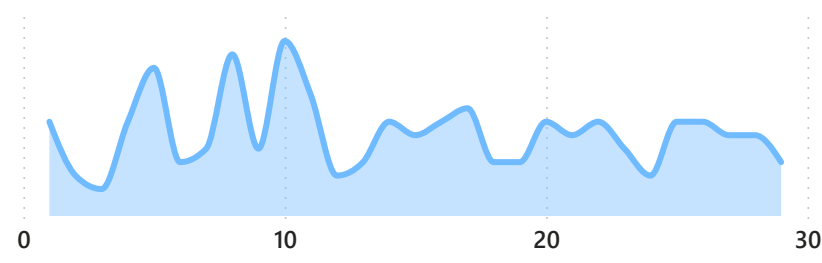
Patient Satisfaction Score

4.72



No of Patients Referred

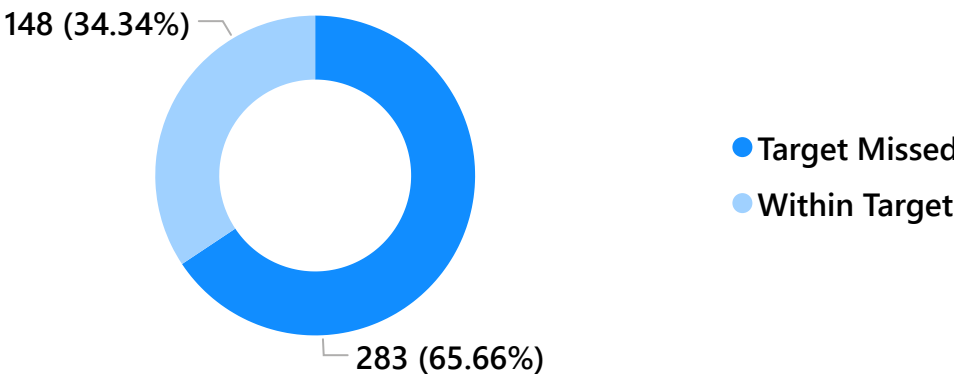
179



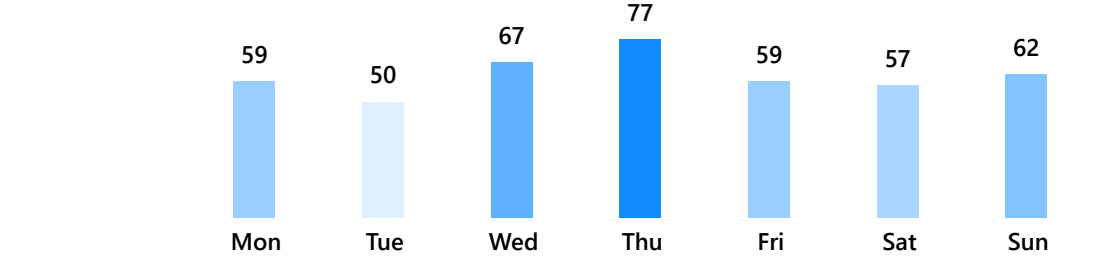
Patient Admission Status

Admission Status	Patients	% of Total
Admitted	224	51.97%
Not Admitted	207	48.03%

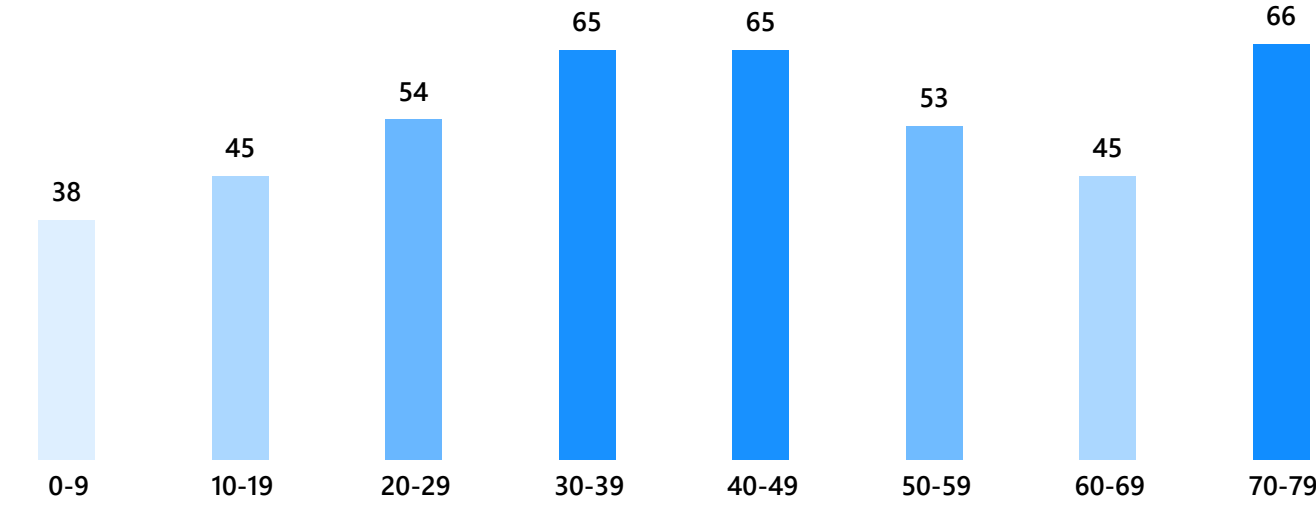
% of Patients seen within 30 min



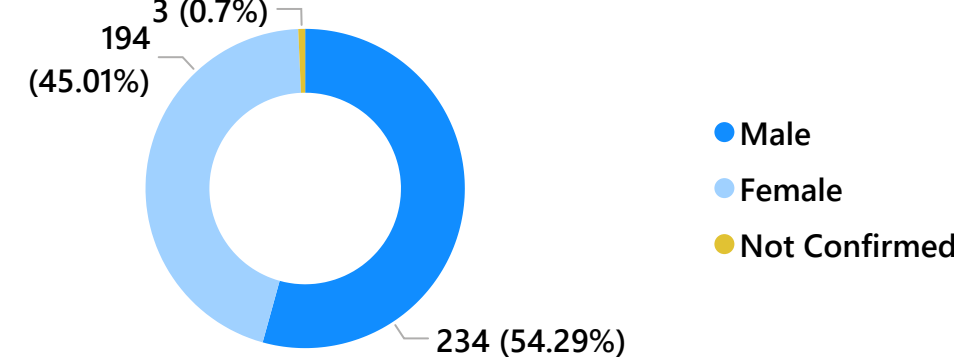
No of Patients by Day and Hour



No of Patients by Age Group

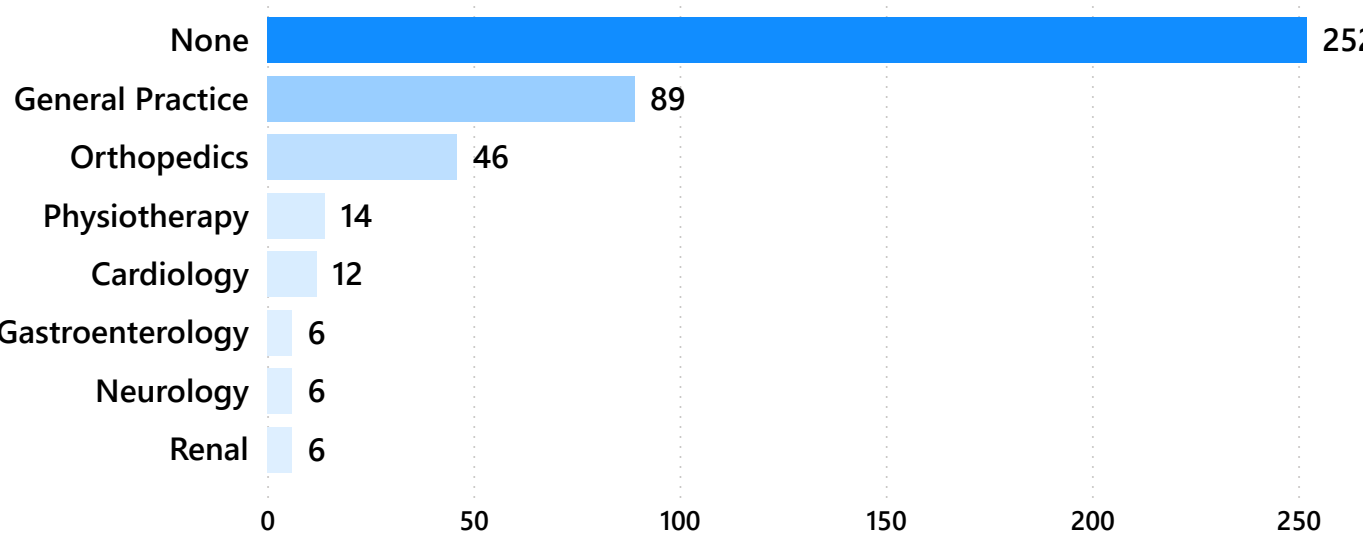


% of Patients seen within 30 min

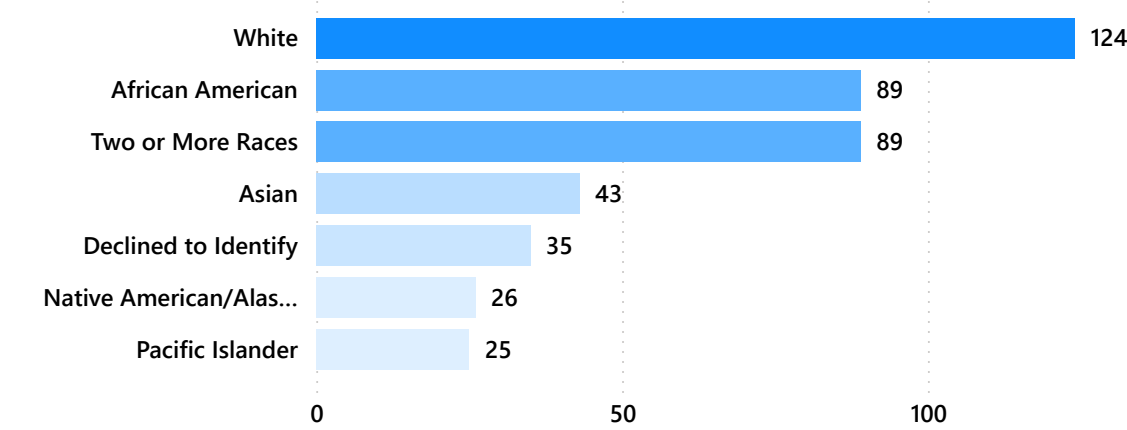


Hours	Mon	Tue	Wed	Thu	Fri	Sat	Sun
00-02	7	3	6	6	4	2	5
03-04	6	4	5	6	5	3	
05-06	3	7	5	4	7	5	6
07-08	6	5	2	7	2	6	2
09-10	5	3	6	9	2	10	3
11-12	8	5	5	3	7	9	8
13-14	6	5	8	6	4	1	6
15-16	3	1	5	5	3	4	10
17-18	2	5	7	10	6	4	3
19-20	8	2	4	6	5	2	4
21-22	3	5	6	5	8	5	7
23-24	2	5	8	10	6	6	8

No of Patients by Department Referral



No of Patients by Patient Race





# HOSPITAL EMERGENCY ROOM DASHBOARD

CONSOLIDATED VIEW Apr 2023

4/1/2023

10/30/2024

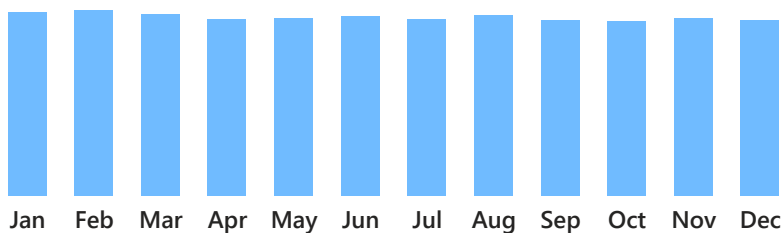
No. of Patients

9216



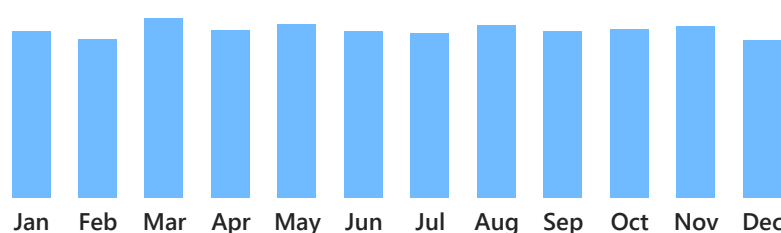
Avg. Wait Time

35.3 Min



Patient Satisfaction Score

4.99



No of Patients Referred

3816

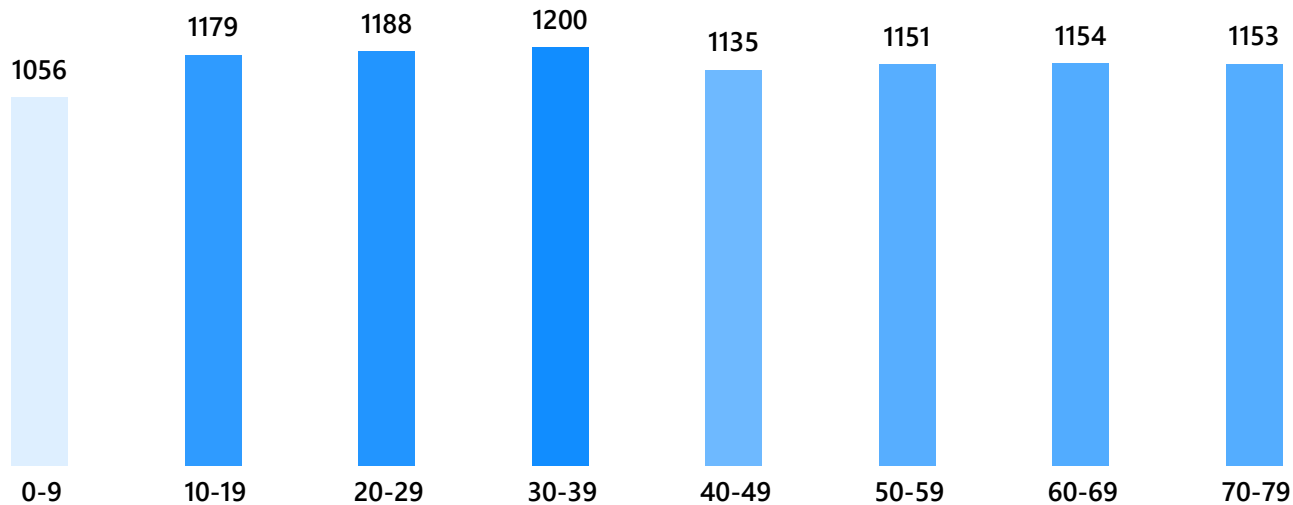


Patient Admission Status

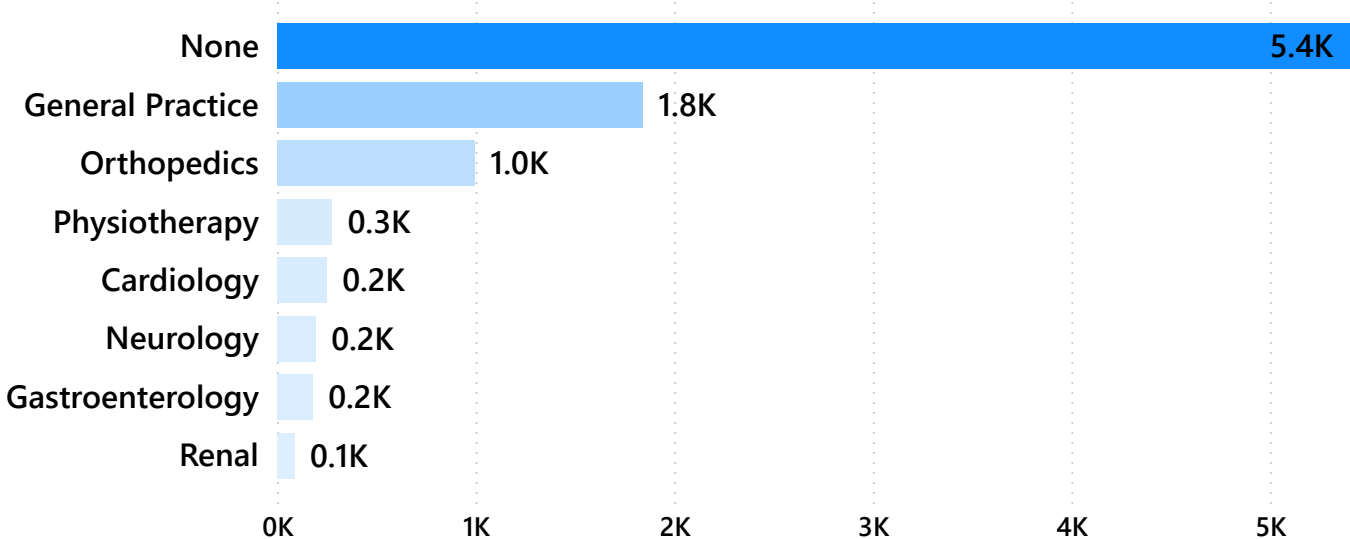
Admission Status Patients % of Total

Admitted	4612	50.04%	<div></div>
Not Admitted	4604	49.96%	<div></div>

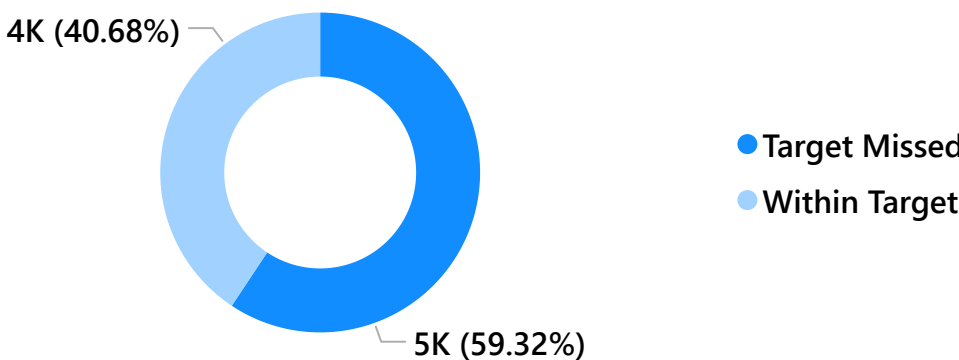
No of Patients by Age Group



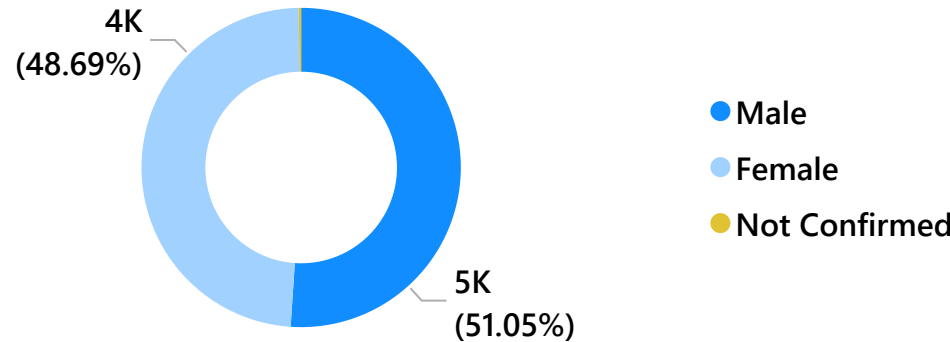
No of Patients by Department Referral



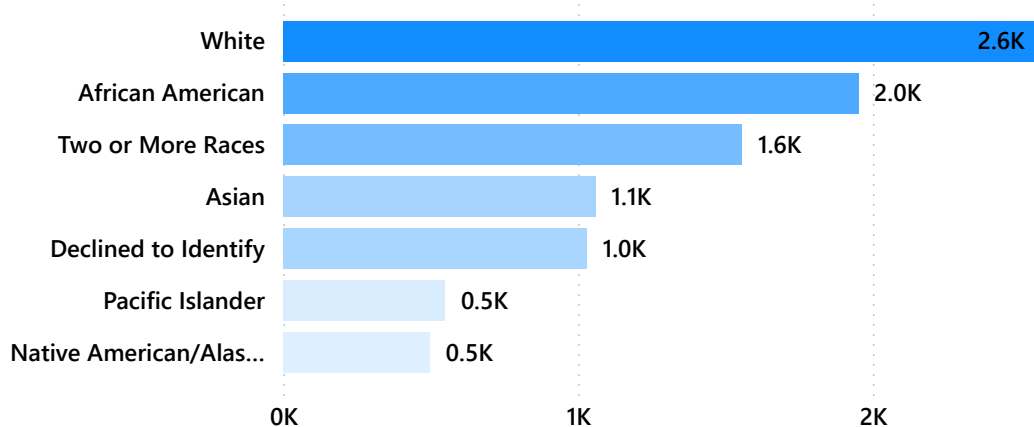
% of Patients seen within 30 min



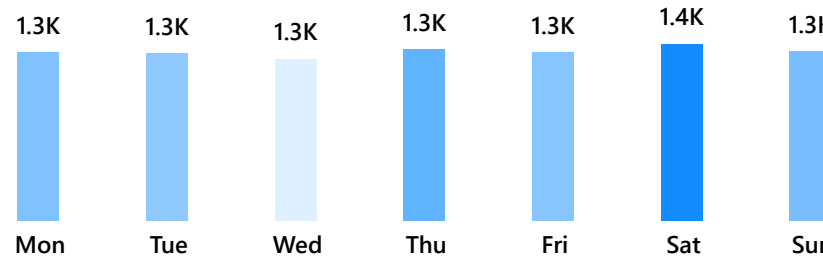
% of Patients seen within 30 min



No of Patients by Patient Race



No of Patients by Day and Hour



Hours	Mon	Tue	Wed	Thu	Fri	Sat	Sun
00-02	114	107	102	106	113	118	118
03-04	111	107	104	100	113	128	98
05-06	125	122	104	104	98	114	110
07-08	84	123	111	124	127	102	119
09-10	116	112	107	113	102	124	100
11-12	107	106	98	111	122	109	99
13-14	115	107	117	105	107	123	102
15-16	99	94	117	111	102	110	129
17-18	104	116	102	121	98	99	97
19-20	123	84	94	105	124	113	110
21-22	110	105	97	116	89	110	121
23-24	106	122	107	116	115	127	115



# HOSPITAL EMERGENCY ROOM DASHBOARD

4/1/2023



10/30/2024



## PATIENT DETAILS

Apr 2023

Patient Id	Full Name	Patient Gender	Sum of Patient Age	Patient Admin Date	Patient Race	Sum of Patient Waittime	Department Referral	Admission Status
100-04-3993	M St Ange	Female	29	04-Apr-23	White	16	None	Not Admitted
100-17-5081	V Flicker	Male	67	14-Jan-24	African American	60	None	Not Admitted
100-21-9648	W Marran	Female	39	17-Jan-24	Pacific Islander	22	None	Admitted
100-34-6753	B Paulus	Male	43	13-May-24	Pacific Islander	25	General Practice	Admitted
100-34-9587	U Lamburn	Male	20	01-Apr-24	Declined to Identify	24	Neurology	Not Admitted
100-40-2709	O Cammack	Male	77	08-May-24	White	48	None	Not Admitted
100-66-0896	I Prickett	Male	2	26-Mar-24	African American	23	Orthopedics	Admitted
100-66-8222	F Mullane	Female	65	23-Dec-23	Asian	17	General Practice	Not Admitted
100-67-1276	S Hallbird	Male	55	03-Nov-23	White	11	Orthopedics	Admitted
100-70-0071	R Downham	Male	38	14-Jan-24	African American	57	None	Not Admitted
100-72-5705	N Dudny	Female	60	19-Jun-24	African American	45	None	Admitted
100-74-3943	M Hallard	Female	3	17-Sep-23	White	14	None	Admitted
100-74-5636	A Warwicker	Female	47	13-Aug-24	Declined to Identify	25	None	Not Admitted
100-79-0109	P Ulyatt	Female	19	27-Feb-24	Pacific Islander	36	Neurology	Admitted
100-81-9769	Y Moncaster	Male	28	09-Mar-24	White	59	None	Admitted
100-84-7203	K Ybarra	Female	37	13-Jun-23	White	55	None	Not Admitted
101-08-8798	L Willeson	Female	72	31-Jul-24	Two or More Races	48	None	Admitted
101-13-4808	V Gowdridge	Female	30	25-Apr-23	Declined to Identify	30	None	Admitted
101-35-3930	W Andreotti	Female	30	24-Jan-24	White	25	None	Admitted
101-35-7039	T Ganter	Male	26	08-Feb-24	White	56	General Practice	Admitted
101-38-5868	J Saddington	Male	14	08-Oct-24	White	20	None	Admitted
101-50-7359	D Sabey	Female	50	13-Oct-23	White	56	None	Admitted
101-56-3319	M Kilduff	Female	44	08-Oct-23	Asian	55	None	Admitted
101-60-5189	G Georger	Female	45	04-Aug-24	White	43	None	Not Admitted
101-63-3628	P Quest	Male	38	29-Jul-23	Two or More Races	53	None	Not Admitted
101-66-4553	R Odd	Female	14	30-Mar-24	Two or More Races	57	General Practice	Admitted
101-85-4810	R McBoyle	Female	74	07-Aug-23	White	55	None	Admitted
Total			367305			324955		