

KILLA DATA DASHBOARD

TOTAL TRANSACTION AMOUNT

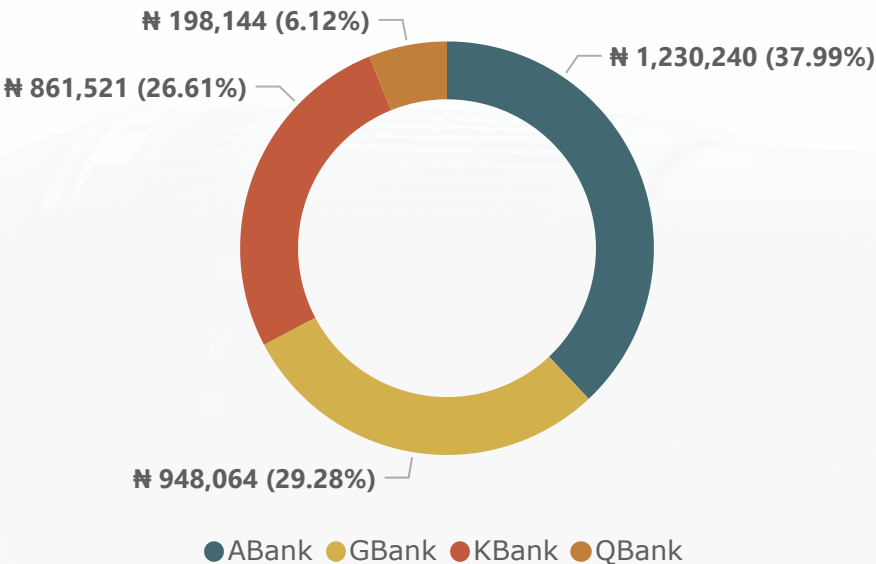
₦ 3,237,969

PREDOMINANT YEAR OF BIRTH

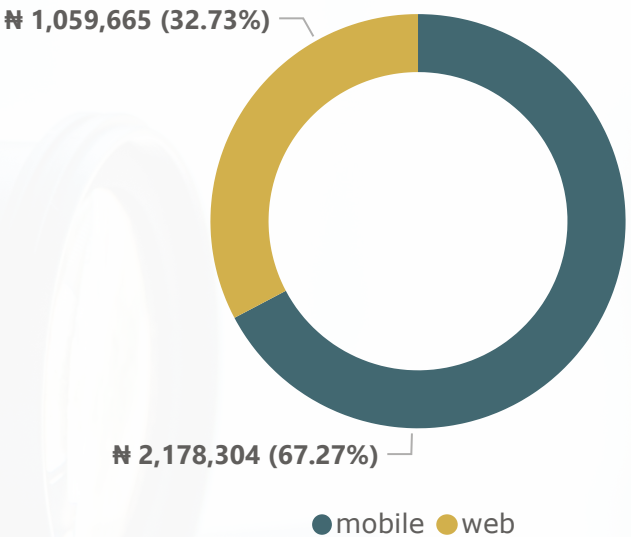
YEAR OF BIRTH COUNT

1992	6
1980	5
1976	4
1989	4
1981	3
1993	3
1999	3
2000	3

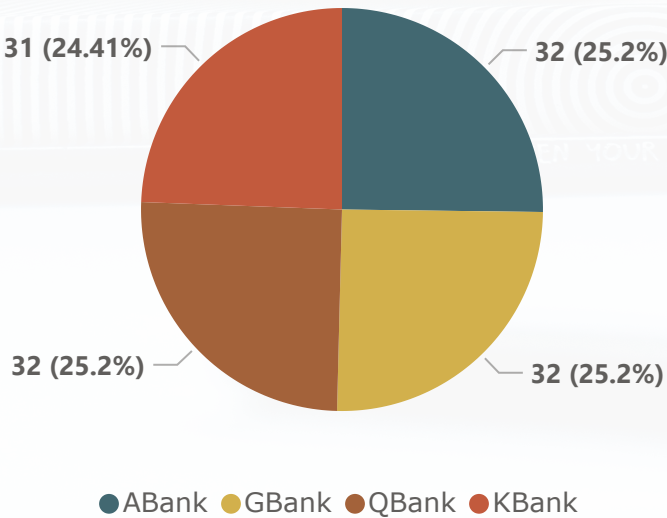
BANK TRANSACTION BY AMOUNT (%)



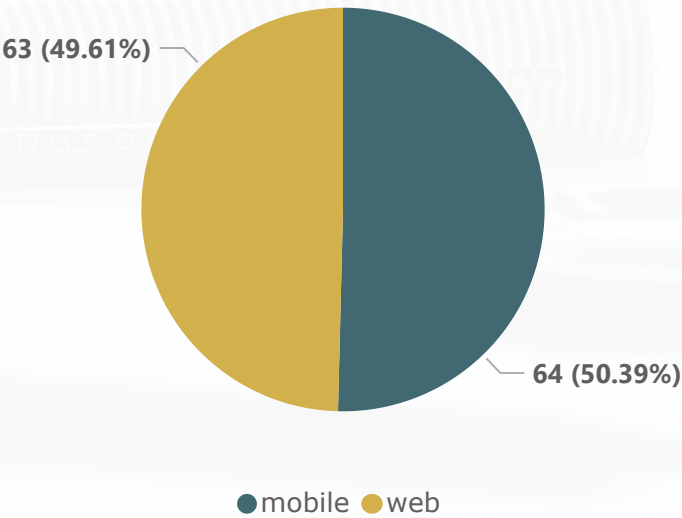
CHANNEL DISTRIBUTION BY AMOUNT (%)



BANK TRANSACTION COUNT (%)



CHANNEL DISTRIBUTION COUNT (%)



- 1. Top 5 predominant age in the dataset are 28 (1992), 40 (1980), 44 (1976), 31(1989) followed by ties between 1981, 93, 99 and 2000.
- 2. Bank with the largest share of transactions is ABANK. Judging by transaction amount. By transaction count we have A,G and Q bank taking top spot.