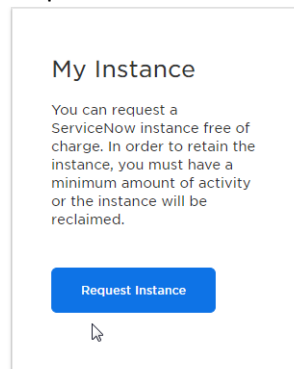




How to obtain a free Instance

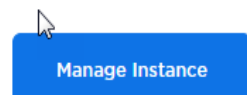
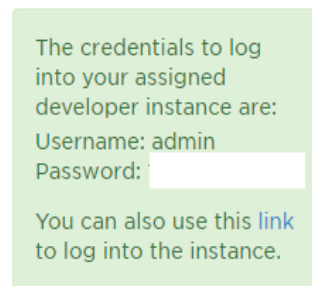
Preparation before class starts:

- a. Register at: <https://developer.servicenow.com/app.do#!/home> (Madrid Version is preferred)
- b. Request an Instance after you register. The Instance is your personal playground



- c. Get your credentials and log into your instance

My Instance



- d. After you have successfully logged into your instance, activate the Project Portfolio Suite with Financials plugin
 - i. System Definitions > Plugin > Project Portfolio Suite with Financials
 - ii. Click on Install and check the box for Demo Data (to activate the plugin and load demo data). It might take a while to load all the components