

# Magento 2 - Abandoned Cart Reminder

---

License **MPL 2.0**

A module which sends reminder email to customer upon cart abandonment after certain time has passed. User can configure cart abandonment duration in the module configuration as well as view the logs for reminder emails sent in the provided grid in REPORTS menu.

By default, module only sends reminder email to those emails that has given opt-in consent in newsletter entity. This option is configurable in the module configuration, to bypass consented option and send email to all emails irrelevant to consent.

Email template is editable, it can be edited in admin backOffice menu item MARKETING -> Email Templates -> Add New Template -> Load Default Template -> 'AQ Abandoned Carts: Reminder Email'. Newly created template can be used for sending Abandoned Cart reminders by mapping it in module's configuration.

## Requirements

---

- Magento 2.3+
- Magento module(s) dependency
  - Sales
  - Config
  - Quote
  - Catalog
  - Store
- Adeelq core module

## Installation

---

It is recommended to use [composer](#) to install the module.


```
composer require adeelq/magento2-abandoned-cart-reminder
```



If you do not use composer, ensure that you also load any dependencies that this module has.

## Screenshots

### Configuration page



DASHBOARD

SALES

CATALOG


CUSTOMERS

MARKETING

CONTENT

REPORTS

STORES



## Configuration

Scope: Default Config ?

Save Config

ADEELQ ^

Abandoned Carts - Configuration

APSYS ONE v

GENERAL v

CATALOG v

SECURITY v

### Abandoned Cart

Abandoned After

[store view]

1 Hour

Send reminder email after a cart has been inactive for selected amount of time.

Send If Consented?

[store view]

Yes

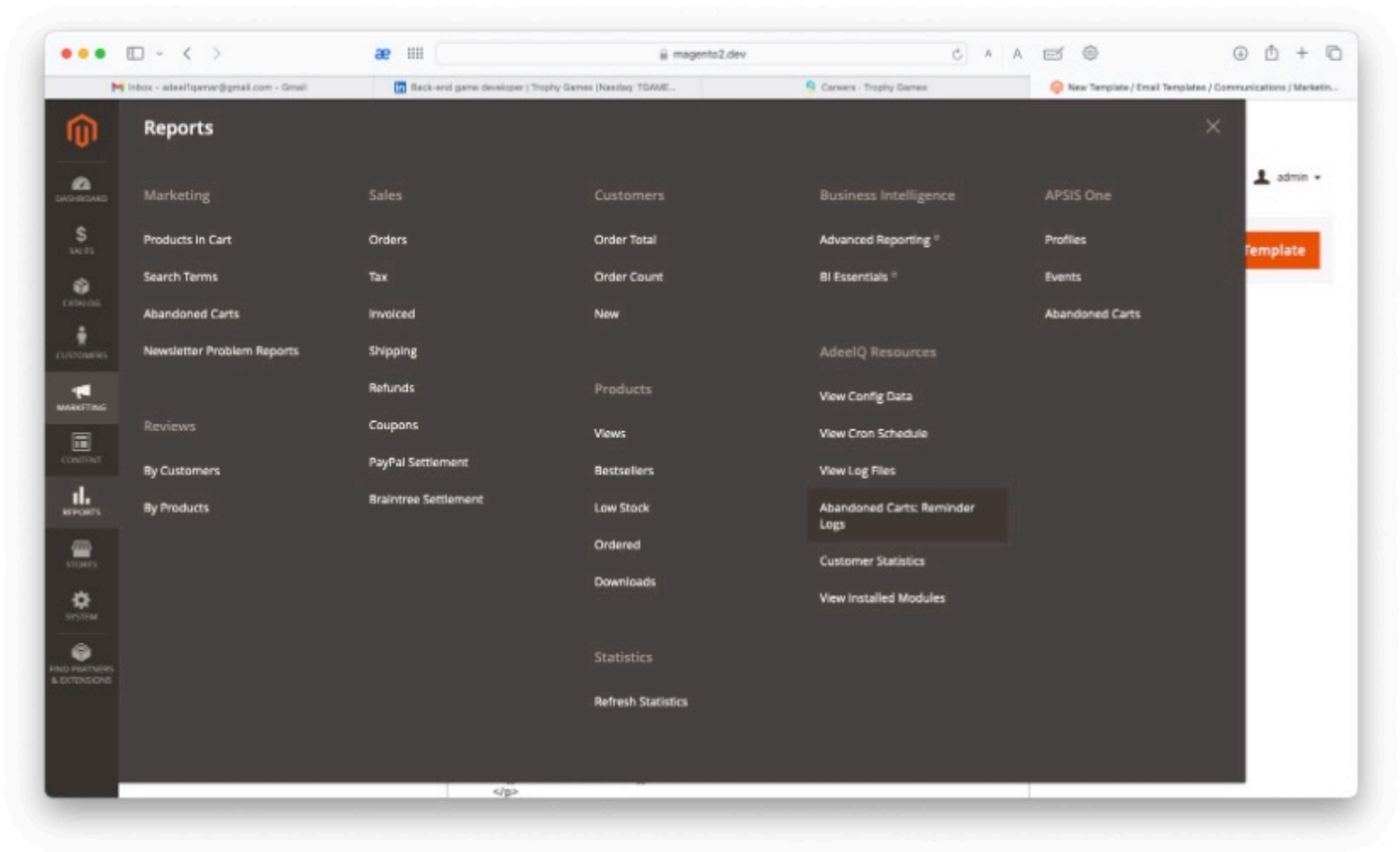
Select **No** to send reminder to all emails irrelevant to consent. **Yes** option checks if shopping cart email has Subscribed consent in Newsletter Subscriber.

Email Template

[store view]

AQ Abandoned Carts: Reminder Email (Edit)

Menu



Grid page

DASHBOARD

SALES

CATALOG

CUSTOMERS

MARKETING

CONTENT

# Abandoned Carts: Reminder Logs

1

admin

Filters

Default View

Columns

20

per page

<


1

of 1

>

Row Id	↑	Store	Cart Id	Customer Id	Email	Email Sent?	Created At
2		Default Store View	10	201	customer@example.com	Yes	Feb 27, 2024 9:42:22 AM
1		Default Store View	12	0	guest@example.com	Yes	Feb 26, 2024 3:24:49 PM

## Edit email template



DASHBOARD

SALES

CATALOG

CUSTOMERS

MARKETING

CONTENT

REPORTS

STORES

SYSTEM

FIND PARTNERS & EXTENSIONS

### New Template

[← Back](#) [Reset](#) [Convert to Plain Text](#) [Preview Template](#) [Save Template](#)

#### Load Default Template

Template \* 

Abandoned Cart Reminder

Load Template

#### Template Information

Currently Used For 

Stores -> [Configuration](#) -> [Abandoned Cart Reminder: Configuration](#) -> Abandoned Cart -> Email Template (Default Config)

Template Name \*

Template Subject \* 

{{trans "Your %store\_name shopping cart" store\_name=\$store\_name}}

Insert Variable...

Template Content \* 

```
{{template config_path="design/email/header_template"}}  
  
<table>  
  <tr class="email-intro">  
    <td>  
      <p class="greeting">  
        {{trans "Dear customer"}}  
      </p>  
      <p>  
        {{trans "Thank you for visiting our store %store_name." store_name=$store_name |raw}}  
        {{trans 'Did you forget to complete your purchase? You can always reach us for help at <a href="mailto:%store_email">%store_email</a>.' store_email=$store_email |raw}}  
      </p>  
    </td>  
  </tr>  
  <tr class="email-summary">  
    <td>
```

Template Styles

Example abandoned cart reminder email

From CustomerSupport <support@example.com>  
Subject **Your Default Store View shopping cart**  
To adeel1qamar@gmail.com

Show headers ▼

HTML

Plain text

Source



Dear customer

Thank you for visiting our store Default Store View. Did you forget to complete your purchase? You can always reach us for help at [support@example.com](mailto:support@example.com).

Your cart contains 3 products.

Click on following link to [go back to cart](#).

Items	Qty	Price
<b>Push It Messenger Bag</b> SKU: 24-WB04	1	SEK32.51
<b>Fusion Backpack</b> SKU: 24-MB02	1	SEK42.63
<b>Hero Hoodie</b> SKU: MH07-M-Gray	1	SEK45.90

# How to test the Abandoned Cart Reminder module?

---

## PREREQUISITES

- **Cron.** Make sure Magento cron is setup.
- **Store Info.** Make sure store name and support email is setup.
- **Module Configurations.** Either use default values provided by the module or modify them and then proceed to test. Read below for more detailed explanation for each configuration.

Module configurations can be accessed from admin backOffice menu item

**STORES -> Configurations -> ADEELQ -> Abandoned Cart Reminder - Configuration**

- Default value for module config **Abandoned After** (cart abandonment) is set to 1 hour. This can be changed to as low as 15 minutes and as high as 24 hours.
- Default value for module config **Send If Consented** is set to YES. This is in compliance with EU GDPR rules. It can be changed to NO to send to all emails.
- Default value for module config **Email Template** is set to unedited default template. This can be changed to other edited versions of default template.

---

## STEPS TO PERFORM

1. Make sure all prerequisites are met.
2. Proceed to shop front page.
3. Create a customer account.
4. This step is needed only if **Send If Consented** config is set to **YES**.
  - Login to customer account page and subscribe to Newsletter.
5. Add one or more products to the cart.
6. Either close the browser tab/window or logout from customer account.
7. Wait for cart to become abandoned as per configured duration set in **Abandoned After** config.
8. Once the cart abandonment duration has passed and cart has been identified as abandoned
  - You should receive a abandoned cart reminder email.
  - A log entry should not exist in **Abandoned Carts: Reminder Logs** report.