

Year

1994

1995

1996

BasePolicy

All Perils

Collision

Liability

Total Claims 15,420

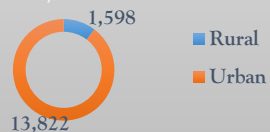
Policy Type
9

CLAIMS ANALYSIS DASHBOARD

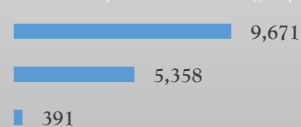
Valid Claims 14,497

Fraudulent Claims
923

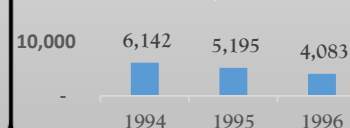
Claims by Accident Area



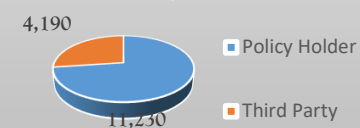
Claims by Vehicle Category



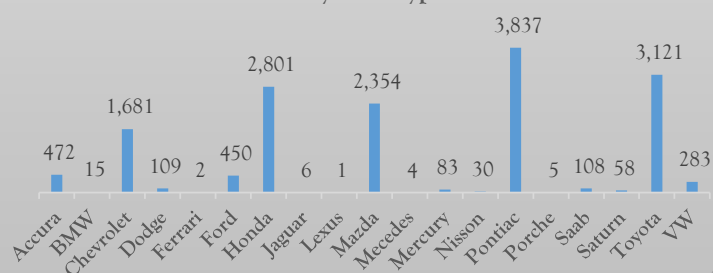
Claims by Year



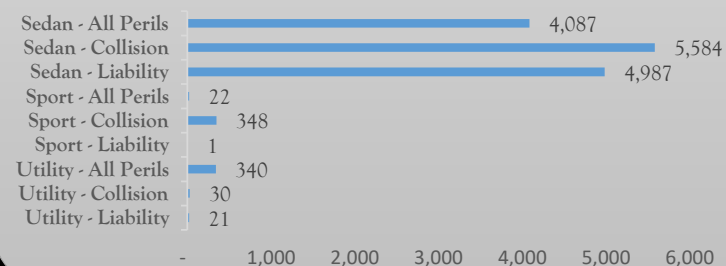
Claims by Fault



Claims by Car Type



Claims by Policy Type



Claims by Month

