



**Distributions****order\_amount****total\_items****Quantiles**

100.0%	maximum	704000
99.5%		77175
97.5%		760
90.0%		531
75.0%	quartile	390
50.0%	median	284
25.0%	quartile	163
10.0%		133
2.5%		114
0.5%		94
0.0%	minimum	90

**Quantiles**


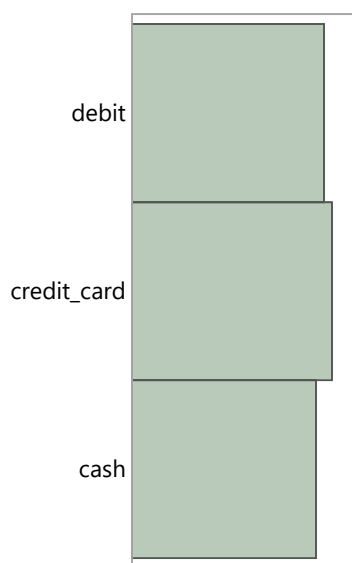
100.0%	maximum	2000
99.5%		6
97.5%		4
90.0%		3
75.0%	quartile	3
50.0%	median	2
25.0%	quartile	1
10.0%		1
2.5%		1
0.5%		1
0.0%	minimum	1

**Summary Statistics**

Mean	3145.128
Std Dev	41282.539
Std Err Mean	583.82327
Upper 95% Mean	4289.6777
Lower 95% Mean	2000.5783
N	5000
N Missing	0
Minimum	90
Maximum	704000
Median	284
Range	703910
Interquartile Range	227

**Summary Statistics**

Mean	8.7872
Std Dev	116.32032
Std Err Mean	1.6450177
Upper 95% Mean	12.012156
Lower 95% Mean	5.5622437
N	5000
N Missing	0
Minimum	1
Maximum	2000
Median	2
Range	1999
Interquartile Range	2

**Distributions****ASV\_perOrder****payment\_method****Quantiles**

100.0%	maximum	25725
99.5%		25725
97.5%		201
90.0%		181
75.0%	quartile	169
50.0%	median	153
25.0%	quartile	133
10.0%		118
2.5%		101
0.5%		90
0.0%	minimum	90

**Frequencies**

Level	Count	Prob
cash	1594	0.31880
credit_card	1735	0.34700
debit	1671	0.33420
Total	5000	1.00000
N Missing	0	
3 Levels		

**Summary Statistics**

Mean	387.7428
Std Dev	2441.9637
Std Err Mean	34.534582
Upper 95% Mean	455.44573
Lower 95% Mean	320.03987
N	5000
N Missing	0
Minimum	90
Maximum	25725
Median	153
Range	25635
Interquartile Range	36