

# Klinik Pintar

## Regression Test

CRProject Code

### Automation Test Execution Document

Prepared By Automation Team

2023-03-10

#### COPYRIGHT NOTICE

##### Copyright © (2020)

All right reserved. This material is confidential and proprietary to <NAME> and no part of this material should be reproduced, published in any form by any means, electronic or mechanical including photocopy or any information storage or retrieval system nor should the material be disclosed to third parties without the express written authorization of <NAME>.

## Automation Test Execution Document

Project No	Project Code	Tester	Automation Team
Project Type	CR/IR/MR	Start Date	10 Mar 2023 16:09:56,566
Short	Automation Test Execution Document	End Date	10 Mar 2023 16:10:59,023
Description			

The information in this document has been duly reviewed and agreed by the following representatives of each party, continue to the next step.

Tester/Developer	Test Manager	Testing Group Head
<u>Automation Team 1</u>	_____	_____
<u>Automation Team 2</u>		
Development Manager	Requirement Manager/Business Analyst	Project Manager
_____	_____	_____

## Automation Test Execution Document

Project No	Project Code	Tester	Automation Team
Project Type	CR / IR / MR	Start Date	10 Mar 2023 16:09:56,566
Short	Automation Test Execution Document	End Date	10 Mar 2023 16:10:59,023
Description			

## Table of Content

Table of Content .....	3
1. Short Description .....	4
2. Business/System Requirements .....	4
3. System Impacted .....	4
4. System Changes .....	4
Document Summary .....	5
Document Attributes .....	6
TCSN001 .....	7
1. Mengisi Username dan Password .....	7
2. Berhasil Melakukan Login .....	8
3. Berhasil Membuka Menu Rawat Jalan .....	8
4. Berhasil Membuka Sub Menu Semua Status .....	9
5. Menampilkan Filter Berdasarkan Nama Pasien, Dokter atau MRN .....	9
TCSN002 .....	10
1. Menampilkan Filter Berdasarkan No Rujukan atau No Voucher .....	10
2. Berhasil Melakukan Logout .....	11

## Automation Test Execution Document

Project No	Project Code	Tester	Automation Team
Project Type	CR/IR/MR	Start Date	10 Mar 2023 16:09:56,566
Short Description	Automation Test Execution Document	End Date	10 Mar 2023 16:10:59,023

### 1. Short Description

### 2. Business/System Requirements

N/A

### 3. System Impacted

N/A

### 4. System Changes

N/A

## Automation Test Execution Document

Project No	Project Code	Tester	Automation Team
Project Type	CR/IR/MR	Start Date	10 Mar 2023 16:09:56,566
Short	Automation Test Execution Document	End Date	10 Mar 2023 16:10:59,023
Description			

### Document Summary

Total Passed	Total Failed	Total Done	Total
2	0	0	2

TC ID	Scenario Name	Test Case	Procedure/Test Step	Status
TCSN001	User Melakukan Filter Berdasarkan MRN, pasien, dokter atau kode poli	Menampilkan semua data berdasarkan filter MRN, pasien, dokter, atau kode poli	1. Mengisi Username dan Password	Done
			2. Berhasil Melakukan Login	Passed
			3. Berhasil Membuka Menu Rawat Jalan	Passed
			4. Berhasil Membuka Sub Menu Semua Status	Passed
			5. Menampilkan Filter Berdasarkan Nama Pasien, Dokter atau MRN	Passed
TCSN002	User Melakukan Filter Berdasarkan no rujukan atau no voucher	Menampilkan semua data berdasarkan no rujukan atau no voucher	1. Menampilkan Filter Berdasarkan No Rujukan atau No Voucher	Passed
			2. Berhasil Melakukan Logout	Passed

## Automation Test Execution Document

Project No	Project Code	Tester	Automation Team
Project Type	CR/IR/MR	Start Date	10 Mar 2023 16:09:56,566
Short	Automation Test Execution Document	End Date	10 Mar 2023 16:10:59,023
Description			

## Document Attributes

Key	Value
UFT Version	2021 R1
Report Library	Lib_Report.vbs
Global Library	Lib_GlobalFunction.qfl

## Automation Test Execution Document

Project No	Project Code	Tester	Automation Team
Project Type	CR/IR/MR	Start Date	10 Mar 2023 16:09:56,566
Short	Automation Test Execution Document	End Date	10 Mar 2023 16:10:59,023
Description			

## TCSN001

### Use Case Description

User Melakukan Filter Berdasarkan MRN, pasien, dokter atau kode poli

### Scenario Description

Menampilkan semua data berdasarkan filter MRN, pasien, dokter, atau kode poli

### Preparations


01.

### Exit Criteria

User berhasil melakukan filter data berdasarkan MRN, pasien, dokter atau kode poli

### Test Steps

#### 1. Mengisi Username dan Password



Masuk ke akun Anda

Email / Username

Password


 [Lihat](#)

[Masuk](#)

[Lupa password?](#)

[Ketentuan Penggunaan](#) | [Kebijakan Privasi](#)

Google Translate

[>](#)

**BARU! Extra Support - Dukungan tambahan untuk klinik Anda**

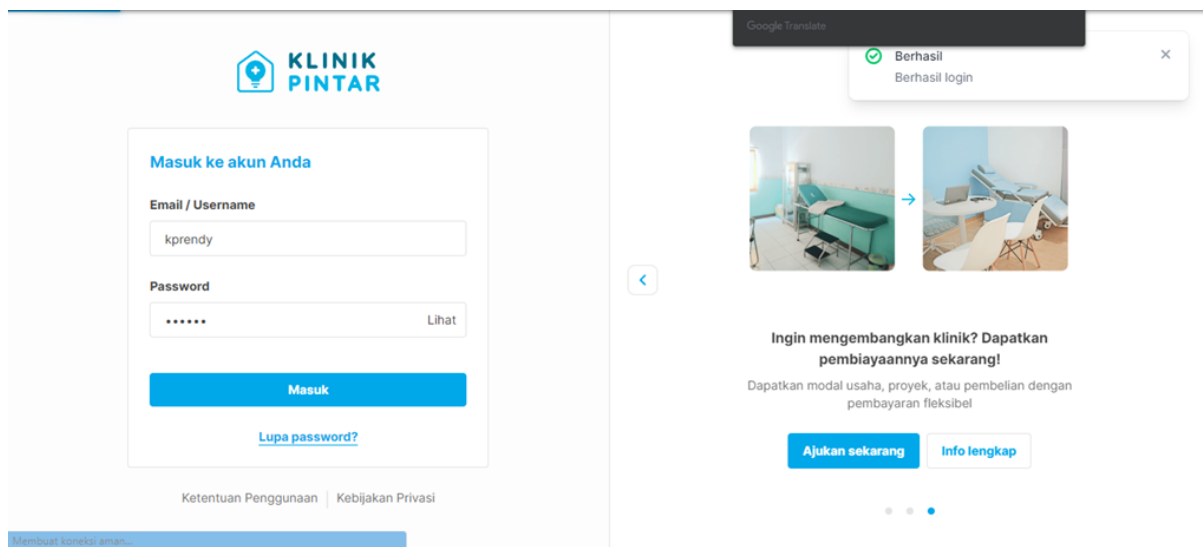
Siap membantu mulai dari training online, training offline hingga bridging sistem

[Hubungi kami](#) [Info lengkap](#)

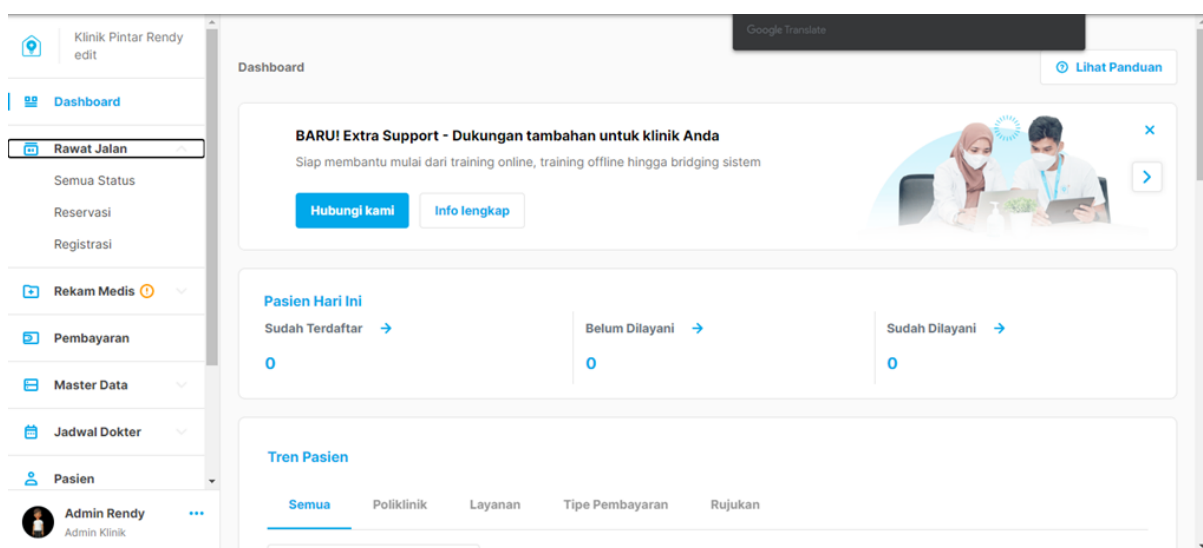
## Automation Test Execution Document

Project No	Project Code	Tester	Automation Team
Project Type	CR-IR-MR	Start Date	10 Mar 2023 16:09:56,566
Short	Automation Test Execution Document	End Date	10 Mar 2023 16:10:59,023
Description			

### 2. Berhasil Melakukan Login



### 3. Berhasil Membuka Menu Rawat Jalan





## Automation Test Execution Document

Project No	Project Code	Tester	Automation Team
Project Type	CR/IR/MR	Start Date	10 Mar 2023 16:09:56,566
Short Description	Automation Test Execution Document	End Date	10 Mar 2023 16:10:59,023

### 4. Berhasil Membuka Sub Menu Semua Status

The screenshot shows the Klinik Pintar Rendy dashboard. The left sidebar contains a menu with 'Dashboard' selected. The main content area displays a dashboard with a promotional banner at the top, followed by a section titled 'Pasien Hari Ini' (Today's Patients) showing counts for 'Sudah Terdaftar' (Registered), 'Belum Dilayani' (Not Served), and 'Sudah Dilayani' (Served). Below this is a 'Tren Pasien' (Patient Trend) section with tabs for 'Semua' (All), 'Poliklinik', 'Layanan', 'Tipe Pembayaran', and 'Rujukan'. The 'Semua' tab is active, showing a bar chart. The bottom of the dashboard shows the user 'Admin Rendy' and a URL: 'https://os.staging.klinikpintar.id/appointment/all'.

### 5. Menampilkan Filter Berdasarkan Nama Pasien, Dokter atau MRN

The screenshot shows the Klinik Pintar Rendy dashboard with the 'Rawat Jalan' > 'Semua Status' sub-menu selected. The dashboard includes filters for 'Tipe Pembayaran' (Payment Type), 'Poliklinik', and 'Dokter'. A '+ Reservasi' (Reserve) button is visible. The main content area displays a table of patient appointments. The table has columns for 'WAKTU KONSUL' (Consultation Time), 'ANTRIAN (SLOT)' (Queue (Slot)), 'PASIEN' (Patient), 'POLI' (Clinic), 'DOKTER' (Doctor), and 'STATUS'. The table lists three appointments: one on 13 Mar 2023, one on 23 Nov 2022, and one on 22 Nov 2022. The bottom of the dashboard shows the user 'Admin Rendy' and a 'Bantuan' (Help) button.

WAKTU KONSUL	ANTRIAN (SLOT)	PASIEN	POLI	DOKTER	STATUS
13 Mar 2023 00:00-03:30	(00:16)	Pasien sehat RNK000004 Pribadi	Telekonsultasi Spesialis via Video Call	dr. Alfi	Reservasi 9 Mar 2023, 21:45
23 Nov 2022 00:00-23:30	1 (00:20)	Pasien sehat RNK000004 Pribadi	Medical Check Up	dr. Alfi	Registrasi 23 Nov 2022, 09:20
22 Nov 2022 00:00-23:30	1 (00:30)	Pasien sehat RNK000004 Pribadi	Default Poly	dr. Hariadi Adha	Registrasi 22 Nov 2022, 09:51

## Automation Test Execution Document

Project No	Project Code	Tester	Automation Team
Project Type	CR-IR-MR	Start Date	10 Mar 2023 16:09:56,566
Short	Automation Test Execution Document	End Date	10 Mar 2023 16:10:59,023
Description			

## TCSN002

### Use Case Description

User Melakukan Filter Berdasarkan no rujukan atau no voucher

### Scenario Description

Menampilkan semua data berdasarkan no rujukan atau no voucher

### Preparations

01.

### Exit Criteria

User berhasil melakukan filter data berdasarkan no rujukan atau no voucher

### Test Steps


#### 1. Menampilkan Filter Berdasarkan No Rujukan atau No Voucher

The screenshot displays the 'Rawat Jalan' (Outpatient) section of the 'Klinik Pintar Rendy' application. The sidebar on the left contains navigation links: Dashboard, Rawat Jalan, Rekam Medis, Pembayaran, Master Data, Jadwal Dokter, and Pasien. The main content area shows a filter for 'Tipe Pembayaran' (Poliklinik) and 'Dokter'. Below this, there's a search bar with 'Semua Hari' and 'Pasien Sehat' selected, and a search button. The results table is empty, displaying 'Tidak ada data'. The bottom of the page shows the user 'Admin Rendy' and a 'Bantuan' (Help) button.

## Automation Test Execution Document

Project No	Project Code	Tester	Automation Team
Project Type	CR-IR-MR	Start Date	10 Mar 2023 16:09:56,566
Short	Automation Test Execution Document	End Date	10 Mar 2023 16:10:59,023
Description			

## 2. Berhasil Melakukan Logout



Masuk ke akun Anda

Email / Username

Password


 [Lihat](#)

[Masuk](#)

[Lupa password?](#)

[Ketentuan Penggunaan](#) | [Kebijakan Privasi](#)

Google Translate



**BARU! Extra Support - Dukungan tambahan untuk klinik Anda**

Siap membantu mulai dari training online, training offline hingga bridging sistem

[Hubungi kami](#) [Info lengkap](#)

[Bantuan](#)