

To I2C Oled or 1602





R2
4.7k Ω

R1
10k Ω




On/Off Switch



HX711 Front

To 2Kg load Cell YZC 133



HX711 Rear

To 3Kg load Cell YZC 133