

PIZZA SALES REPORT

JAN/15-DEC/15

pizza category

All

Order Date

All

BUSIEST DAYS & TIME

DAYS

Orders are **highest** on weekends ,**Friday/Saturday** evening

MONTHLY

There are **maximum** orders from month of **July** and **January**

SALES PERFORMANCE

CATEGORY

Classic Category Contributes to **maximum** sales & Total orders

SIZE

Large size pizza Contributes to **maximum** sales

817.86K

Total Revenue

38.31

Avg order value

49574

Total pizza sold

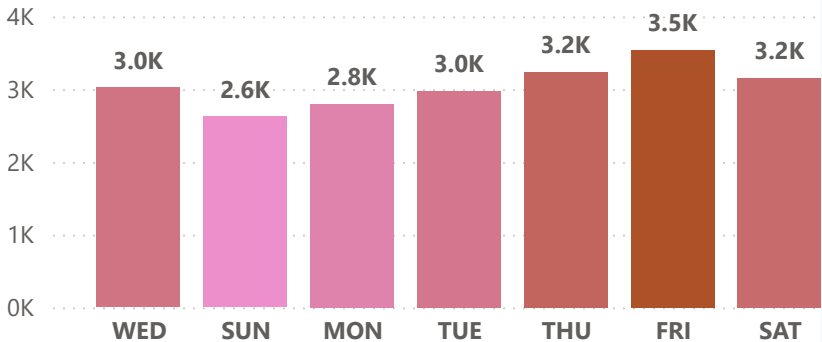
21350

Total Orders

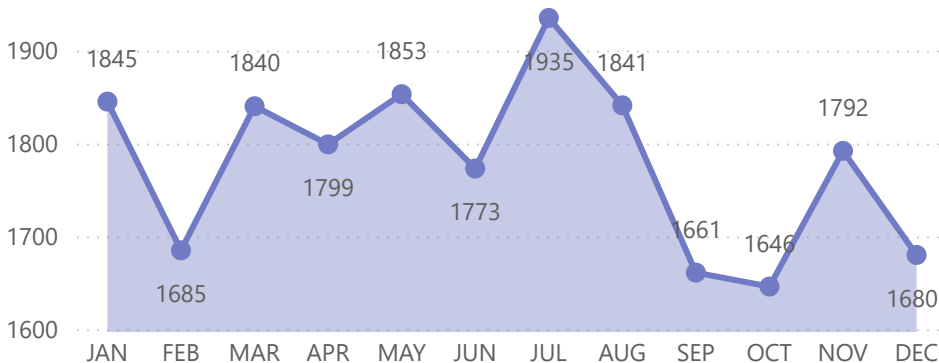
2.32

AVG Pizza per order

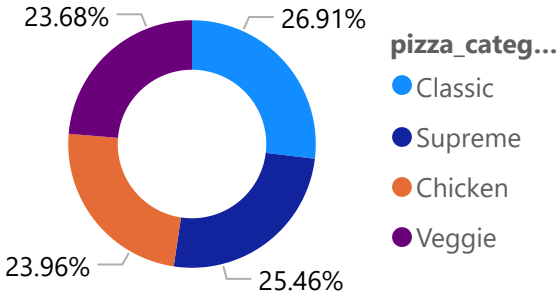
Total Orders by Order Day



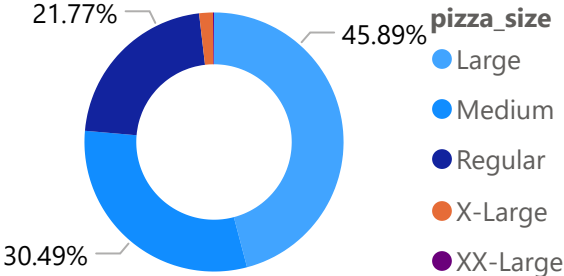
Monthly Trend for Total Orders



% of Sales by Pizza Category



% of Sales by Pizza Size



Total pizza sold by pizza_category

