

KANABN

BUG REPORTING

1. Opens Captcha with Empty Fields

Description: when clicking the submit button with empty fields it shows the captcha fill up for submission.

Step to reproduce:

Step 1: Open broadway site

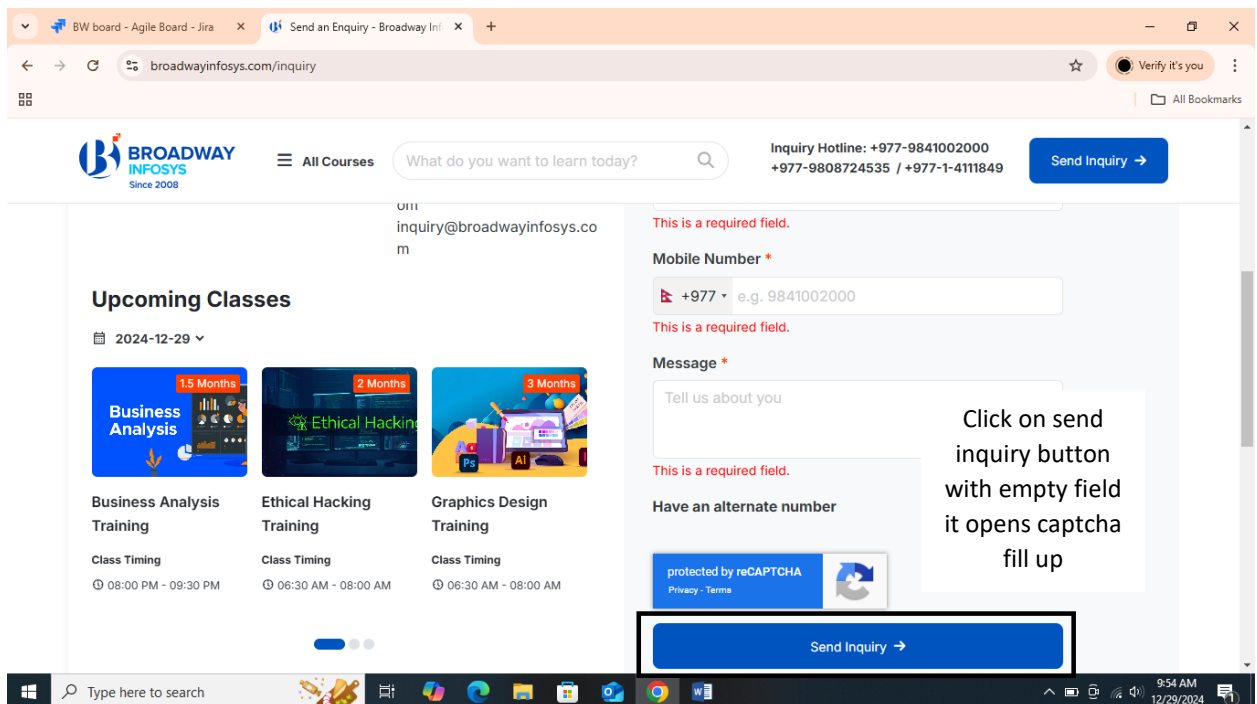
Step 2: go to all course (at the side of broadway logo)

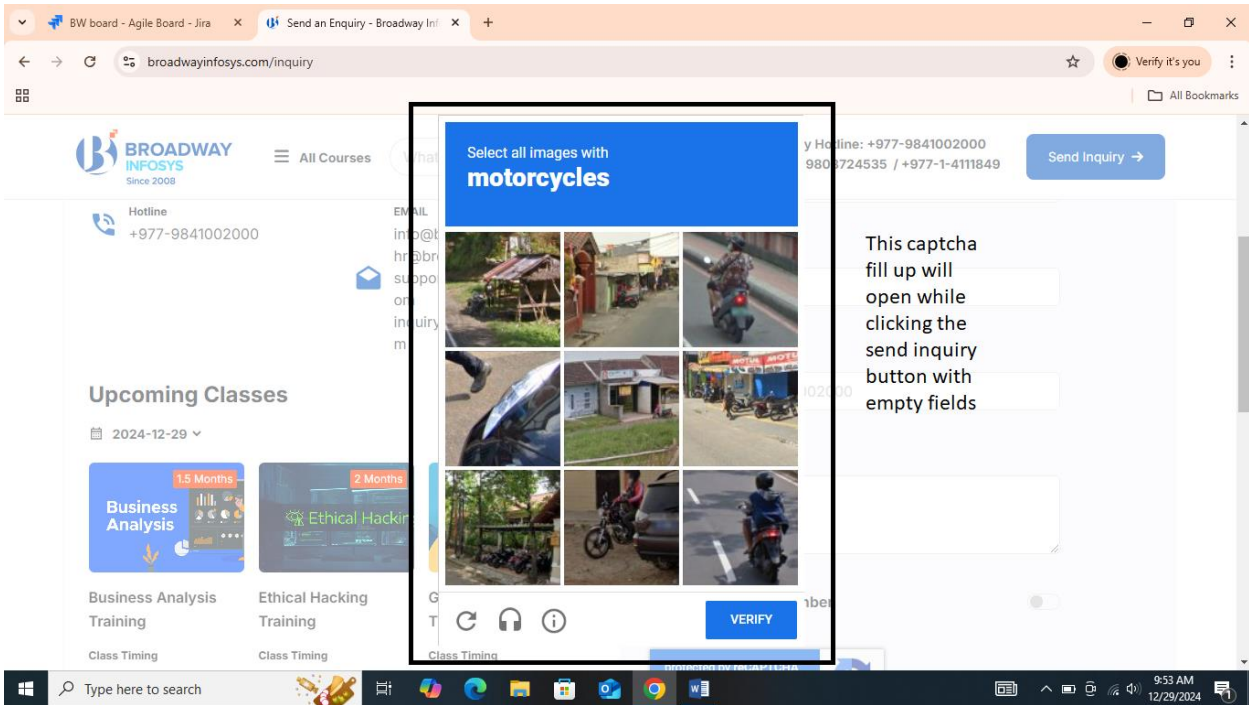
Step 3: choose any course

Step 4: scroll down to quick inquiry (Here when clicking the submit button with empty fields it shows the captcha fill up for submission).

Actual Result: Captcha is opening without enter any details

Expected Result: Captcha should be open only after entered all details





2. Blank Image

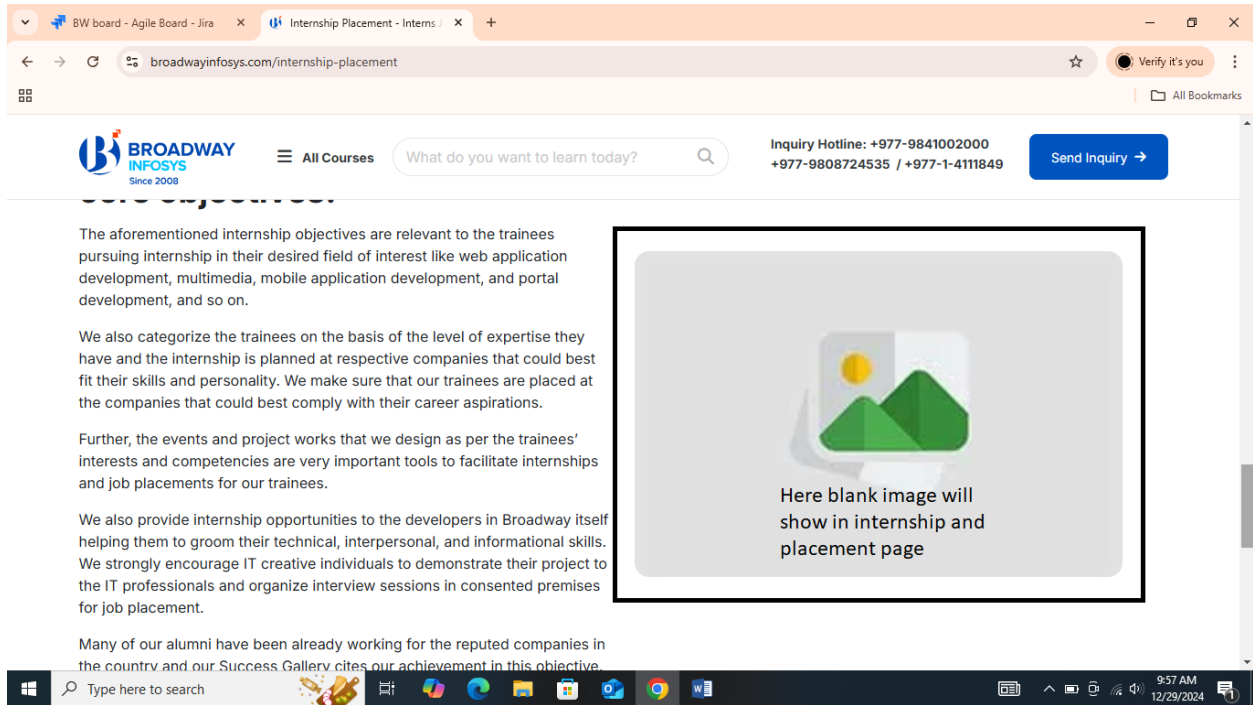
Description: It shows blank image in internship and placement page.

Step to reproduce:

Step 1: Open broadway site

Step 2: scroll down and go to for student (footer section)

Step 3: click on intership and placement option (Here it shows blank image)



3. Invalid credentials in Payment

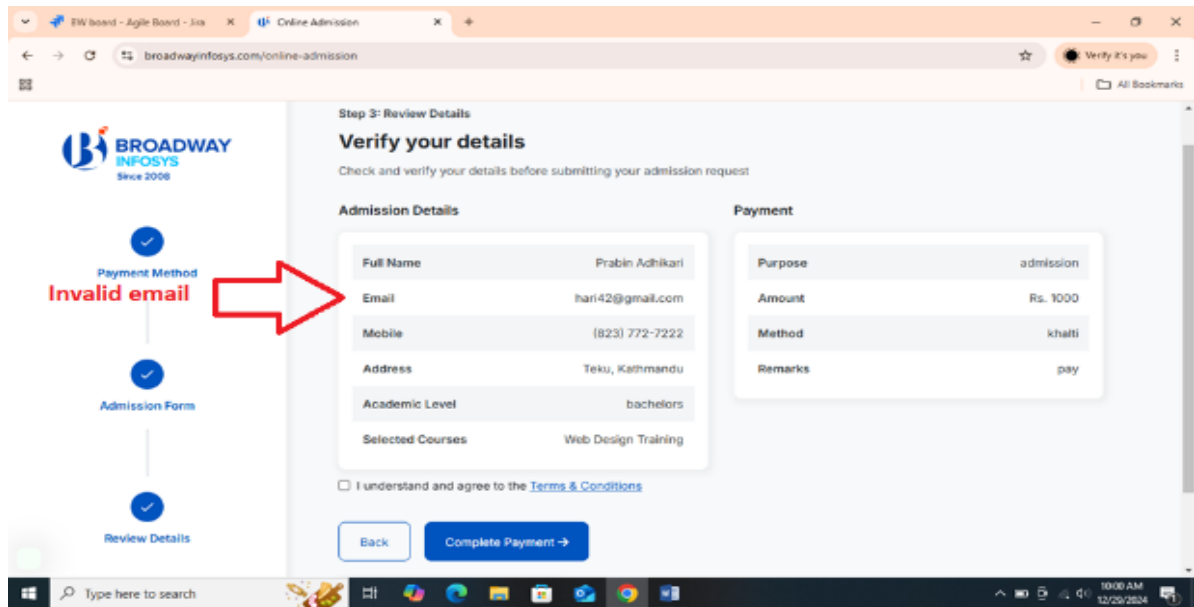
Description: When processed for transaction it accept the Invalid credentials for payment like email, phone number.

Steps to Reproduce:

- Step 1: Open Broadway site
- Step 2: scroll down go to for student (footer section)
- Step 3: click on corporate training
- Step 4: scroll down and click on get online admission (Enroll Now)
- Step 5: go to khalti > Enter amount and remarks .

Actual Result: Invalid email and Phone number accepted

Expected Result: Invalid emails and number should not accepted



4. Opens blank page of viber contact

Description: It opens blank page when clicked on Viber icon Blank page opened

Steps to Reproduce:

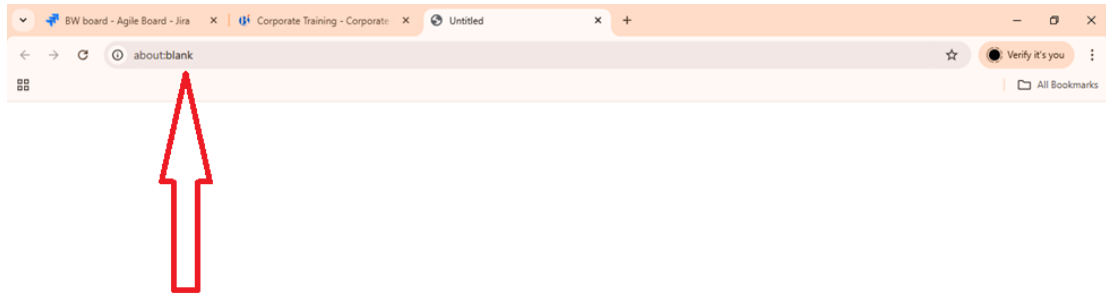
Step 1: Open Broadway site

Step 2: scroll down and go to telephone contact (footer section)

Step 3; click on Viber / phone number (Here it open blank page while clicking Viber or phone number).

Actual Result: When clicked on Viber icon Blank page opened.

Expected Result: It should be redirected to Viber



Blank Page opened

5. Contact viber or whats app problem

Description: When clicked on WhatsApp icon It Shows error

Steps to Reproduce:

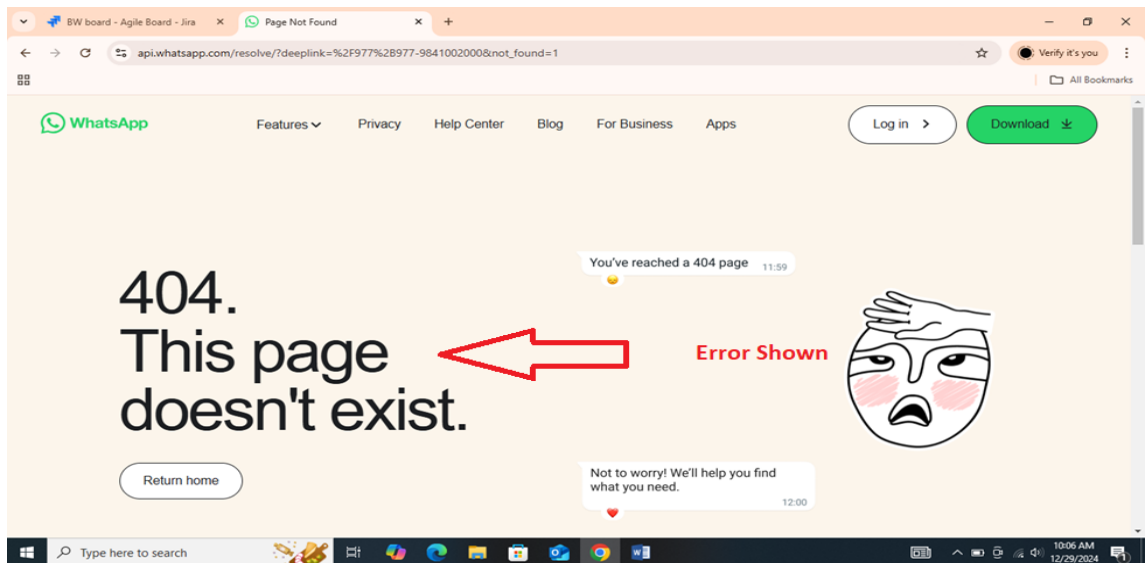
Step 1: Open Broadway site

Step 2: click on send enquiry on the right top corner

Step 3: go to get in touch and click on WhatsApp phone number

Actual Result: When click on phone number, it shows 404 error

Expected Result: It should be redirected to WhatsApp Website/App



6. Hiring Partner logo

Description: When Clicked on hiring partner's logo it is not working.

Steps To Reproduce:

Step 1: Open Broadway site

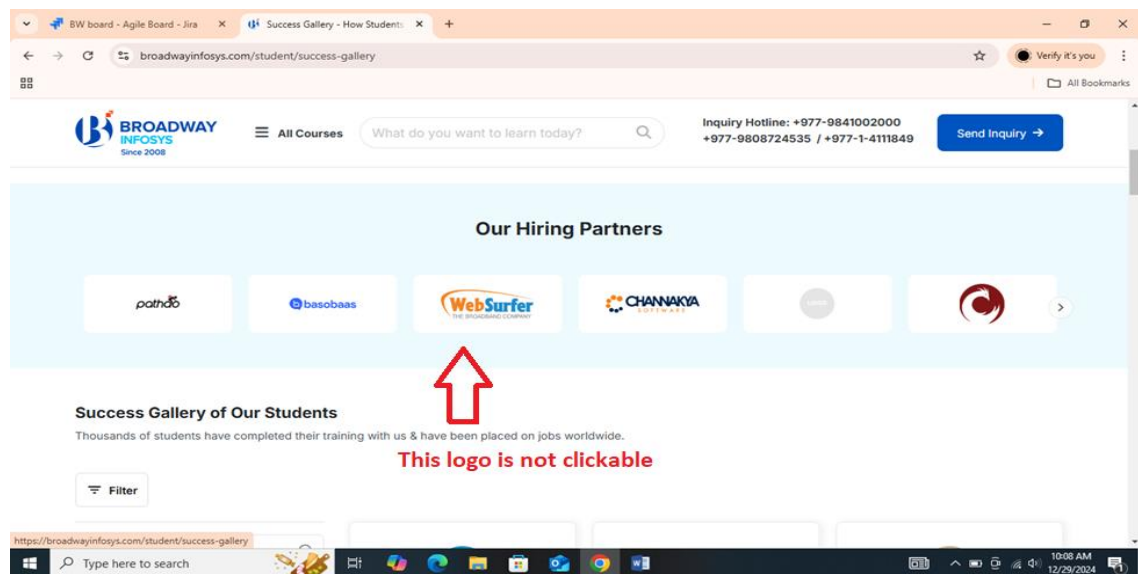
Step 2: click on success gallery on the left top at down Broadway logo

Step 3: scroll down and go to our hiring partners

Step 4: Now click on logo

Actual Result: When clicked on logo It is not redirecting to any web site

Expected Result: It should be redirected to the company's website



7. Invalid newsletter signup

Description: While entering valid email and name, it will open another page with (message) page expired

Steps to Reproduce:

Step 1: Open Broadway Site

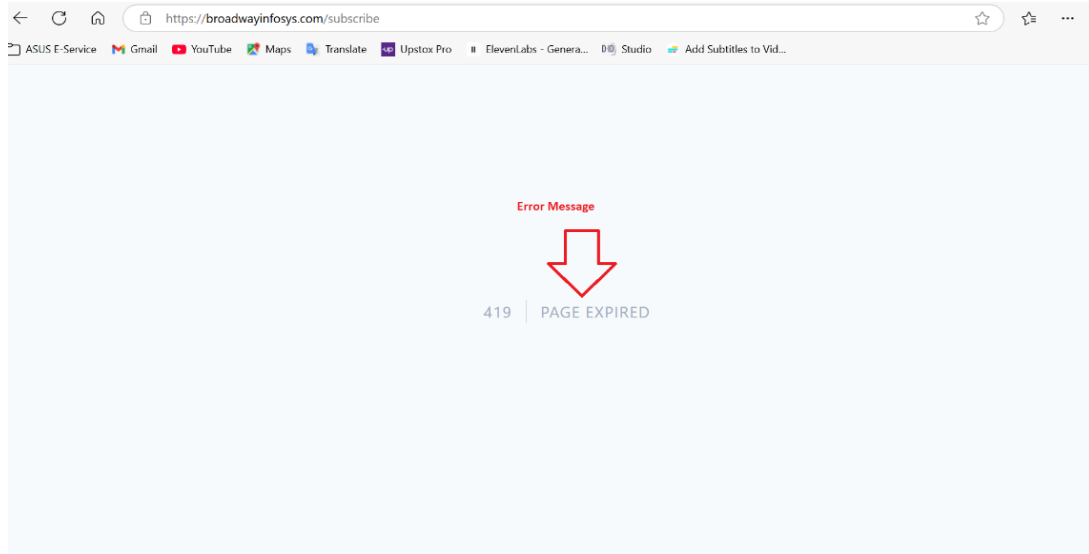
Step 2: Go to blog page

Step 3: Scroll down to footer section

Step 4: Now enter valid email and click Next

Actual Result: A message shown that "Page Expired"

Expected Result: It should not show error message.



8. Comment with invalid detail

Description: When we try to leave a comment in the reply section, it is allowed to use any name or email, even if they are fake.

Steps to Reproduce:

Step 1: Open boardway site.

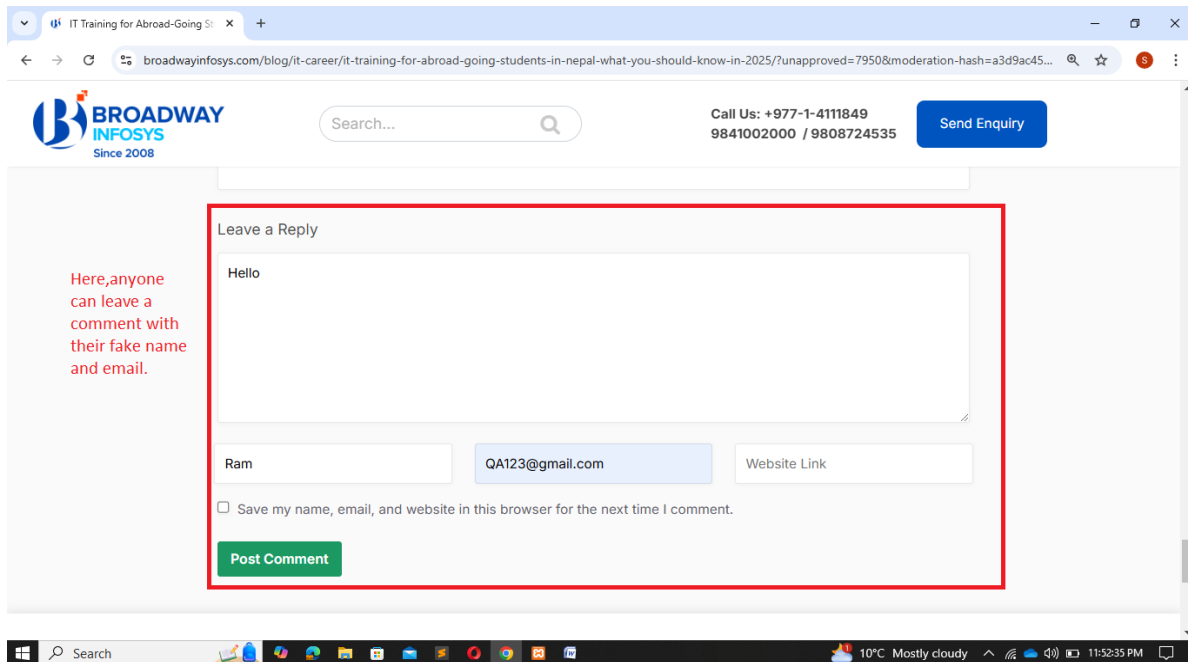
Step 2: Go to blog on the top middle nav.bar.

Step 3: Click on blog and click on any blog.

Step 4: Scroll down to leave a reply section. (Here, Anyone can comment with fake name and unregistered email).

Expected Result: Comments are only allowed with valid name and email.

Actual Result: Anyone can comment with fake name and email.



9. Instagram not open

Description: When we try to click the Instagram icon, Another page will open with message (Sorry, this page isn't available).

Steps to Reproduce:

Step 1: Open Broadway site.

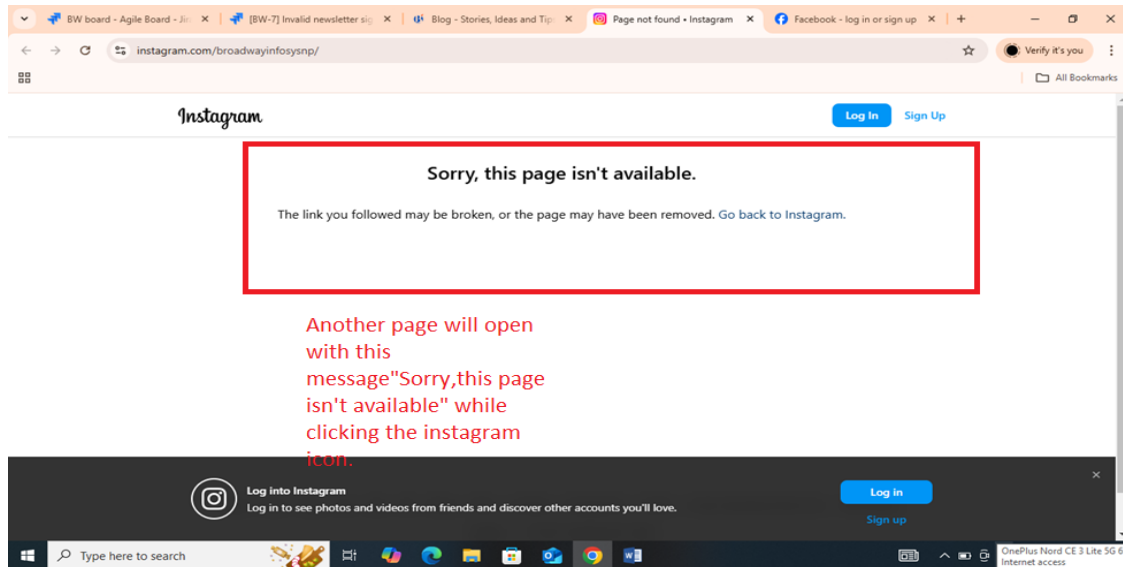
Step 2: Click on blog on the top middle nav.bar.

Step 3: Scroll down to footer section.

Step 4: And click on the Instagram icon. (Here, another page will open with Sorry message.)

Expected Result: It should open the Instagram page directly.

Actual Result: Another page will open with message (Sorry, this page isn't available).



10. Blog footer different

Description: When we see the footer of the blog, it is different from the footer of the homepage.

Steps to Reproduce:

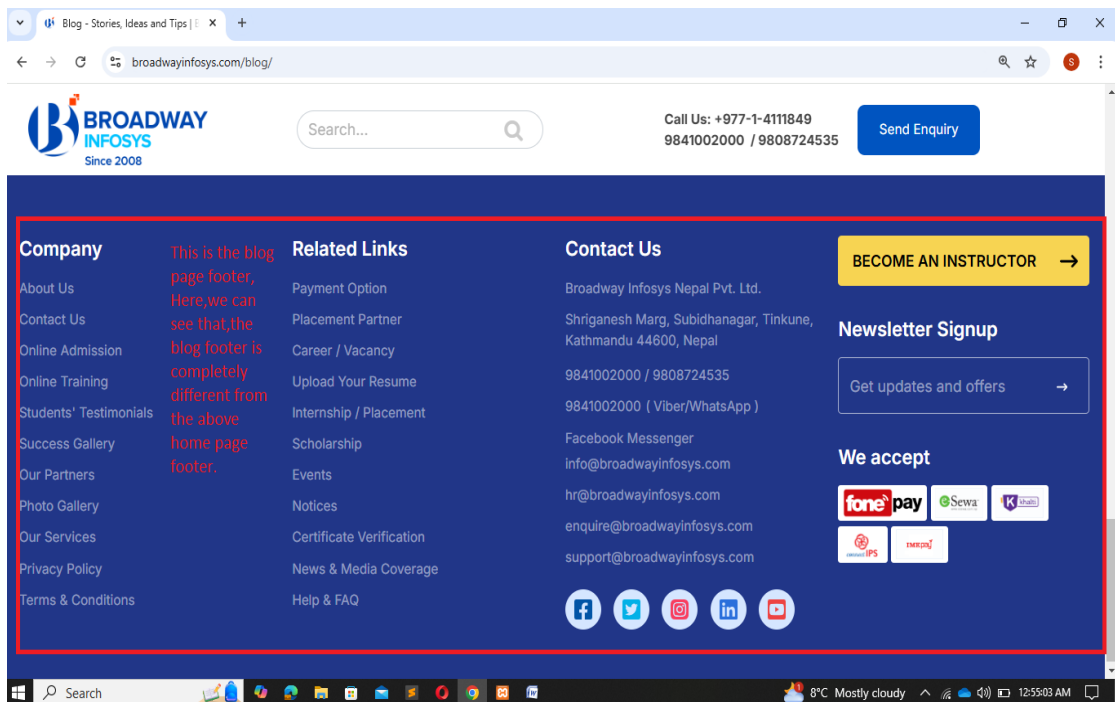
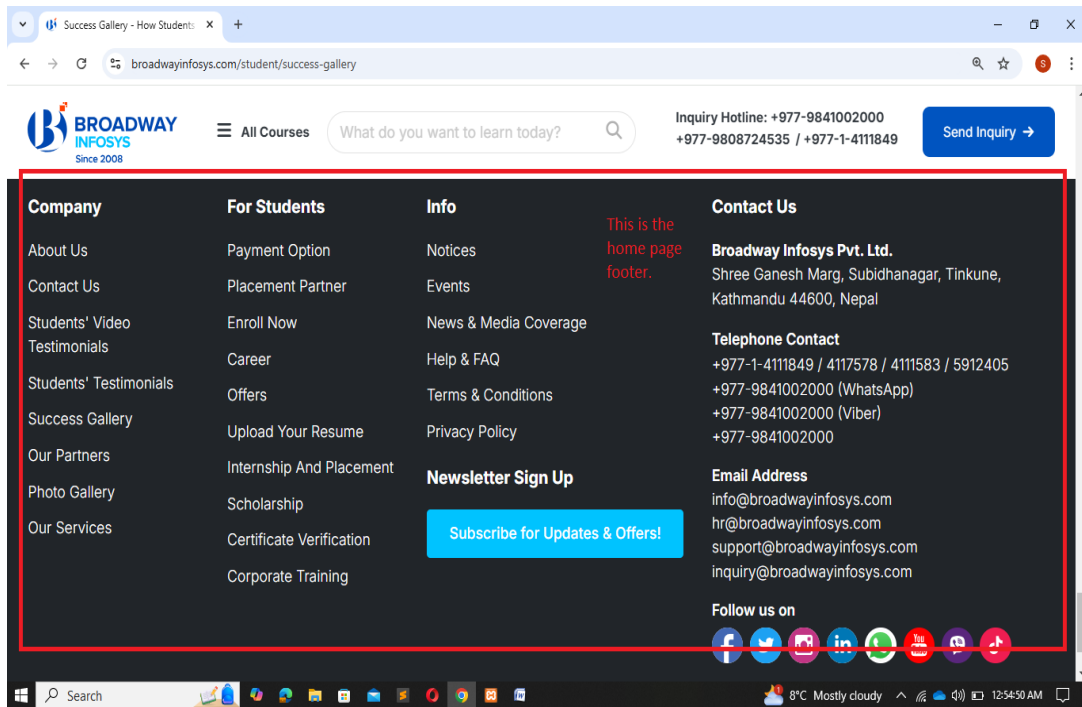
Step 1: Open Boardway site.

Step 2: Go to blog on the top middle nav.bar.

Step 3: Scroll down to the footer section. (Here, the footer section is completely different).

Expected Result: The footer of the home page and the blog page must be same.

Actual Result: The blog footer is completely different from the home page footer.



11. Offer option missing

Description: When we click on the blog navigation bar, the Offer option disappears.

Steps to Reproduce:

Step 1: Open Boardway site.

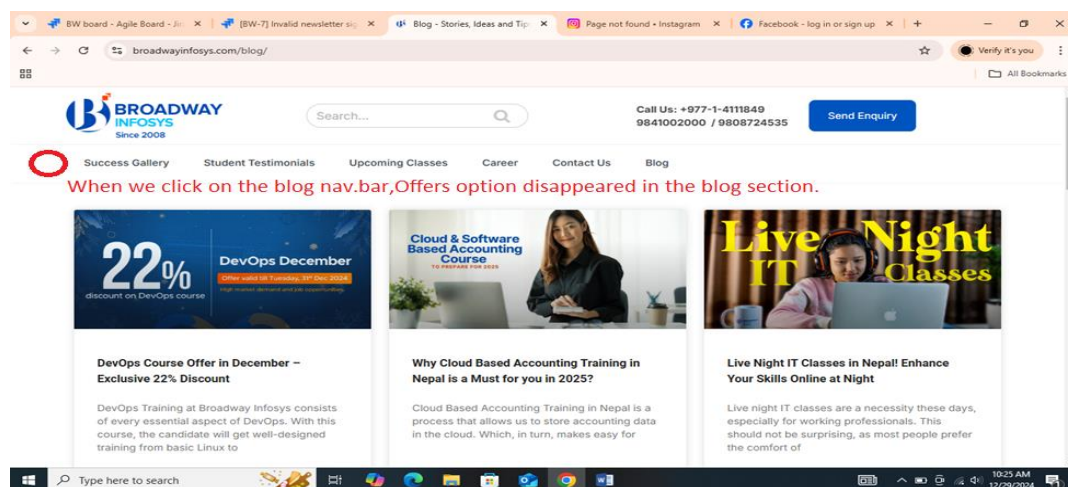
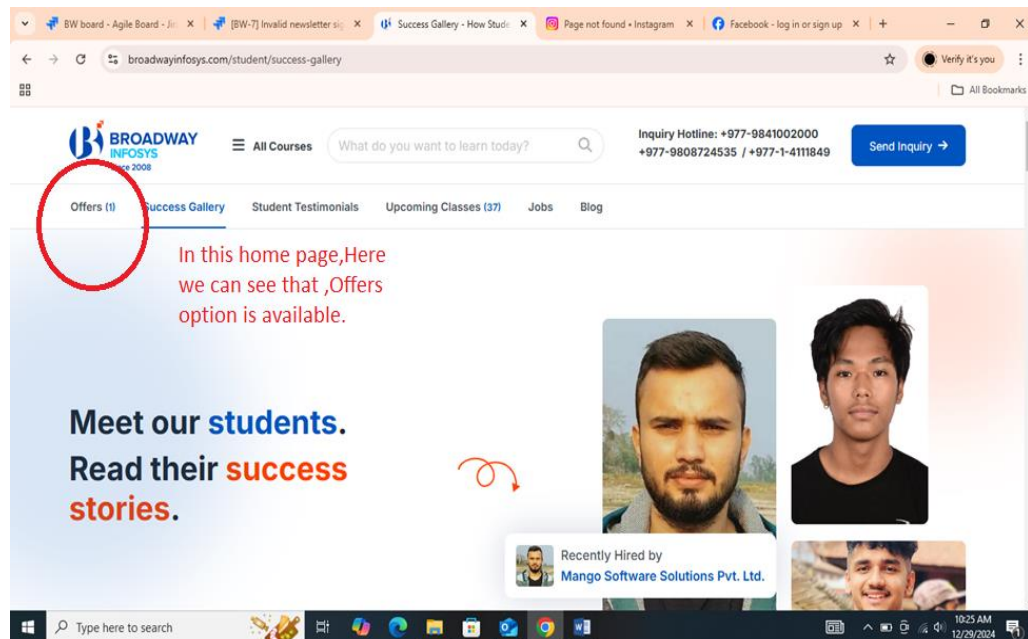
Step 2: Then, We can see Offers option on the top left nav.bar.

Step 3: Go to blog on the top middle nav.bar.

Step 4: Click on blog. (Here Offers option disappear).

Expected Result: The offer option should also appear when we are in the blog section.

Actual Result: Offers option is missing after clicking in the blog nav bar.



12. Show more option not working

Description: Show more is not clickable on the right side of filter option.

Steps to Reproduce:

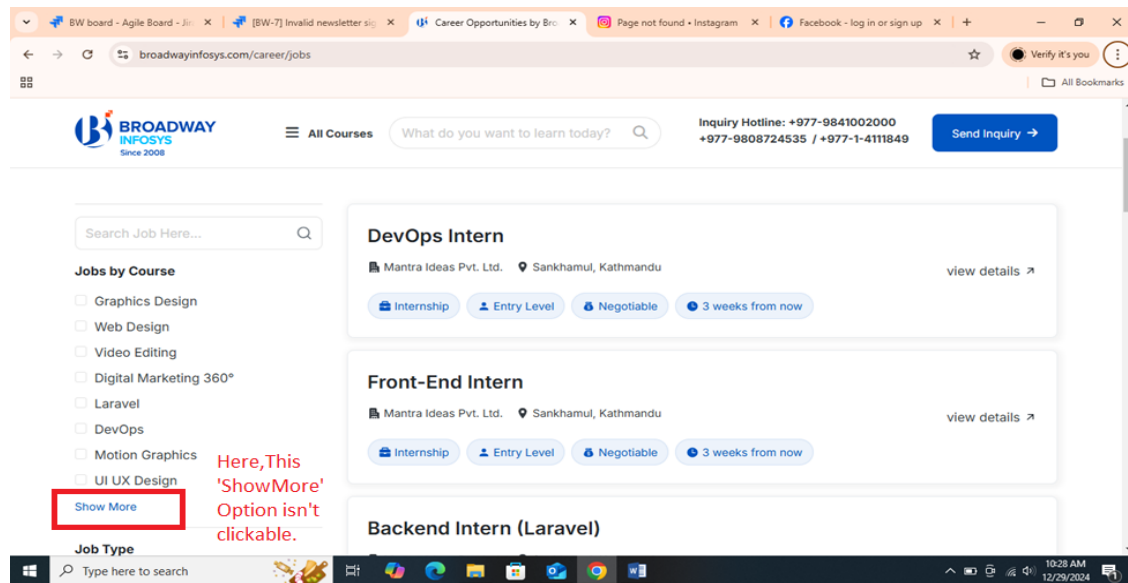
Step 1: Open Boardway site.

Step 2: Go to jobs on top middle nav.bar.

Step 3: On left side jobs by course (show more) option.(Here show more option is not clickable.)

Expected Result: Show more option should be working and show more courses.

Actual Result: Show more option isn't clickable.



13. Help and FAQ

Description: When we click on help and FAQ, there is no data in help and FAQ.

Steps to Reproduce:

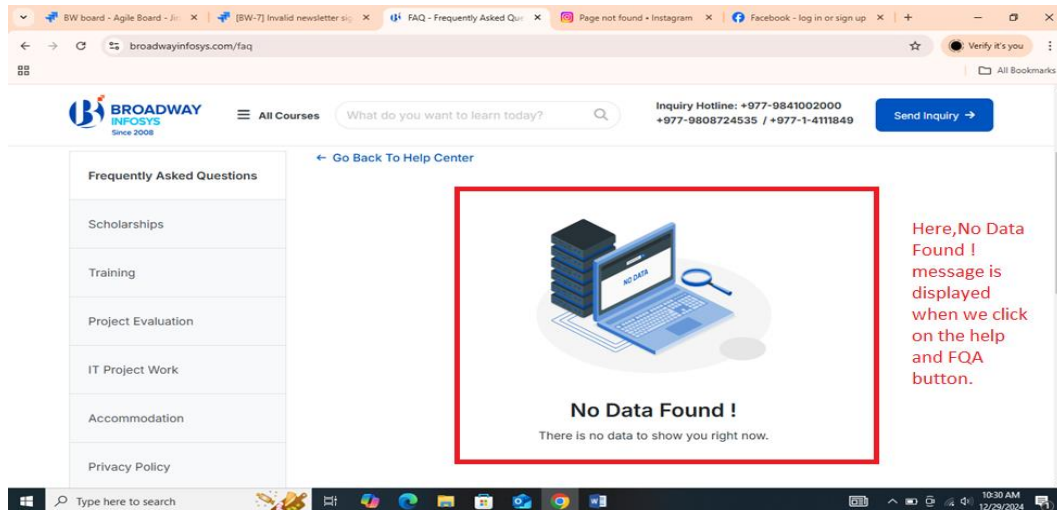
Step 1: Open Boardway site.

Step 2: Scroll down into footer section.

Step 3: And click on help and FQA

Expected Result: No data found message shouldn't display and user can find answer to common questions or get help when they need it.

Actual Result: "No Data Found!" message is displayed.



14. Upcoming class search (filtering)

Description: When we can search any upcoming course, it creates a filter problem which may lead to user confusion.

Steps to Reproduce:

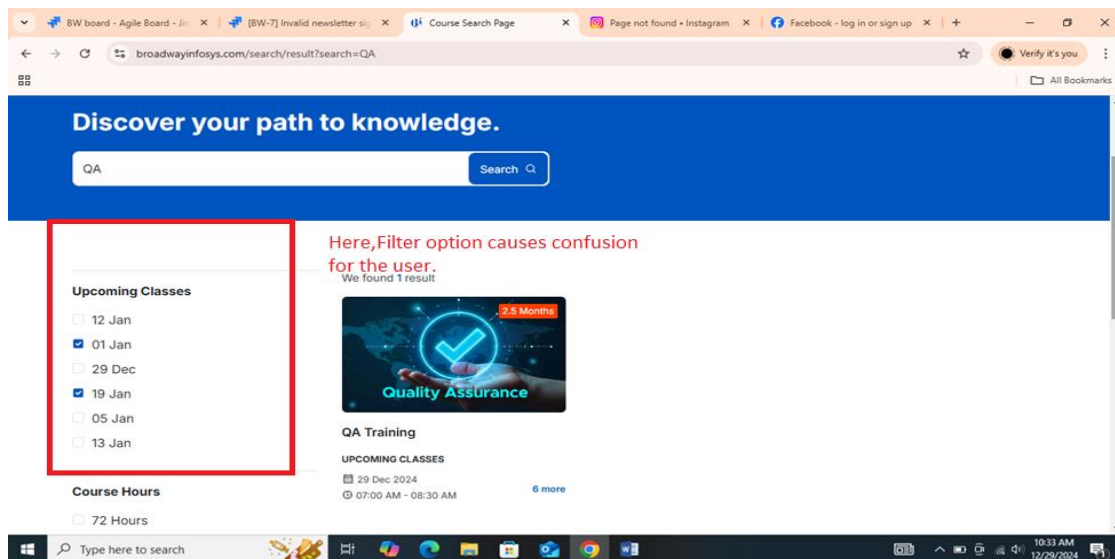
Step 1: Open Broadway site.

Step 2: Click on upcoming class on top middle nav bar.

Step 3: Search any course for example: QA (Here, it filter problem at left side)

Expected Result: Give direct result of upcoming class details instead of filtering.

Actual Result: It creates a filter problem at left side.



15. Footer section (Mixed up)

Description: Footer section is mixed up here and there so, leading to a confusing or cluttered appearance.

Steps to Reproduce:

Step 1: Open Boardway site.

Step 2: Scroll down for Student/footer section).

Step 3: Click on corporate training.

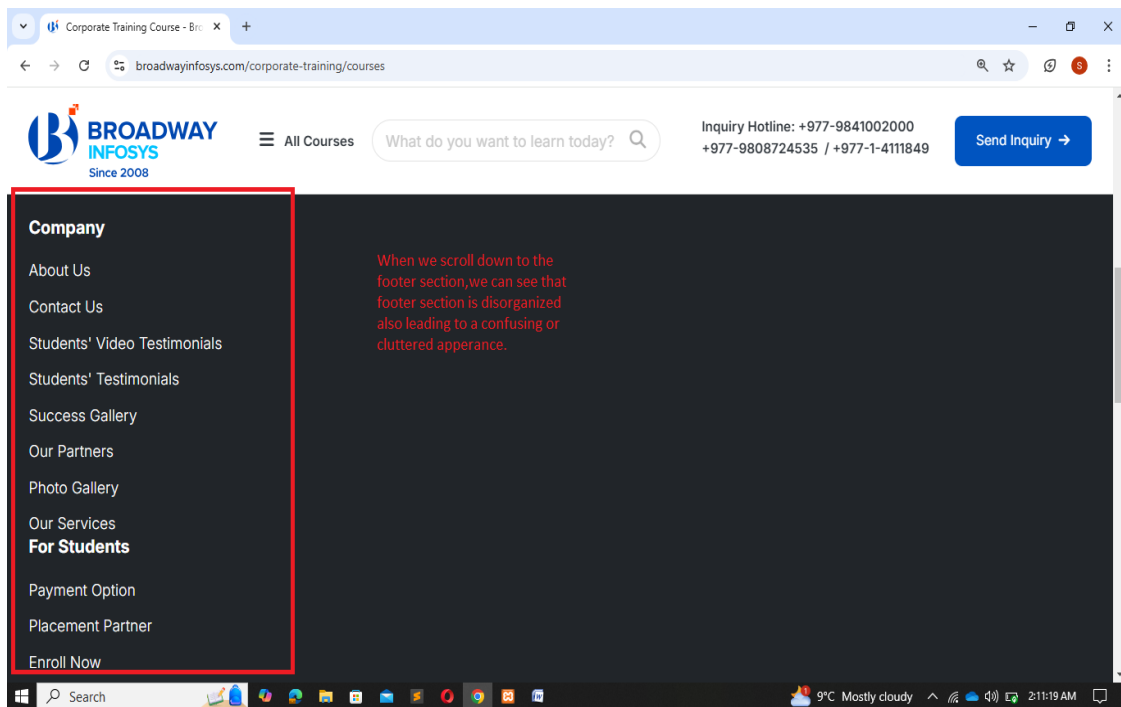
Step 4: Scroll down and go to explore our course.

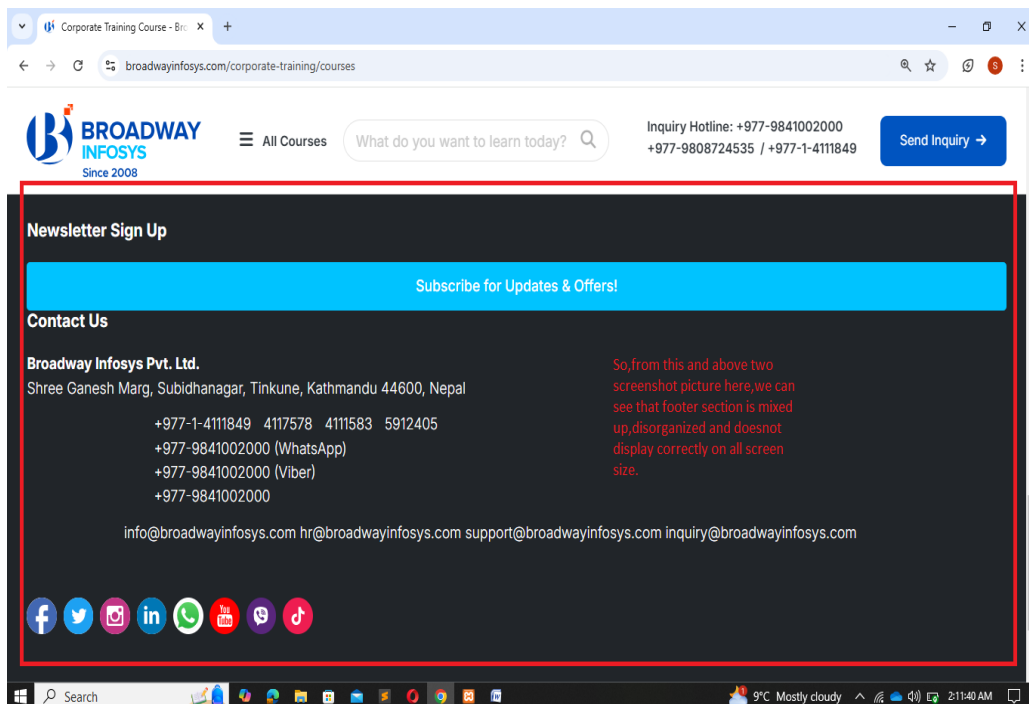
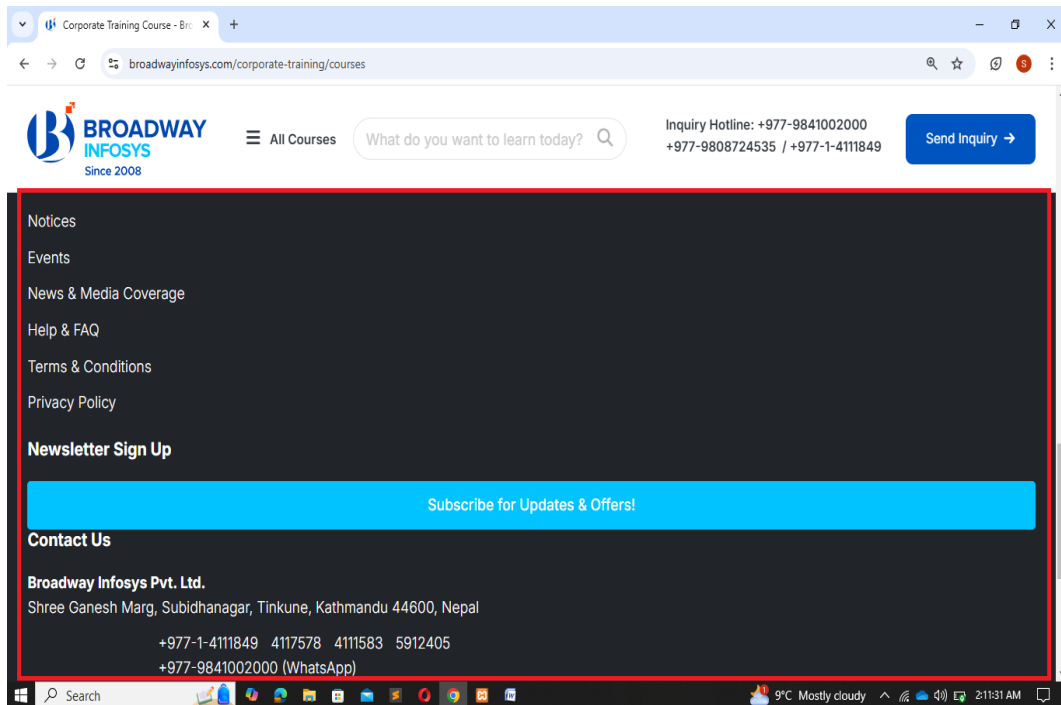
Step 5: Click on (view more) button.

Step 6: And scroll down to footer section.(Here footer section is mixed up).

Expected Result: The footer section should be properly structured and displayed.

Actual Result: The footer section is disorganized and doesn't displayed correctly on all screen sizes.





16. Blog page broadway logo (Refreshing)

Description: In blog section when we click on Broadway logo then its refreshes the same page instead of redirecting to home page.

Steps To Reproduce:

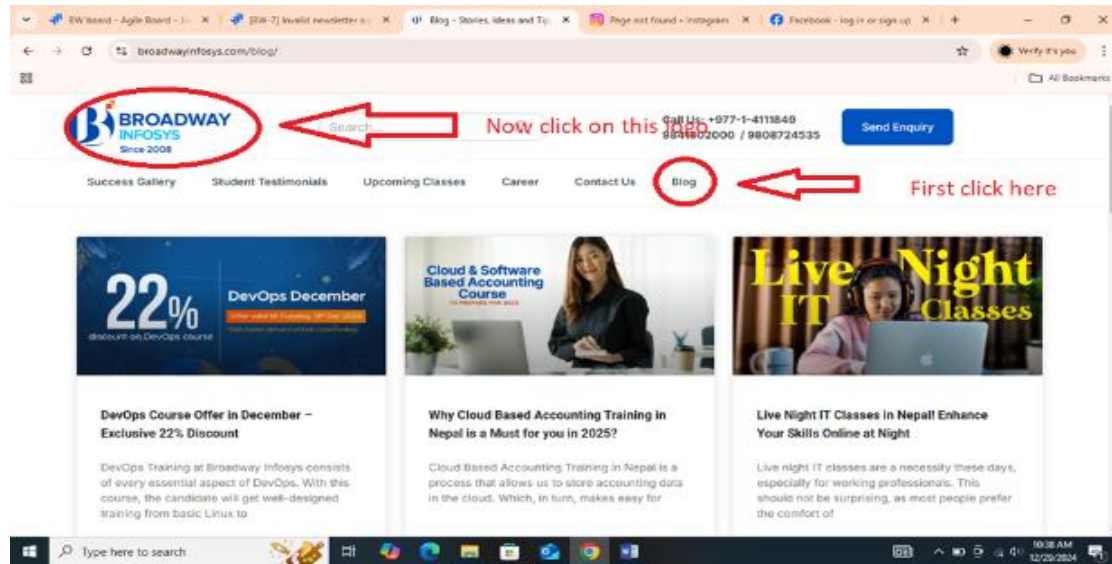
Step 1: Open Broadway site

Step 2: Click on blog nav on the middle top

Step 3: Now click on Broadway logo

Actual Result: It refreshes the same page.

Expected Result: It should be redirected to the home page.



17. About us (blue image)

Description: Image shown in about us section is not clearly visible due to blue image issue.

Steps To Reproduce:

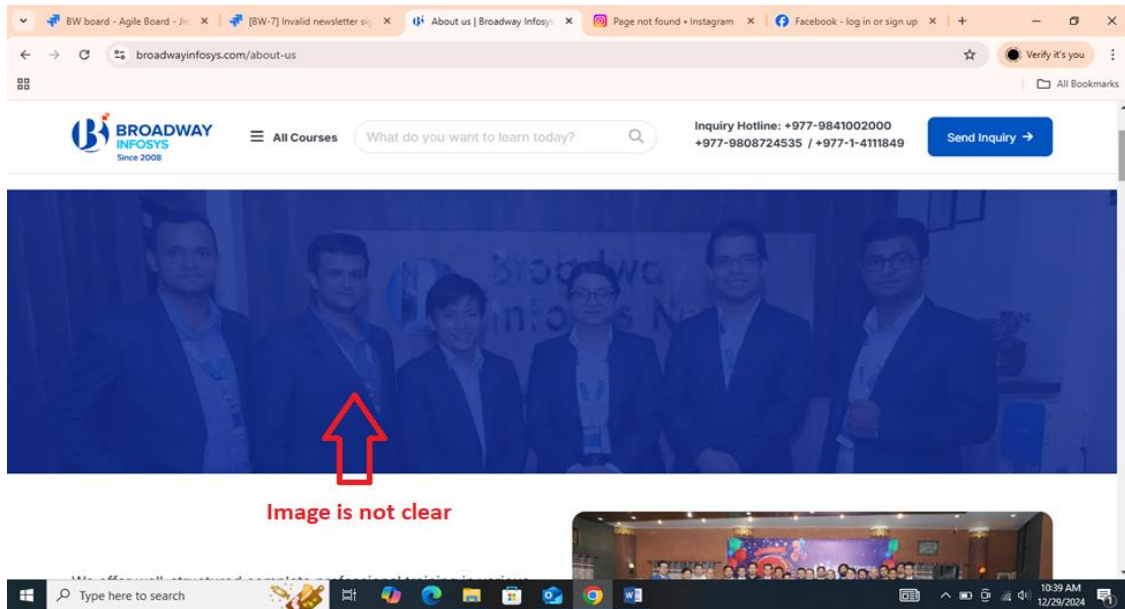
Step 1: Open Broadway site

Step 2: Scroll down to footer section

Step 3: Now click on left side's About us section

Actual Result: Image shown is not clearly visible

Expected Result: Image shown is should be clearly visible



18. Company link does not open

Description: When clicked on company name then link is not redirected to company website.

Steps To Reproduce:

Step 1: open Broadway site

Step 2: scroll down to footer section

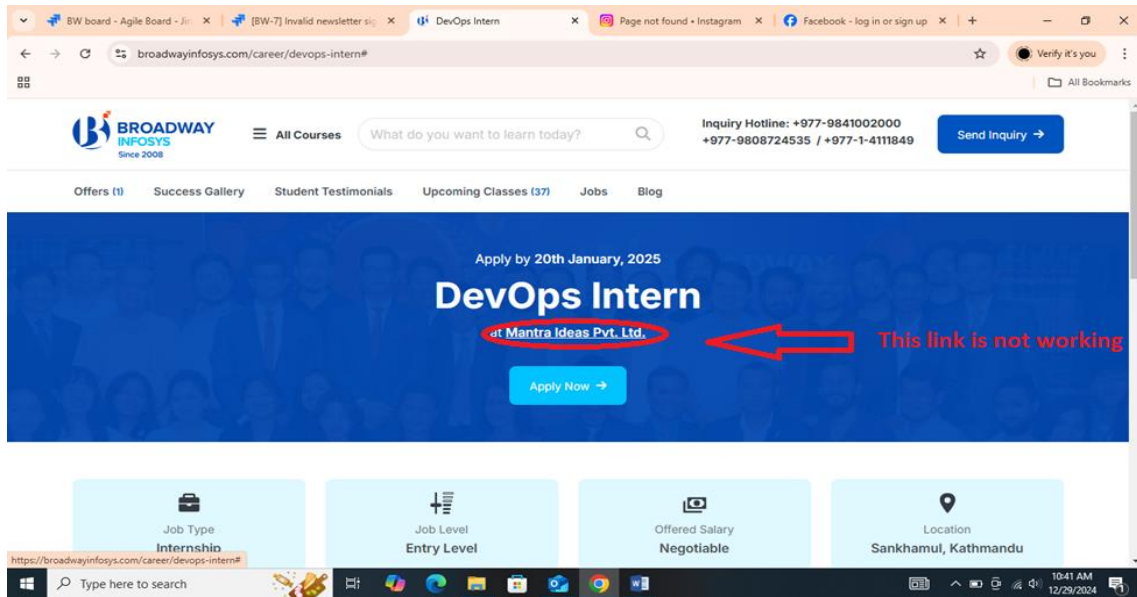
Step 3: In “for student” Section click on career

Step 4: Now click on any one intern or jobs vacancy

Step 5: Click on company name

Actual Result: Company’s name link is not working.

Expected Result: When click on Company’s name it should be redirected to the company website.



19. Cannot apply on jobs link

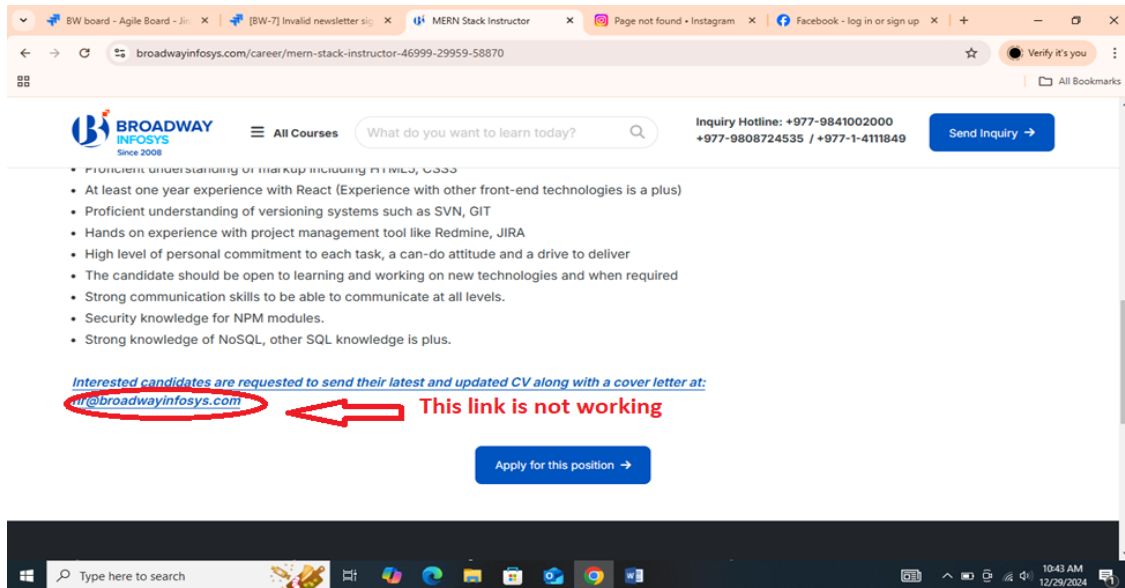
Description: When clicked on HR's mail then it is not working

Steps to Reproduce:

- Step 1: open Broadway site.
- Step 2: Go to blog on top middle nav bar
- Step 3: Click on career option on top middle (nav bar)
- Step 4: Scroll down to mern stack developer
- Step 5: Now Click on view details
- Step 6: Scroll down to blue link Which contains HR's mail
- Step 7: Now click on HR's mail.

Actual Result: Job link Does not open.

Expected Result: When click on the link it should open specific job link.



20. Previous and next button does not show current page

Description: When clicked on next or previous then it does not show the current page number.

Steps to Reproduce:

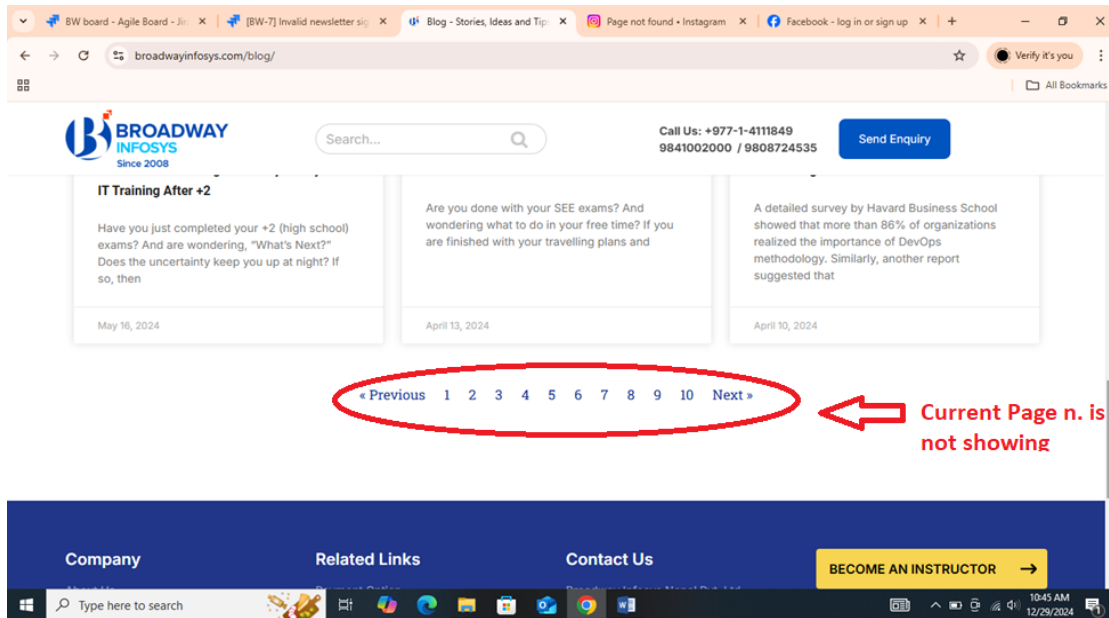
Step 1: Open Broadway site

Step 2: Go to blog on the top middle nav bar

Step 3: Scroll down to previous or next button before the footer section

Actual Result: Current page number is not showing

Expected Result: Page number should be shown



21. Home icon does not click

Description: Icon on home page like Course and Certified Students is not working

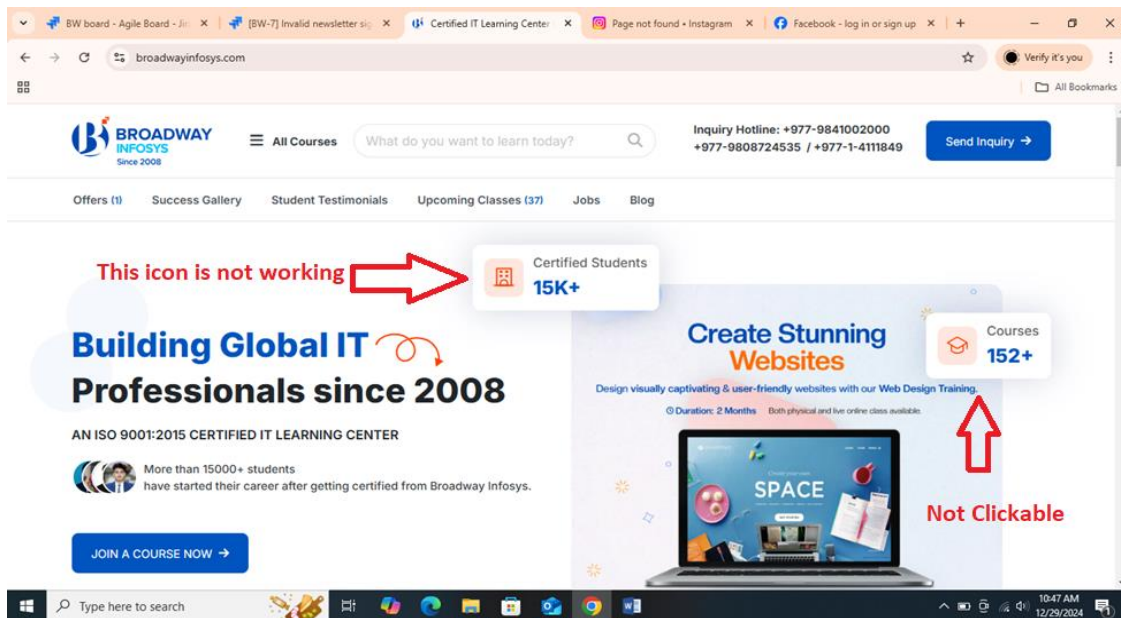
Steps to Reproduce:

Step 1: open Broadway site

Step 2: click on icon certified student and course icon

Actual Result: Icon is not clickable

Expected Result: Icon should be opened



22. Notice and News not Updated

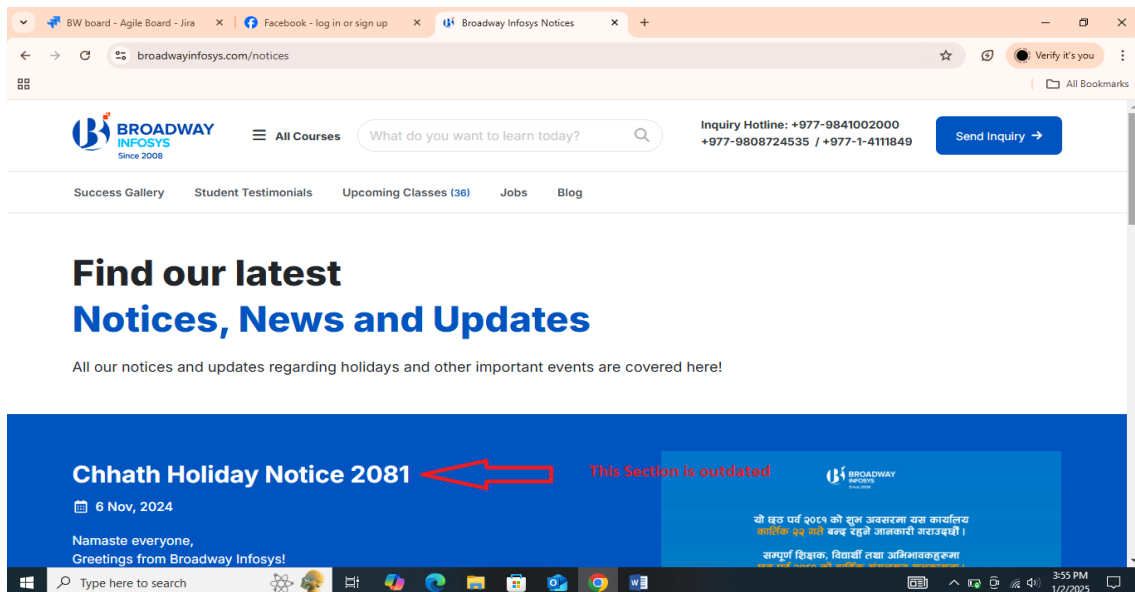
Description: Notice And News is not updated regularly

Steps to Reproduce:

- Step 1: Open Broadway site
- Step 2: Scroll down to footer section
- Step 3: In Info Section click on notice

Actual Result: Notice And News are Outdated

Expected Result: Notice and News Should be updated



23. Event Section is not updated

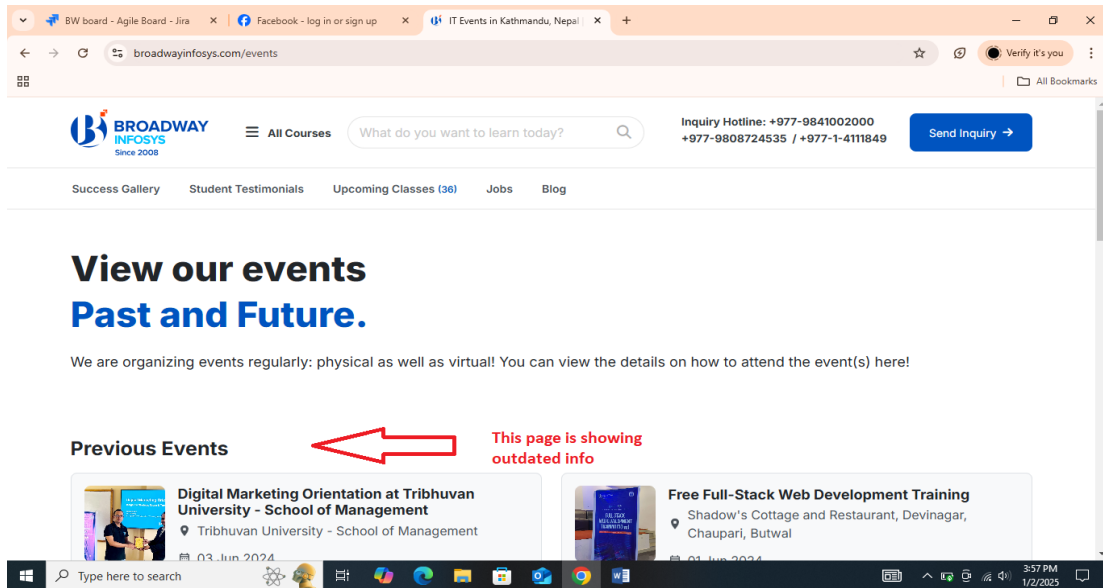
Description: Events Section is not updated.

Steps to Reproduce:

- Step 1: open Broadway site
- Step 2: scroll down to Info (footer section)
- Step 3: click on event

Actual Result: Event page is outdated

Expected Result: Events page should be updated regularly



24. Mobile Version (Cannot go back to the features course)

Description: In Mobile Version cannot go back to the features course

Step 1: Open Broadway Site

Step 2: Scroll Down to explore our courses

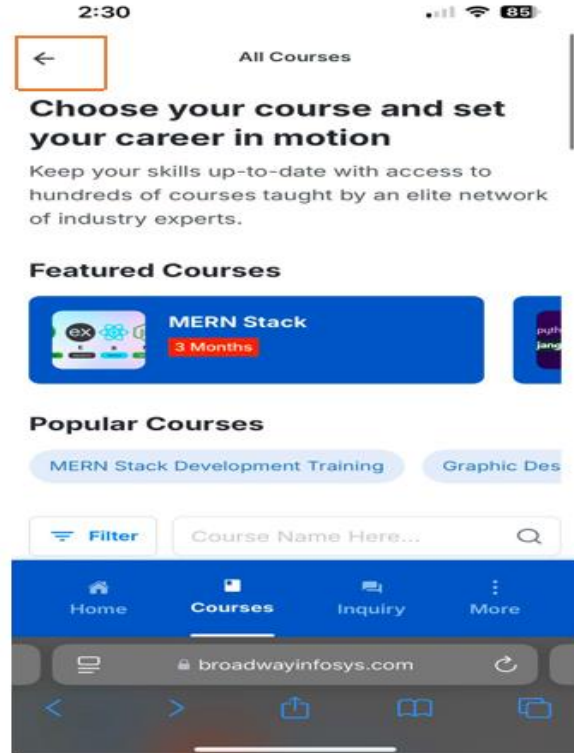
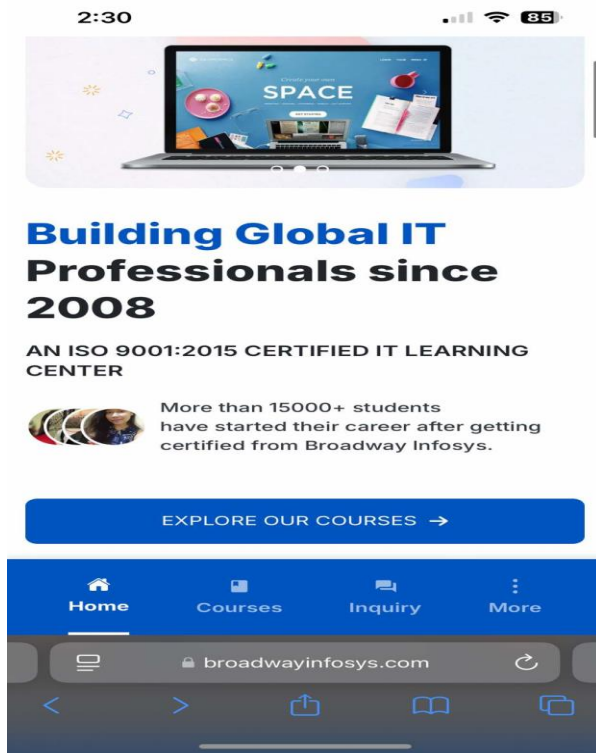
Step 3: Click on Explore our courses

Step 4: Click on any features course (For eg: Mern Stack course)

Step 5: Now if we click on the back icon (<-) on the top left side, (Here: it directly goes back to the home page. it will skip the features course)

Actual Result: It directly goes back to the home page, it will skip the features course.

Expected Result: It should go back to the features course.



25. Mobile Version (Course cannot be shared on facebook)

Description: Mobile Version (Course cannot be shared on facebook)

Step 1: Open Broadway Site

Step 2: Scroll Down to explore our courses

Step 3: Click on Explore our courses

Step 4: Click on any features course (For eg: Mern Stack course)

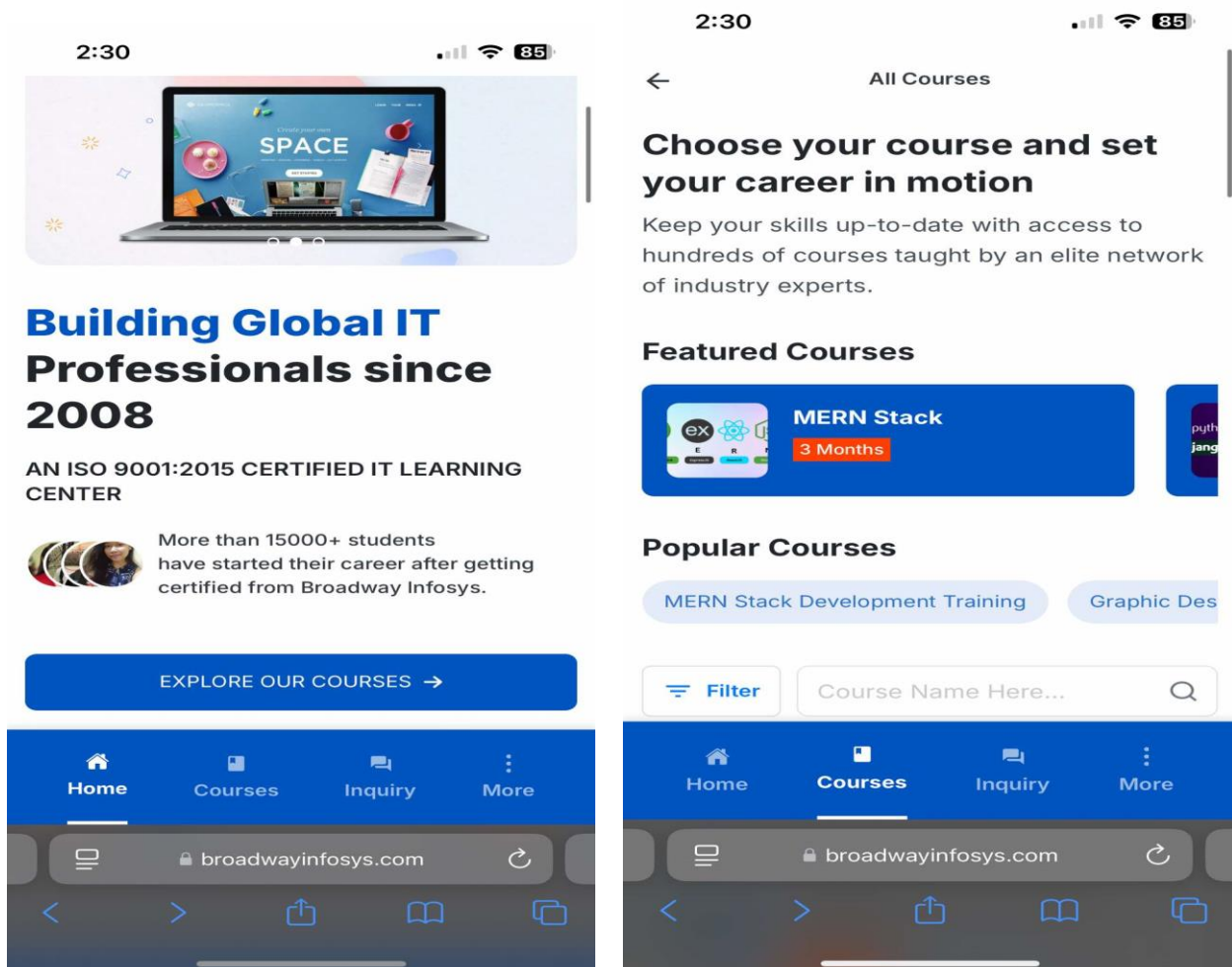
Step 5: go to at top right corner share icon

Step 6: Click on share icon

Step 7: click on facebook (Here cannot be shared: Error message: You are not logged in: You are not logged in: please log in and try again)

Actual Result: Error message: You are not logged in: You are not logged in: please log in and try again

Expected Result: It should open the facebook to shared the course.





This error message will show



26. Help & FAQ disappeared after click on another tab

Description: When we click on Help &FAQ and then click on other's left side tab then Help & FAQ is disappeared.

Steps to Reproduce:

Step 1: Go to broadwayinfosys.com

Step 2: Now go to footer section

Step 3: Click on Help & FAQ

Step 4: Now click on any tab listed on left side

Actual Result: Help & FAQ disappeared when click on left side's tab

Expected Result: Help & FAQ should not disappeared

Frequently Asked Questions

Scholarships

Training

Project Evaluation

IT Project Work

Accommodation

← Go Back To Help Center

This button / option will
disappear

27. Mobile Version: When Click on homepage image it refresh the homepage

Description: In mobile web when click on image it only refresh the homepage.

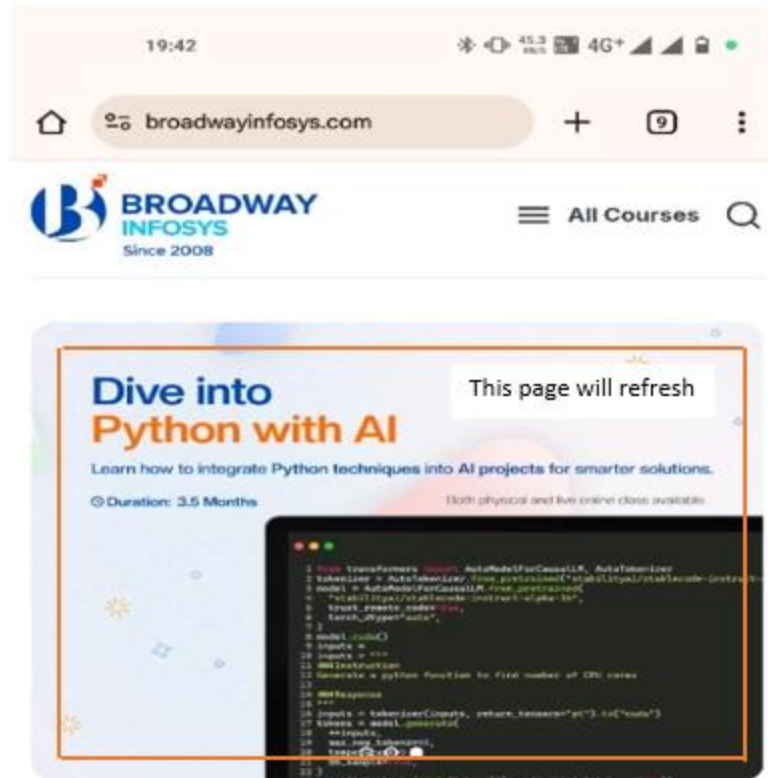
Steps to Reproduce:

Step 1: Go to brodwayinfosys.com

Step 2: now click on any featured image on homepage

Actual Result: Homepage is refreshed

Expected Result: It should redirect to mention courses.



Building Global IT Professionals since 2008

AN ISO 9001:2015 CERTIFIED IT LEARNING CENTER