

Wholesaler Customer Analysis

Sheet 1

Sheet 2

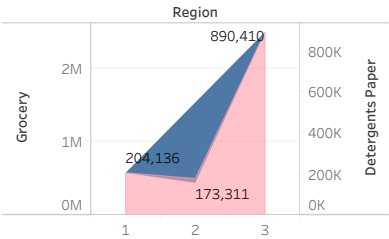
Sheet 3

Milk
2,550,357

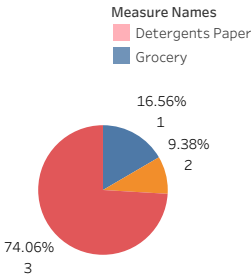
Grocery
3,498,562

Fresh
5,280,131

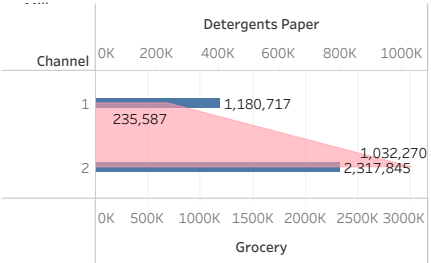
Sheet 4



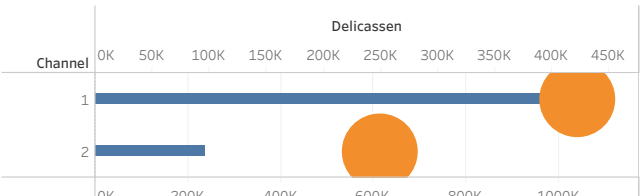
Sheet 5



Sheet 6



Sheet 7



Sheet 8

