


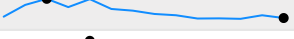

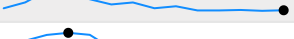





Category	Sum of Quantity	Segment	Sum of Sales	Sum of Sales by Quantity
Furniture	4166	Consumer	3,91,049.31	
Furniture	2495	Corporate	2,29,019.79	
Furniture	1367	Home Office	1,21,930.70	
Office Supplies	11758	Consumer	3,63,952.14	
Office Supplies	7018	Corporate	2,30,676.46	
Office Supplies	4130	Home Office	1,24,418.43	
Technology	3597	Consumer	4,06,399.90	
Technology	2095	Corporate	2,46,450.12	
Technology	1247	Home Office	1,83,304.02	
<b>Total</b>	<b>37873</b>		<b>22,97,200.86</b>	