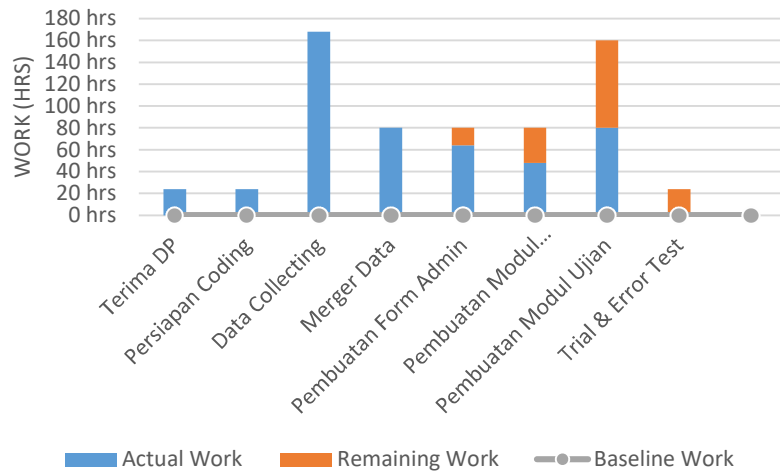


WORK BURNDOWN

Shows how much work you have completed and how much you have left. If the remaining cumulative work line is steeper, then the project may be late.

Is your baseline work zero?

[Try setting a baseline](#)



WORK STATS

Shows work stats for all top level tasks.

% Work Complete

76%

Remaining Work

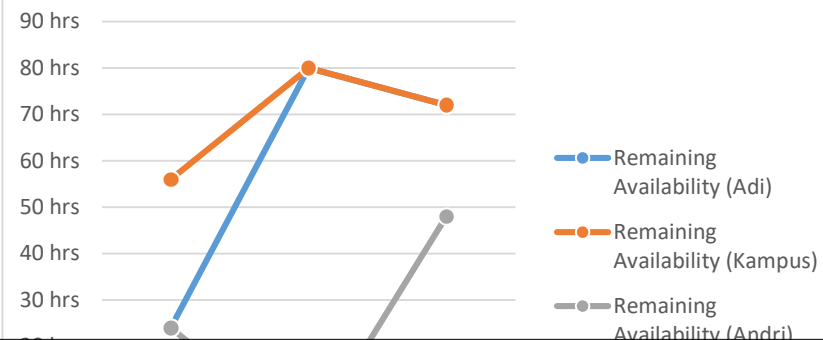
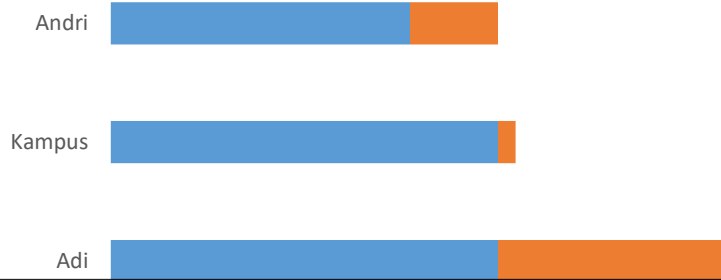
152 hrs

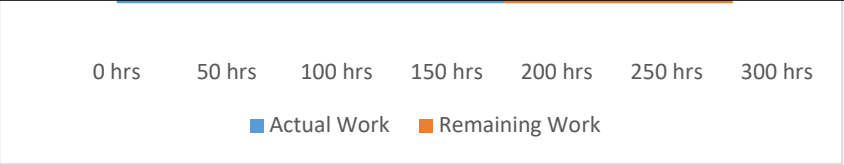
Actual Work

488 hrs

WORK OVERVIEW

Thu 2/24/22 - Thu 5/5/22





RESOURCE STATS

Shows work stats for all your resources.



REMAINING AVAILABILITY

Shows remaining availability for all work resources.