

## Summary

### Demographic Data



Total population ('000)

91 729



Births ('000)

3 084



Total under 5 population ('000)

14 095

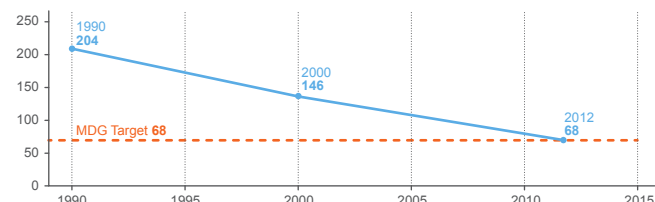


Adolescent birth rate (per 1000 girls)

87

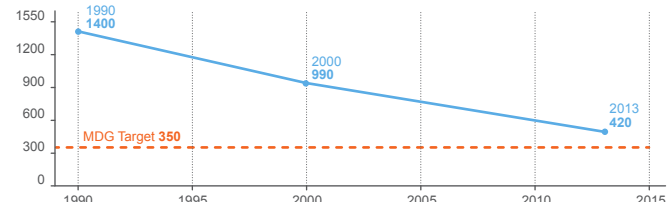
#### Under 5 mortality rate

per 1000 live births



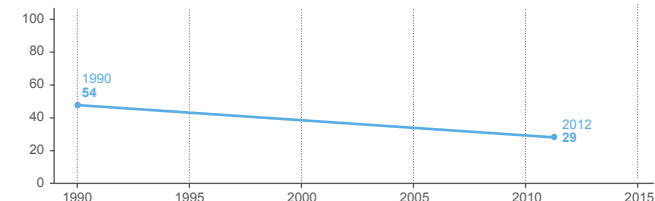
#### Maternal mortality rate

maternal deaths per 100 000 live births



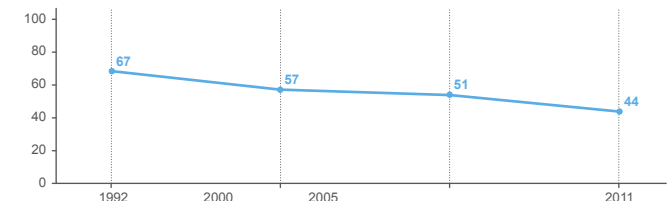
#### Neonatal mortality rate

per 1000 live births



#### Stunting

% of children under 5 who are moderately or severely stunted



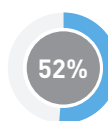
### RH and Health Systems Data



Density of doctors, nurses and MW per 10,000 population



Demand for family planning satisfied



Laws/regulations that allow adolescents access to contraceptives



Legal status of abortion (x of 5 circumstances)



### Health Coverage Indicators

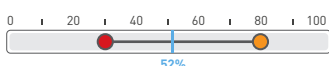
● Bottom Quintile ● Top Quintile — National Average

Coverage levels are shown for the poorest 20% (red) and the richest 20% (orange). The longer the line between the two groups, the greater the absolute inequality. Average coverage across all quintiles is also shown (blue).

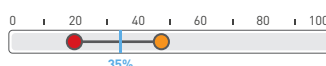
#### Met need for contraception



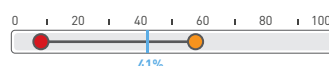
#### Antenatal care (4 visits)



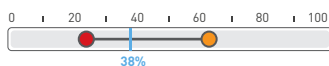
#### Prevention of mother to child transmission



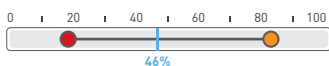
#### Skilled birth attendants



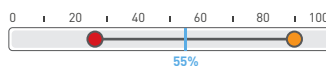
#### Post natal care coverage



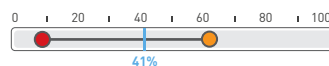
#### Exclusive breast feeding



#### DPT 3 coverage



#### Pneumonia care seeking



Aenean gravida rutrum suscipit. Aliquam eget enim blandit, viverra dui quis, blandit tellus. Vivamus mi dui, commodo vitae enim non, accumsan mattis sem. Sed facilisis porta sapien, non semper magna ullamcorper non. Ut et metus elit. Vestibulum sagittis diam arcu, eu hendrerit ante malesuada id. Nullam rutrum justo nibh, sit amet euismod nunc ornare. Aenean gravida rutrum suscipit. Aliquam eget enim blandit, viverra dui quis, blandit tellus. Vivamus mi dui, commodo vitae enim non, accumsan mattis sem. Sed facilisis porta sapien, non semper magna ullamcorper non. Ut et metus elit. Vestibulum sagittis diam arcu, eu hendrerit ante malesuada id. Nullam rutrum justo nibh, sit amet euismod nunc ornare. Vivamus mi dui, commodo vitae enim non, accumsan mattis sem. Sed facilisis porta sapien, non semper magna ullamcorper non. Ut et metus elit. Vestibulum sagittis diam arcu, eu hendrerit ante malesuada id. Nullam rutrum justo nibh, sit amet euismod nunc ornare. Vivamus mi dui, commodo vitae enim non, accumsan mattis sem. Sed facilisis porta sapien, non semper magna ullamcorper non. Ut et metus elit. Vestibulum sagittis diam arcu, eu hendrerit ante malesuada id. Nullam rutrum justo nibh, sit amet euismod nunc ornare. Vivamus mi dui, commodo vitae enim non, accumsan mattis sem. Sed facilisis porta sapien, non semper magna ullamcorper non. Ut et metus elit. Vestibulum sagittis diam arcu, eu hendrerit ante malesuada id. Nullam rutrum justo nibh, sit amet euismod nunc ornare. Vivamus mi dui, commodo vitae enim non, accumsan mattis sem.

## Better Information

### Vital Events

% of births registered	7%
% of deaths registered	NO DATA
MDSR policy in place including notification within 24 hrs	YES
CRVS improvement plan in place	YES

### Health Indicators

Statistics for all 8 coverage indicators are available, disaggregated by equity stratifiers.	YES
Data for all 3 impact indicators are available based on data collected in the preceding 3 years, disaggregated by equity stratifiers.	NO

### Innovation and eHealth

National eHealth strategy and plan in place and implemented	NO DATA
---	---------

## Better Resources

### Country Compacts

Country-led reporting system is in place for externally funded expenditure and predictable commitments	YES
--	-----

### Resource Tracking

Total Health expenditure tracked by financing source per capita	NO
Total public sector health expenditure per capita (% of GDP)	44
Total RMNCH expenditure per capita tracked by financing source	NO
Total annual RMNCH expenditure (US\$)	NO DATA

### Reaching Women and Children

Percentage of national health expenditure used for RMNCH	%
--	---

## Better Oversight

### National Oversight

Country has conducted annual national health sector review process in the past year	YES
Mutual assessment of progress in implementing agreed health sector commitments exists	YES

### Transparency

A health sector performance report for the preceding year is available in the public domain.	NO
--	----