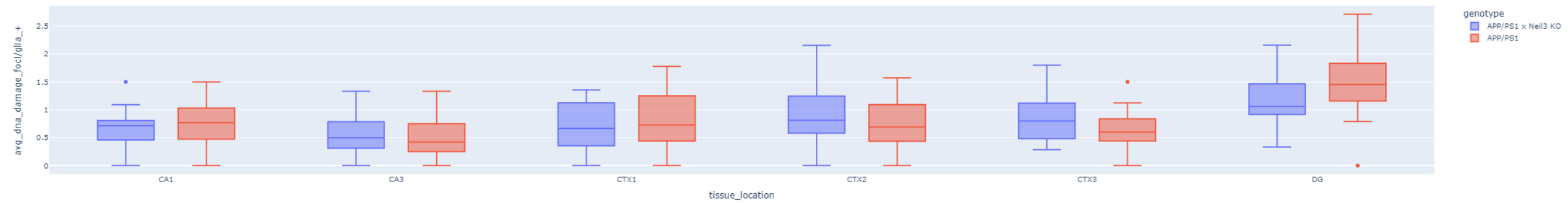
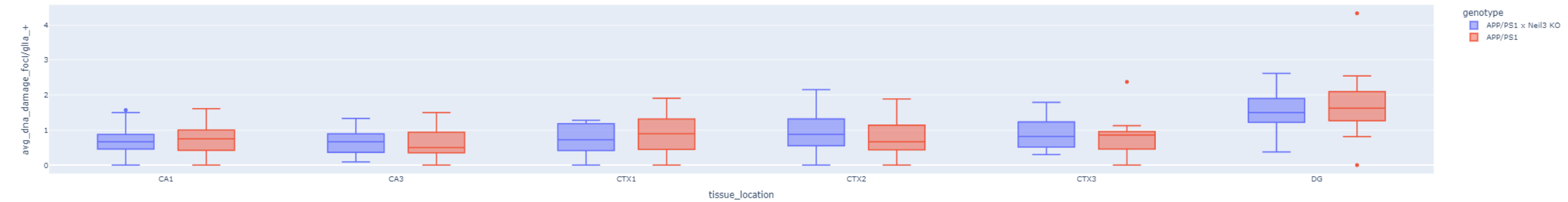


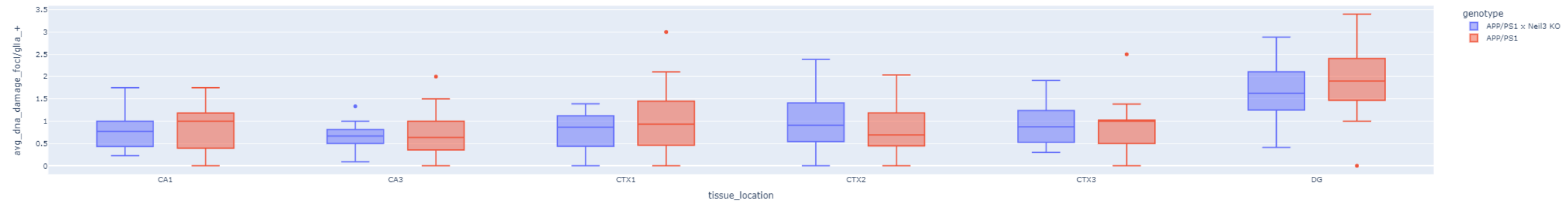
DNA Damage in Glia Nuclei by Tissue Location and Genotype (sex-aggregated) - Auto stain QC - qc\_cellpdia30\_sigma6\_dilrad4\_gliathr20



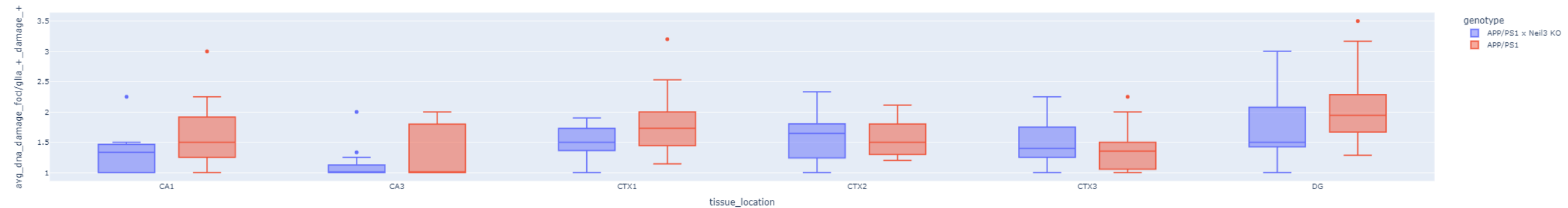
DNA Damage in Glia Nuclei by Tissue Location and Genotype (sex-aggregated) - Auto stain QC - qc\_cellpdia30\_sigma7\_dilrad4\_gliathr20



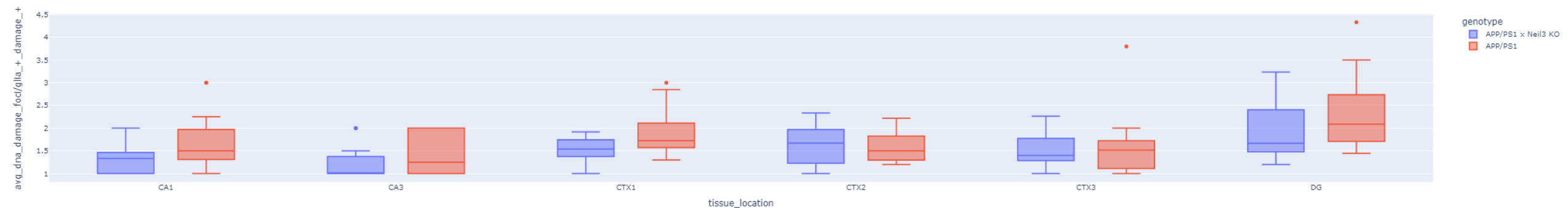
DNA Damage in Glia Nuclei by Tissue Location and Genotype (sex-aggregated) - Auto stain QC - qc\_cellpdia30\_sigma8\_dilrad4\_gliathr20



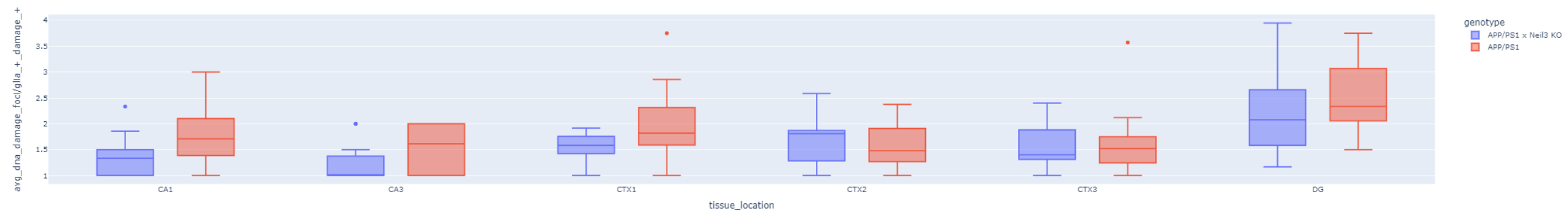
DNA Damage in Damaged Glia Nuclei by Tissue Location and Genotype (sex-aggregated) - Auto stain QC - qc\_cellpdia30\_sigma6\_dilrad4\_gliathr20



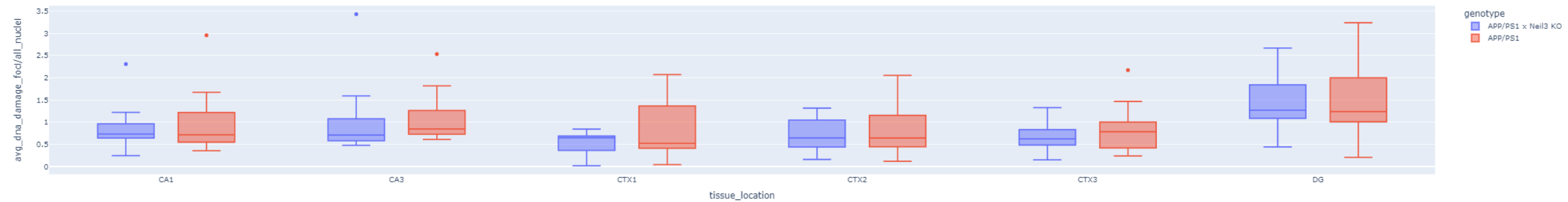
DNA Damage in Damaged Glia Nuclei by Tissue Location and Genotype (sex-aggregated) - Auto stain QC - qc\_cellpdia30\_sigma7\_dilrad4\_gliathr20



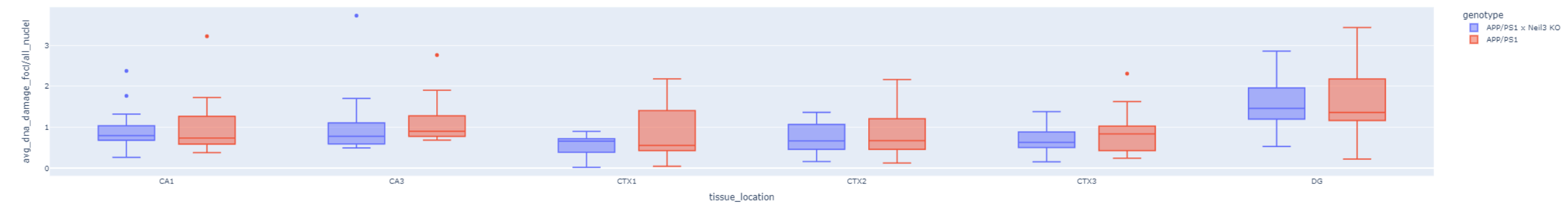
DNA Damage in Damaged Glia Nuclei by Tissue Location and Genotype (sex-aggregated) - Auto stain QC - qc\_cellpdia30\_sigma8\_dilrad4\_gliathr20



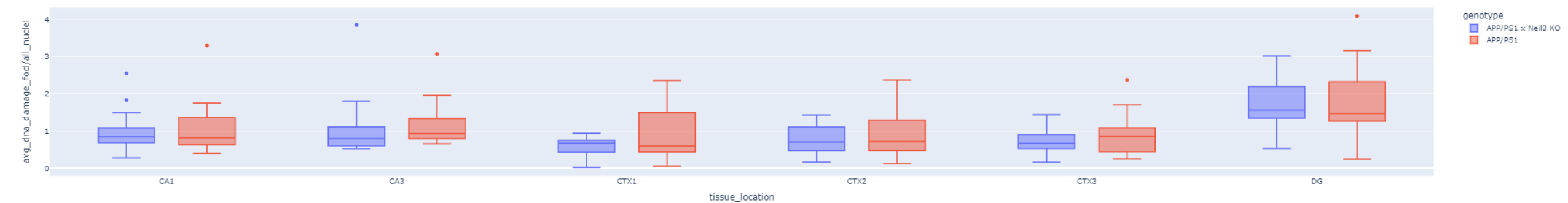
DNA Damage in All Nuclei by Tissue Location and Genotype (sex-aggregated) - Auto stain QC - qc\_cellpdia30\_sigma6\_dilrad4\_gliathr20



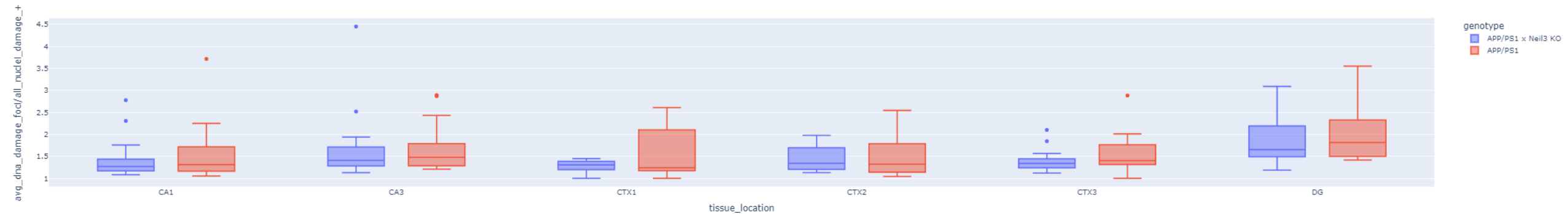
DNA Damage in All Nuclei by Tissue Location and Genotype (sex-aggregated) - Auto stain QC - qc\_cellpdia30\_sigma7\_dilrad4\_gliathr20



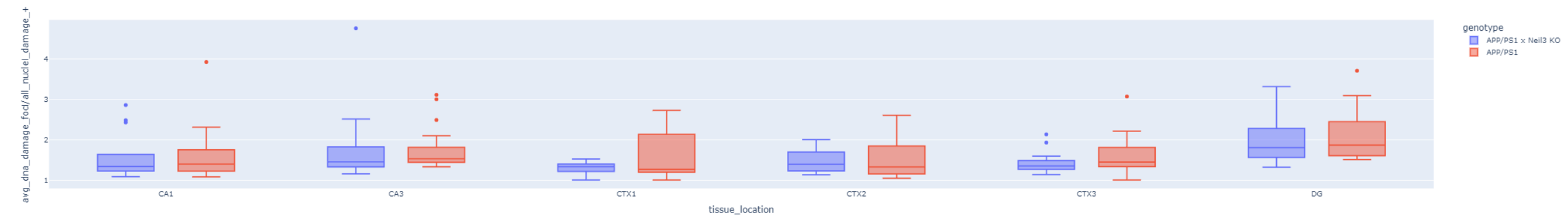
DNA Damage in All Nuclei by Tissue Location and Genotype (sex-aggregated) - Auto stain QC - qc\_cellpdia30\_sigma8\_dilrad4\_gliathr20



DNA Damage in Damage+ Nuclei by Tissue Location and Genotype (sex-aggregated) - Auto stain QC - qc\_cellpdia30\_sigma6\_dilrad4\_gliathr20



DNA Damage in Damage+ Nuclei by Tissue Location and Genotype (sex-aggregated) - Auto stain QC - qc\_cellpdia30\_sigma7\_dilrad4\_gliathr20



DNA Damage in Damage+ Nuclei by Tissue Location and Genotype (sex-aggregated) - Auto stain QC - qc\_cellpdia30\_sigma8\_dilrad4\_gliathr20

