

BANK LOAN REPORT | SUMMARY

Total loan Applications

38.6K

MTD 4.3K MOM 6.9%

Total Funded Amount

\$435.8M

MTD \$54.0M MOM 13.0%

Total Amount Received

\$473.1M

MTD \$58.1M MOM 15.8%

Average Interest Rate

12.0%

MTD 12.4% MOM 3.5%

Average DTI

13.3%

MTD 13.7% MOM 2.7%

Summary

Overview

Details

Sate

All

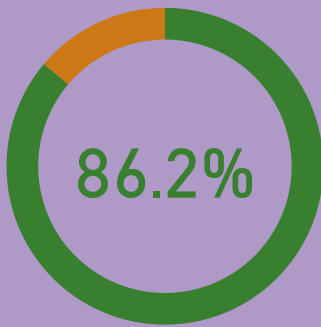
Grade

All

Purpose

All

Good Loan Issued



Good Loan Applications

33K

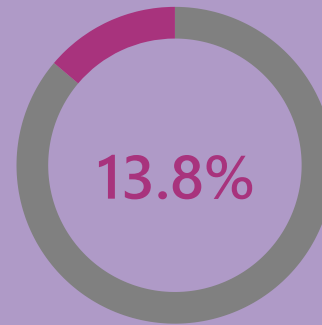
Good Loan Funded Amount

\$370.2M

Good Loan Received Amount

\$435.8M

Bad Loan Issued



Bad Loan Applications

5K

Bad Loan Applications

\$65.5M

Bad Loan Applications

\$37.3M

Loan Status

loan_status	Total_loan_Applications	Total_funded_amount	Total_Amount_Received	MTD_Funded_Amount	MTD_Total_Received_Amount	Average_interest_rate	AVG_DTI
Current	1098	\$1,88,66,500	\$2,41,99,914	\$39,46,625	\$49,34,318	15.10%	14.72%
Charged Off	5333	\$6,55,32,225	\$3,72,84,763	\$87,32,775	\$53,24,211	13.88%	14.00%
Fully Paid	32145	\$35,13,58,350	\$41,15,86,256	\$4,13,02,025	\$4,78,15,851	11.64%	13.17%
Total	38576	\$43,57,57,075	\$47,30,70,933	\$5,39,81,425	\$5,80,74,380	12.05%	13.33%

BANK LOAN REPORT | Overview

Summary

Overview

Details

Select Measure

Total_loan_Ap... ▾

Sate

All ▾

Grade

All ▾

Good Vs Bad Loan

All ▾

Total loan
Applications

38.6K

MTD MOM
4.3K 6.9%

Total Funded
Amount

\$435.8M

MTD MOM
\$54.0M 13.0%

Total Amount
Received

\$473.1M

MTD MOM
\$58.1M 15.8%

Average Interest
Rate

12.0%

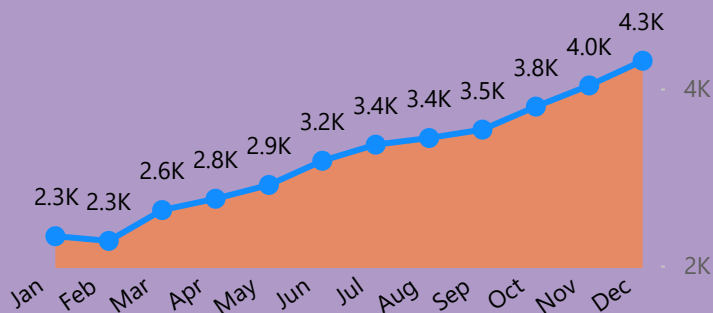
MTD MOM
12.4% 3.5%

Average DTI

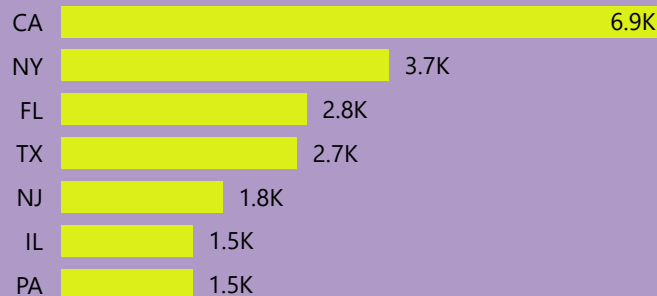
13.3%

MTD MOM
13.7% 2.7%

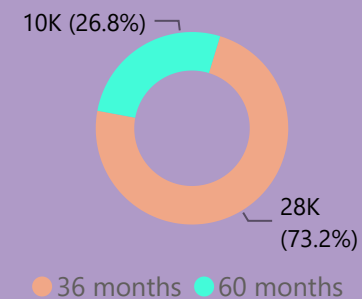
Total_loan_Applications by Month




Total_loan_Applications by address_state



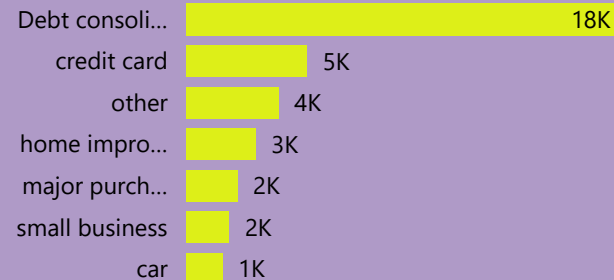
Total_loan_Applications by Term



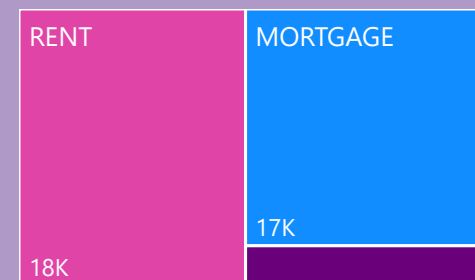
Total_loan_Applications by Employee Length



Total_loan_Applications by Purpose



Total_loan_Applications by home_ownership



BANK LOAN REPORT | Overview

Total loan
Applications

38.6K

MTD MOM
4.3K 6.9%

Total Funded
Amount

\$435.8M

MTD MOM
\$54.0M 13.0%

Total Amount
Received

\$473.1M

MTD MOM
\$58.1M 15.8%

Average Interest
Rate

12.0%

MTD MOM
12.4% 3.5%

Average DTI

13.3%

MTD MOM
13.7% 2.7%

Summary

Overview

Details

Sate

All

Grade

All

Good Vs Bad Loan

All

id	purpose	home_ownership	grade	sub_grade	issue_date	Total_funded_amount	int_rate	installment	Total_Amount_Received
1068350	car	MORTGAGE	A	A1	01 January 2021	\$3,500	0.06	106.53	\$3,835
1072053	car	RENT	E	E1	01 January 2021	\$3,000	0.19	109.43	\$3,939
1069243	car	RENT	C	C5	05 January 2021	\$12,000	0.16	421.65	\$3,522
178977	small business	MORTGAGE	B	B4	08 January 2021	\$25,000	0.10	802.47	\$7,222
190846	home improvement	RENT	E	E2	08 January 2021	\$25,000	0.14	851.41	\$7,662
191730	Debt consolidation	RENT	E	E4	08 January 2021	\$20,000	0.14	687.25	\$24,741
192299	other	RENT	D	D4	08 January 2021	\$16,000	0.13	537.57	\$19,362
192311	Debt consolidation	RENT	B	B4	08 January 2021	\$10,000	0.10	320.99	\$10,995
192616	Debt consolidation	MORTGAGE	B	B5	08 January 2021	\$12,000	0.10	386.99	\$13,865
193452	small business	RENT	A	A5	08 January 2021	\$10,000	0.08	315.12	\$11,344
193586	major purchase	RENT	C	C2	08 January 2021	\$9,000	0.11	292.91	\$10,545
193630	Debt consolidation	RENT	A	A4	08 January 2021	\$4,000	0.08	125.48	\$4,443
194565	Debt consolidation	RENT	B	B3	08 January 2021	\$10,000	0.08	300.45	\$10,000