

Assignment-4 Part-1

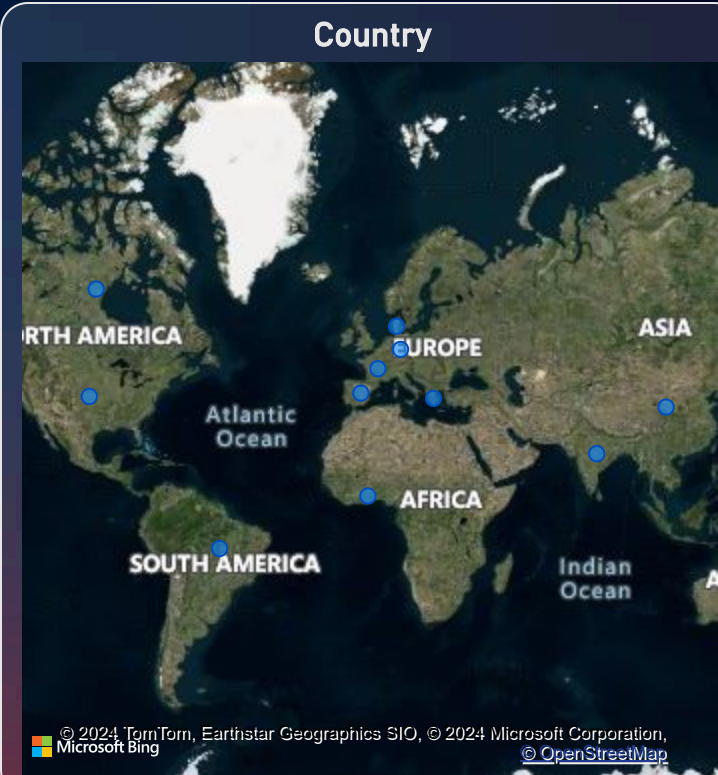
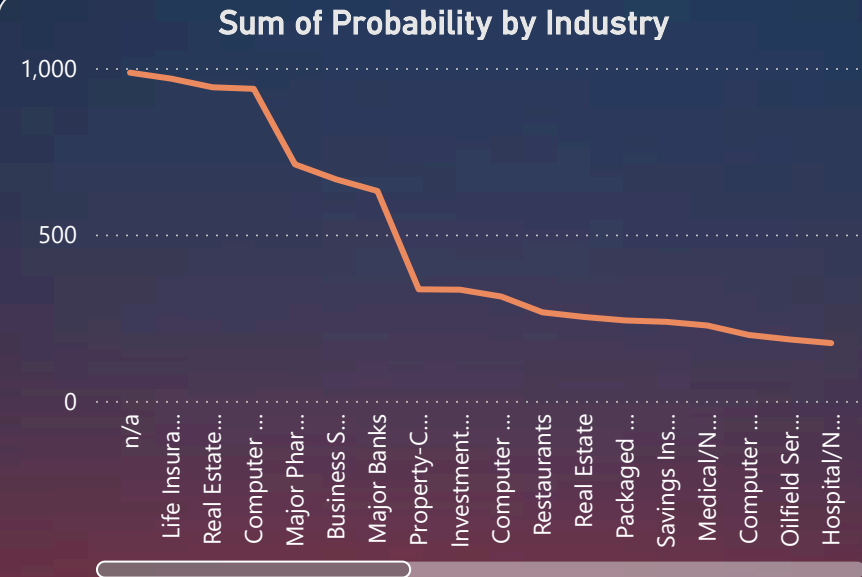
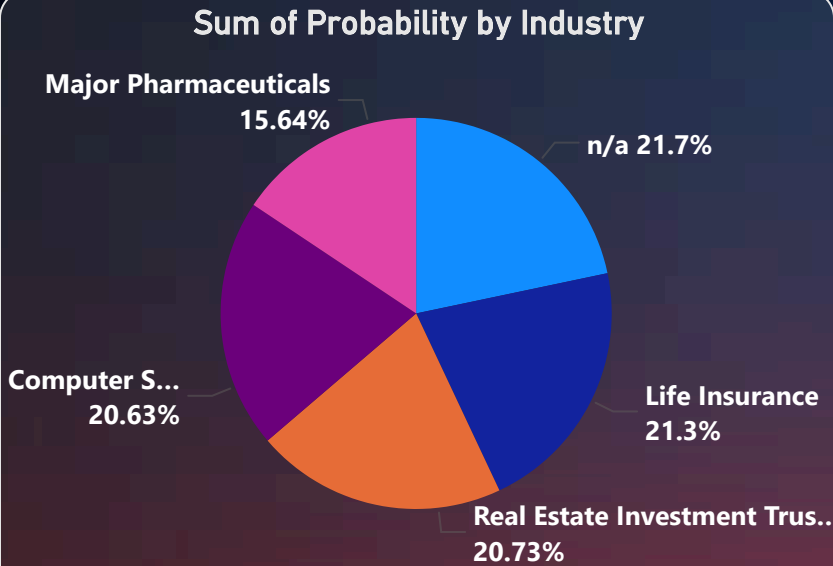
Country

- ☐ Select all
- ☐ Brazil
- ☐ Canada
- ☐ China
- ☐ Denmark
- ☐ France
- ☐ Germany
- ☐ Ghana
- ☐ Greece
- ☐ India
- ☐ Japan
- ☐ Spain
- ☐ United States

Country	Account Name
United States	A. Datum Corporation (U.S.)
United States	Abbott Group (Andorra)
United States	Abbott Group (Florida)
United States	Abbott LLC (Hawaii)
Ghana	Abbott-Ferry
United States	Abernathy-Kulas
United States	Altenwerth-Halvorson
United States	Ankunding-Robel
Japan	Bartell, Harris and Bartell
United States	Bartoletti Inc
United States	Bashirian-Torp
Brazil	Batz, Lesch and Wiza
United States	Batz-Harvey
United States	Baumbach Inc
Spain	Bayer, O'Connell and Auer

Country	Count of Account Number
United States	199
Canada	14
Denmark	14
Brazil	10
China	9
Greece	9
India	9
Japan	9
Germany	8
Ghana	7
Spain	7
France	5
Total	300

Assignment 4 - Part 2



Country

All

▼

Country	Industry	Sum of Profitibilty
Denmark	Water Supply	0.90
United States	Water Supply	1.90
Brazil	Transportation Services	5.30
Denmark	Transportation Services	0.10
United States	Transportation Services	3.90
Canada	Telecommunications Equipment	1.90
Japan	Telecommunications Equipment	1.60
United States	Telecommunications Equipment	33.50
United States	Specialty Foods	10.40
Brazil	Savings Institutions	2.60
Denmark	Savings Institutions	3.00
Total		6,190.80

