

Slicer

Market

- ☐ Africa
- ☐ APAC
- ☐ Canada
- ☐ EMEA
- ☐ EU
- ☐ LATAM
- ☐ US

Amazon Sales Analysis Report

Slicer

Category

- ☐ Furniture
- ☐ Office Supplies
- ☐ Technology

Sum of Sales by City



Quantity

178K

Sales

12.64M

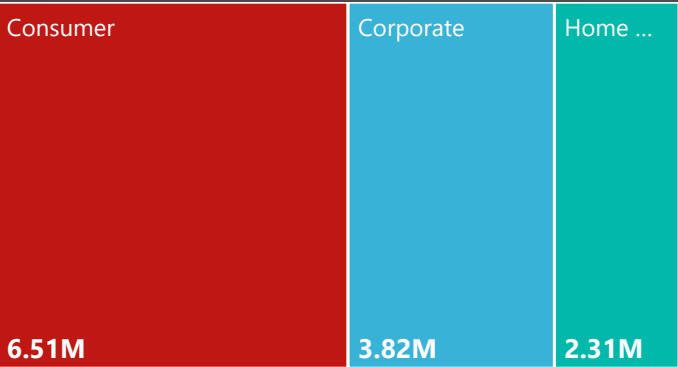
Profit

1.47M

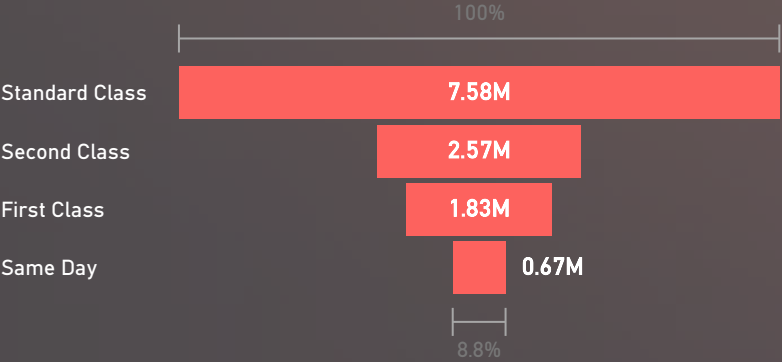
Shipping Cost

1.35M

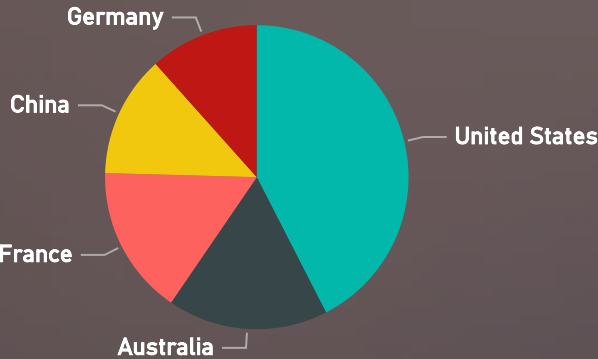
Sum of Sales by Segment



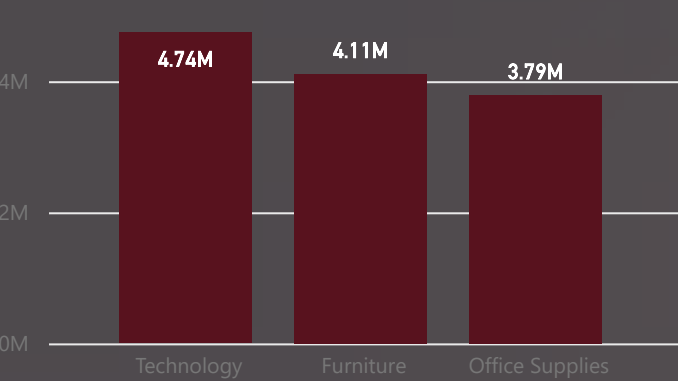
Sum of Sales by Ship Mode



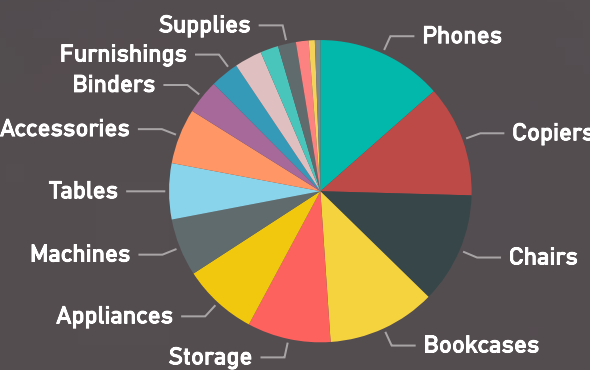
Sum of Sales by Country



Sum of Sales by Category



Sum of Sales by Sub-Category



Sum of Sales by Market

