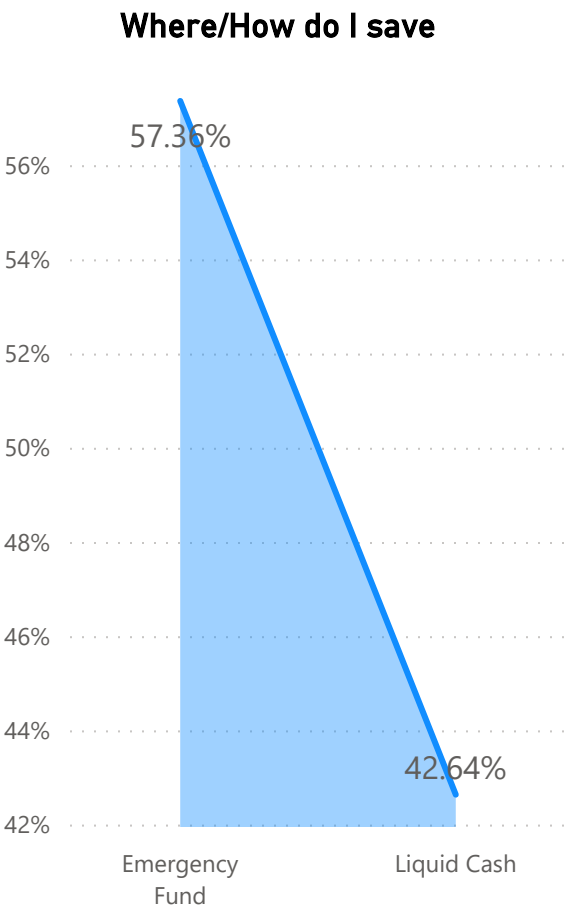
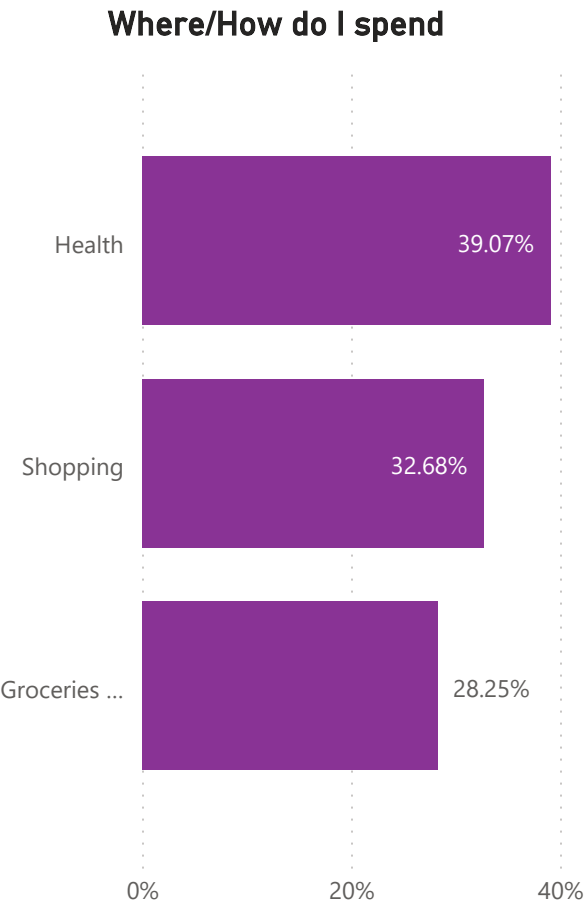

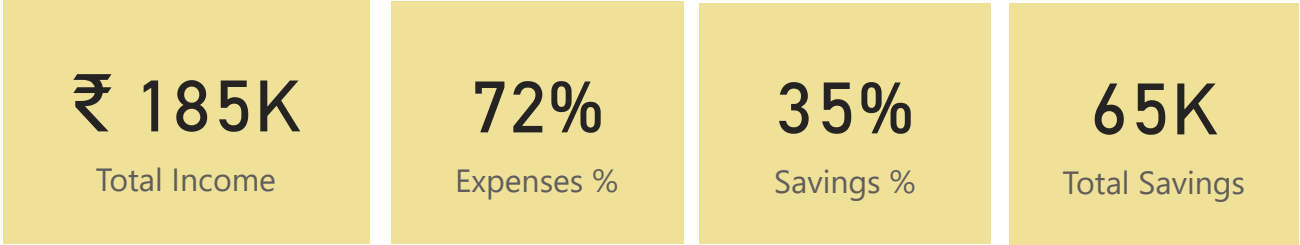


Finance Dashboard



Year

2018

2019

2020

2021

Date

Jan 18

Feb 18

Mar 18

Apr 18

May 18

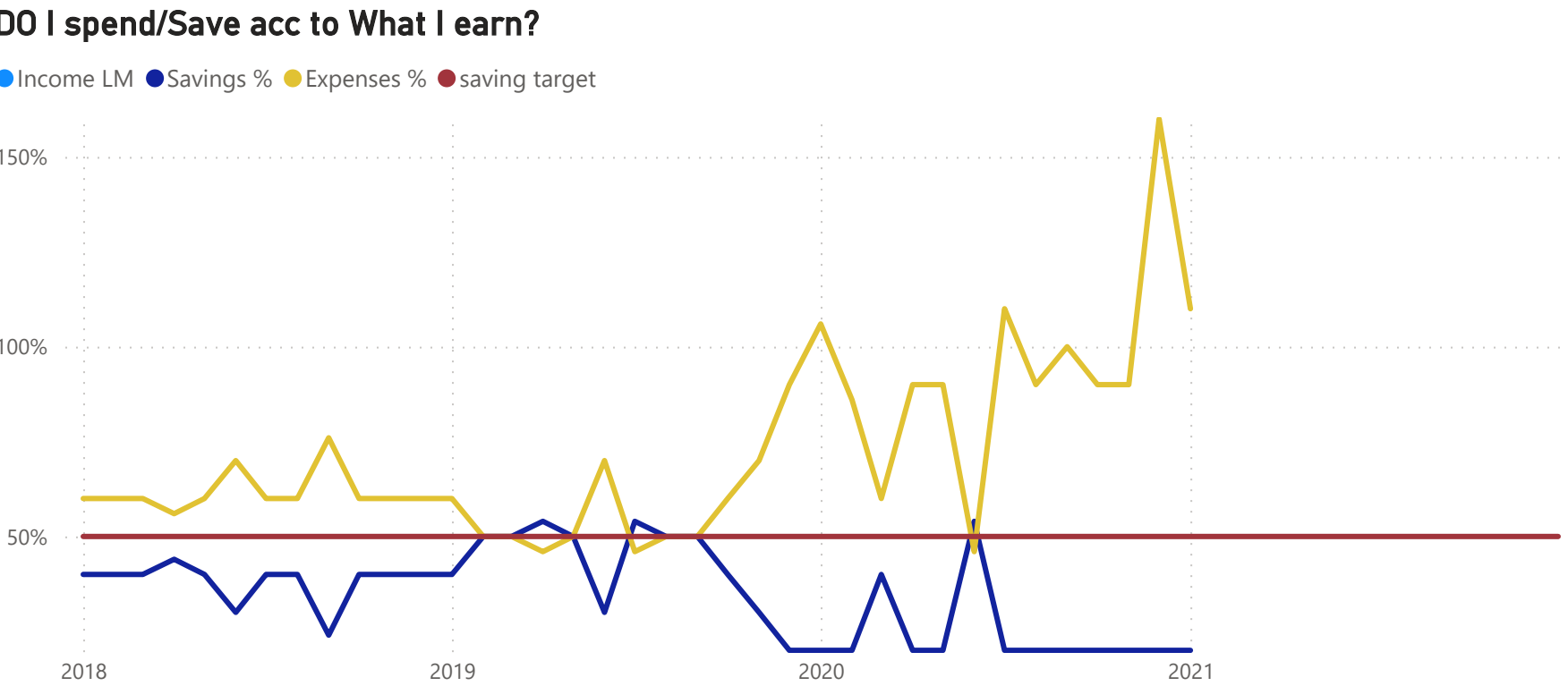
Jun 18

Jul 18

Aug 18

Sep 18

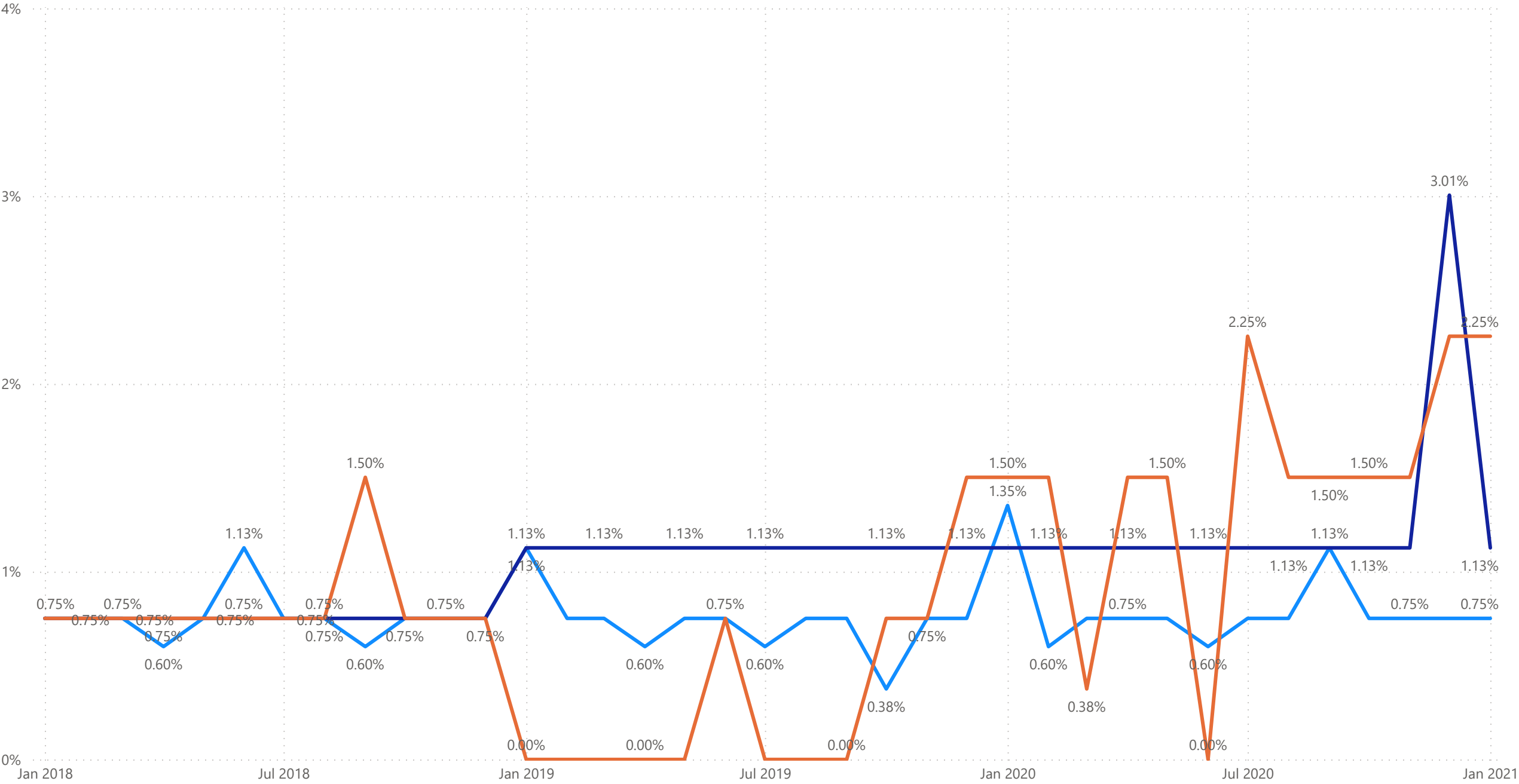
Oct 18



Detailed Statement					
Type	2018	2019	2020	2021	Total
Expense	₹ 37,100.00	₹ 34,600.00	₹ 55,900.00	₹ 5,500.00	₹ 1,33,100.00
Groceries & Food	₹ 12,100.00	₹ 11,600.00	₹ 12,900.00	₹ 1,000.00	₹ 37,600.00
Health	₹ 12,000.00	₹ 18,000.00	₹ 20,500.00	₹ 1,500.00	₹ 52,000.00
Shopping	₹ 13,000.00	₹ 5,000.00	₹ 22,500.00	₹ 3,000.00	₹ 43,500.00
Income	₹ 60,000.00	₹ 60,000.00	₹ 60,000.00	₹ 5,000.00	₹ 1,85,000.00
Pocket Money	₹ 60,000.00	₹ 60,000.00	₹ 60,000.00	₹ 5,000.00	₹ 1,85,000.00
Savings	₹ 22,900.00	₹ 25,900.00	₹ 14,700.00	₹ 1,000.00	₹ 64,500.00
Emergency Fund	₹ 12,000.00	₹ 12,000.00	₹ 12,000.00	₹ 1,000.00	₹ 37,000.00
Liquid Cash	₹ 10,900.00	₹ 13,900.00	₹ 2,700.00	₹ 0.00	₹ 27,500.00
Total	₹ 1,20,000.00	₹ 1,20,500.00	₹ 1,30,600.00	₹ 11,500.00	₹ 3,82,600.00

%GT Total Expenses and First Component by Year, Quarter, Month, Day and Component

Component Groceries & Food Health Shopping



%GT Total Savings and First Component by Year, Quarter, Month, Day and Component

Component ● Emergency Fund ● Liquid Cash

