

# Credit Card Transaction Report

Q4

Q3

Q2

Q1

WEEK Start Date

All



Revenue

55M

Total Interest

7.84M

Amount

45M

Volume

656K

Silver

Blue

Gold

Platinum

F

M

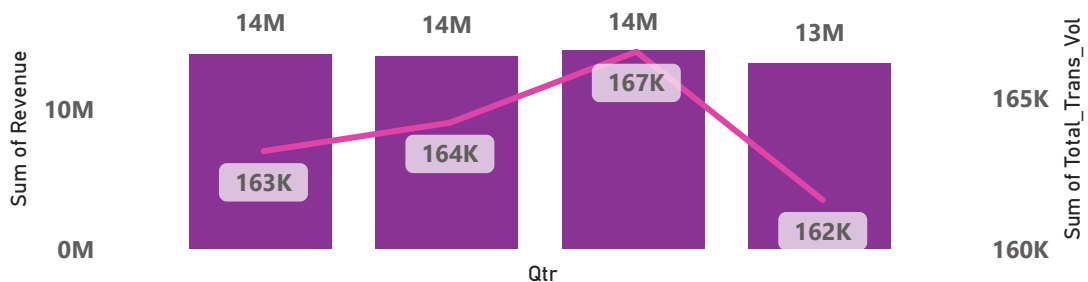
MODERATE

LOW

HIGH

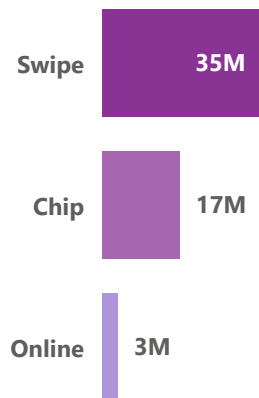
Qtr Revenue and Total Transaction Count

Sum of Revenue Sum of Total\_Trans\_Vol

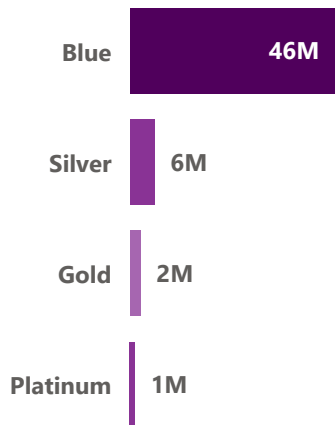


Card_Category	Sum of Revenue	Sum of Total_Trans_Amt	Sum of Interest_Earned
Platinum	1135608	953314	1,61,629.05
Gold	2454072	2024078	3,73,784.16
Silver	5586332	4586746	8,12,081.28
Blue	46139398	36957875	64,95,887.74
Total	55315410	44522013	78,43,382.23

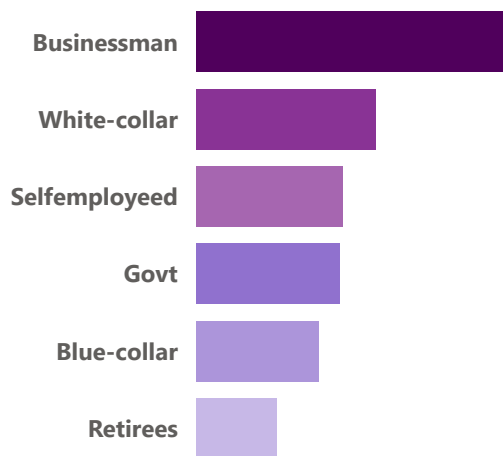
Revenue by Chip



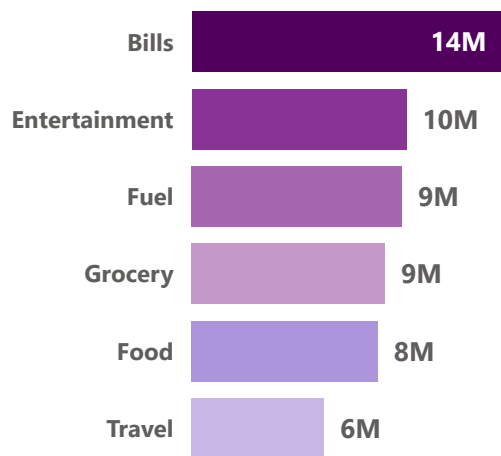
Revenue by Card Cate...



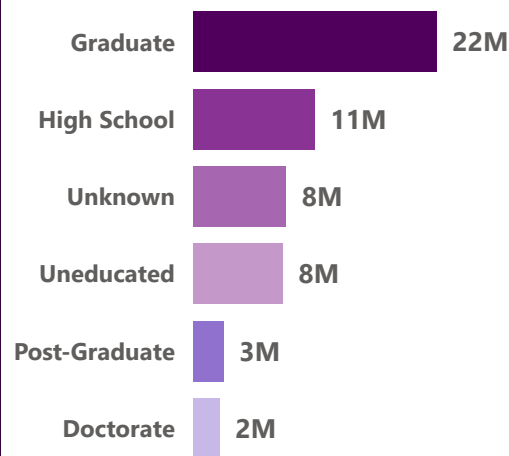
Revenue by Customer Occupati...



Revenue by Expenditure Type



Revenue by Education Level



# Credit Card Customer Report

Q4

Q3

Q2

Q1

WEEK Start Date

All



Revenue

55M

Total Interest

8M

Income

576M

CSS

3.19

Silver

Blue

Gold

Platinum

F

M

739.07M

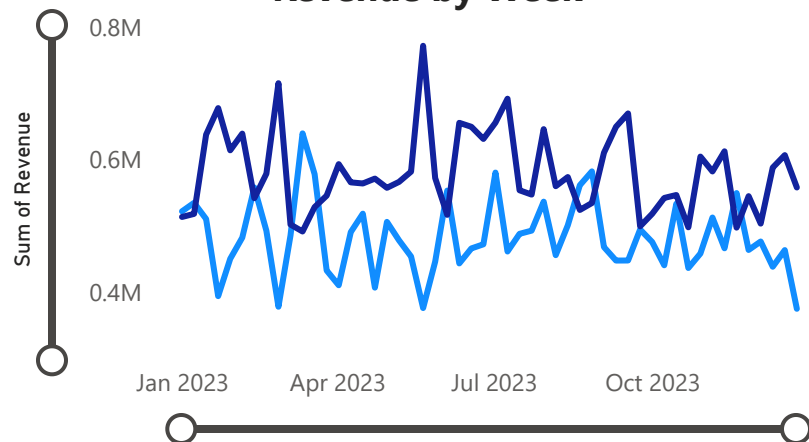
738.93M

Swipe

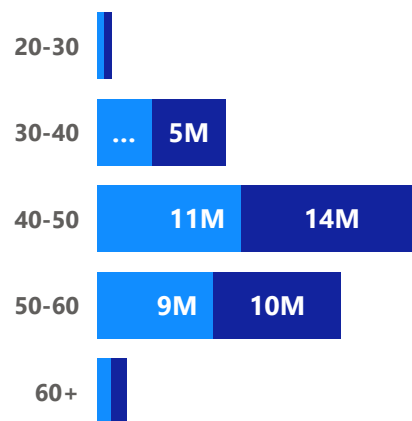
Online

Chip

Revenue by Week

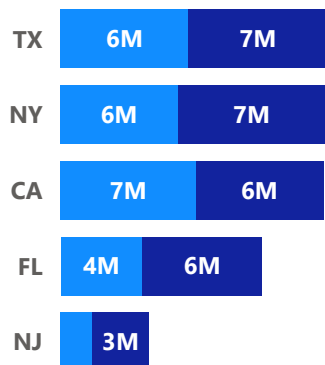


Revenue by Age Group

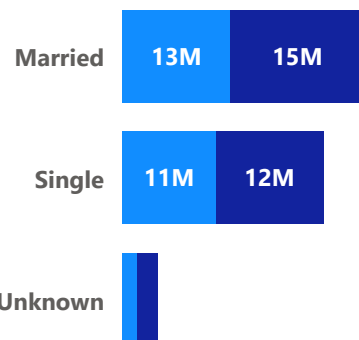


Customer_Job	Sum of Revenue	Sum of Income	Sum of Interest_Earned
Businessman	17387832	186959919	25,39,390.31
White-collar	10114656	103930055	14,41,073.93
Govt	8111701	88773989	11,60,016.37
Selfemployeed	8261758	75313288	11,19,741.81
Blue-collar	6904279	72262158	9,52,800.57
Retirees	4535184	48675030	6,30,359.24
Total	55315410	575914439	78,43,382.23

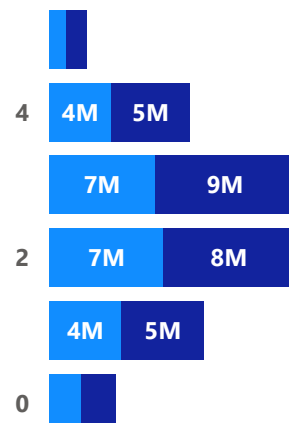
Revenue by States



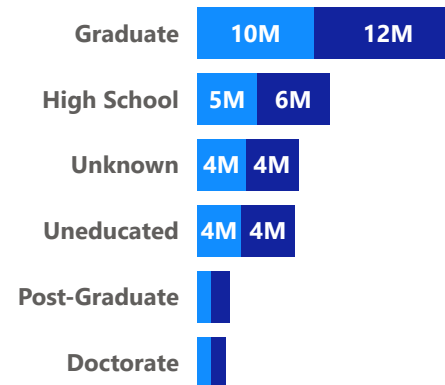
Revenue by Marital Status



Revenue by Dependent



Revenue by Education Level



Revenue by Income Group

