

HOME

LOAN ANALYSIS

DEPOSIT ANALYSIS

SUMMARY



BANKING DASHBOARD

LOAN ANALYSIS

DEPOSIT ANALYSIS

SUMMARY

Joining Year

2013

2018

2019

2020

2021

Gender

Female

Male

Total Clients

3000

Total Loan

4.38bn

Total Deposit

3.77bn

Checking Accounts

963.28M

Savings Accounts

698.73M

Business Lending

2.60bn

[HOME](#)[LOAN ANALYSIS](#)[DEPOSIT ANALYSIS](#)[SUMMARY](#)

Joining Year

2013

2018

2019

2020

2021

Banking Relationship

Commercial

Institutional

Private Bank

Retail

Gender

Female

Male

Institutional Advisor

All

Total Loan

4.38bn

Bank Loan

1.77bn

Business Lending

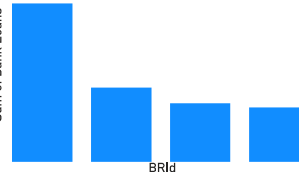
2.60bn

CC Balance

9.53M

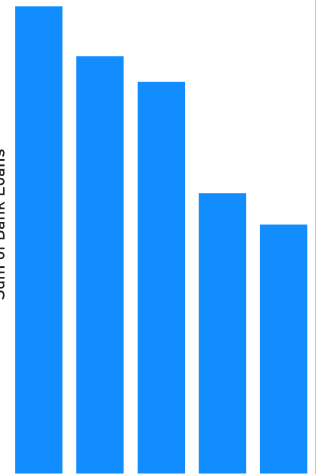
Bank Loan by BR

Sum of Bank Loans

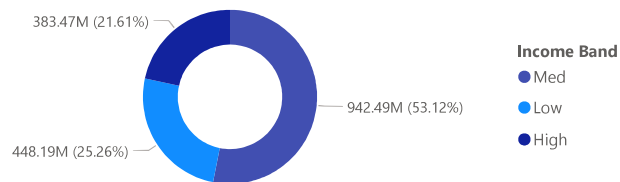


Bank Loan by Occupation

Sum of Bank Loans

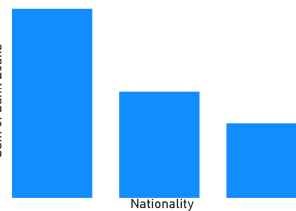


Bank Loan by Income Band



Bank Loan by Nationality

Sum of Bank Loans



[HOME](#)[LOAN ANALYSIS](#)[DEPOSIT ANALYSIS](#)[SUMMARY](#)

Joining Year

[2013](#)[2018](#)[2019](#)[2020](#)[2021](#)

Banking Relationship

[Commercial](#)[Institutional](#)[Private Bank](#)[Retail](#)

Gender

[Female](#)[Male](#)

Institutional Advisor

[All](#)

Total Deposit

3.77bn

Bank Deposit

2.01bn

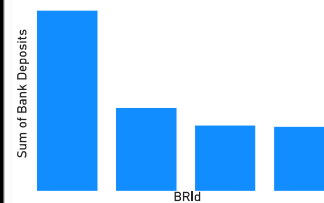
Saving Account Amount

698.73M

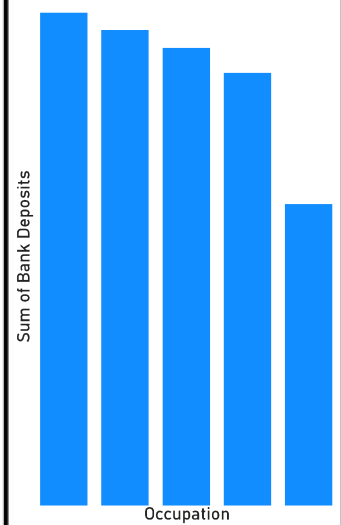
Checking Account Amount

963.28M

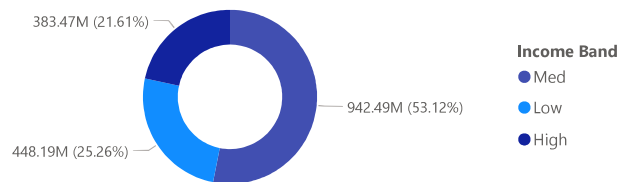
Bank Deposit by BR



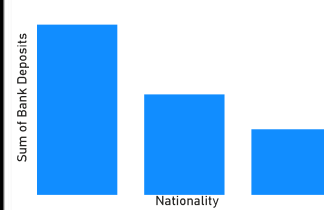
Bank Deposit by Occupation



Bank Deposit by Income Band



Bank Deposit by Nationality



[HOME](#)[LOAN ANALYSIS](#)[DEPOSIT ANALYSIS](#)[SUMMARY](#)

Joining Year

[2013](#)[2018](#)[2019](#)[2020](#)[2021](#)

Banking Relationship

[Commercial](#)[Institutional](#)[Private Bank](#)[Retail](#)

Gender

[Female](#)[Male](#)

Institutional Advisor

[All](#)

Total Clients

3000

Total Loans

4.38bn

Bank Loan

1.77bn

Business Lending

2.60bn

Total Deposit

3.77bn

Total Properties Owned

4556

Bank Deposit

2.01bn

Checking Account Amount

0.96bn

Total CC Amount

9.53M

Saving Account Amount

0.70bn

Foreign Currency Amount

0.09bn

Engagement Amount

4.45bn