

POWER BI
Credit Card Analysis Report By-
Aditya Joshi

Credit Card Transaction Dashboard

M

F

Week_num2

All

Revenue

55M

Total Transction Amount

44.5M

Profit

10.8M

Cost

973K

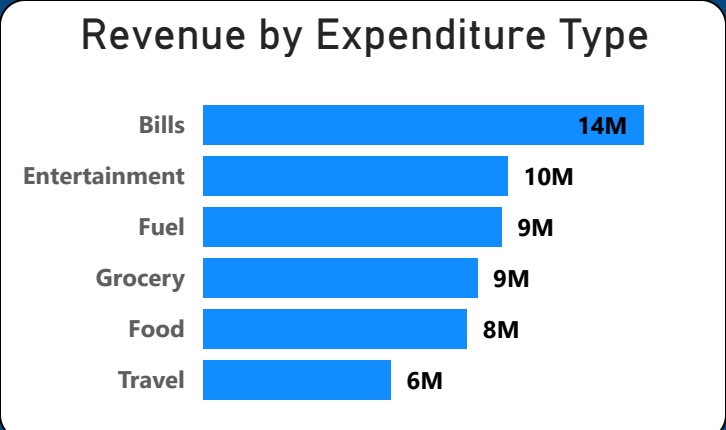
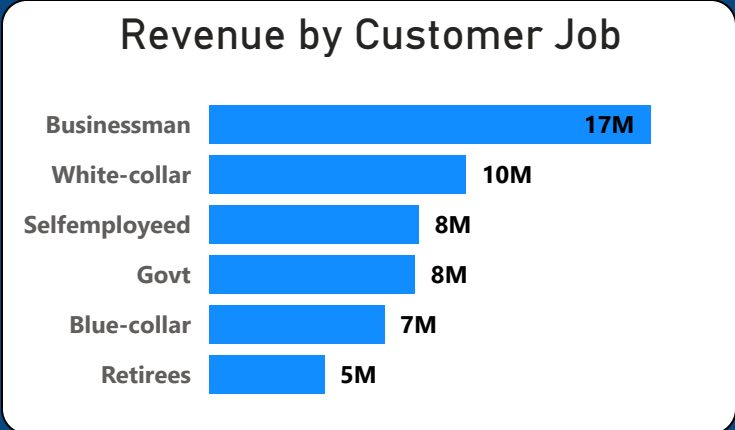
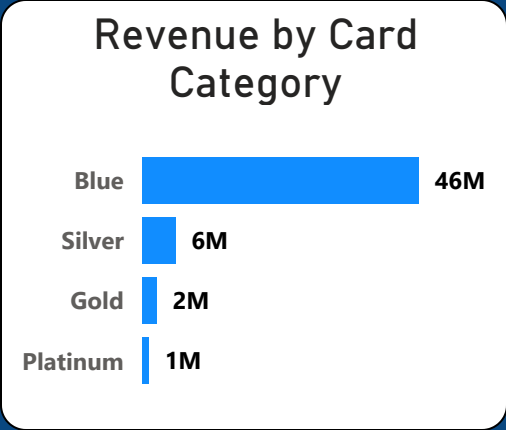
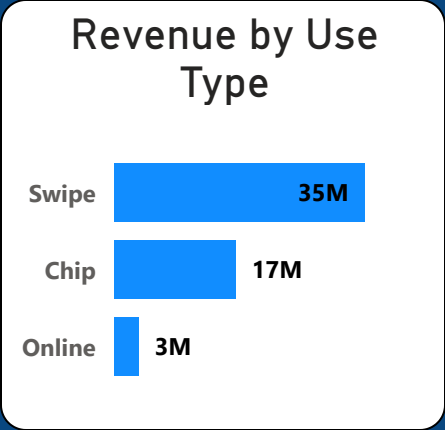
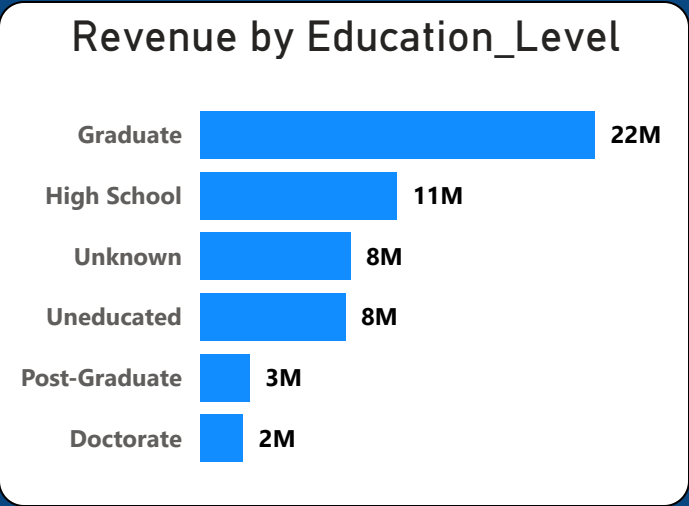
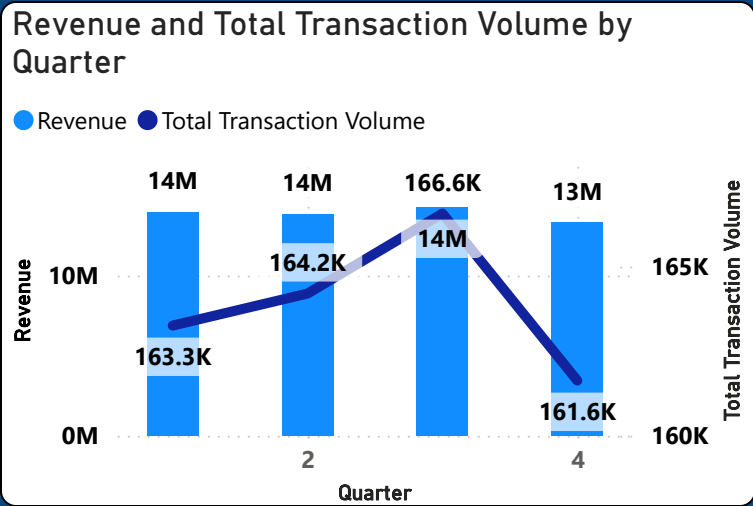
Avg Revenue per Card

5.47K

Net Interest Margin (%)

66.73

Net Interest Margin			
Card Category	people(%)	Revenue(%)	Profit Margin(%)
Blue	91.16	83.41	19.90
Silver	6.32	10.10	17.89
Gold	1.86	4.44	17.52
Platinum	0.66	2.05	16.05
Total	100.00	100.00	19.51



Credit Card Customer Dashboard

Revenue

55M

Total Transction Amount

44.5M

Average Income

57K

CSS

3.19

Profit Margin (%)

19.5

Average Credit Score

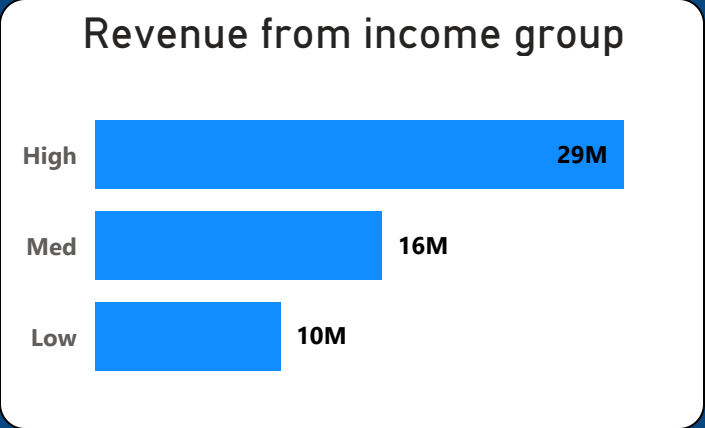
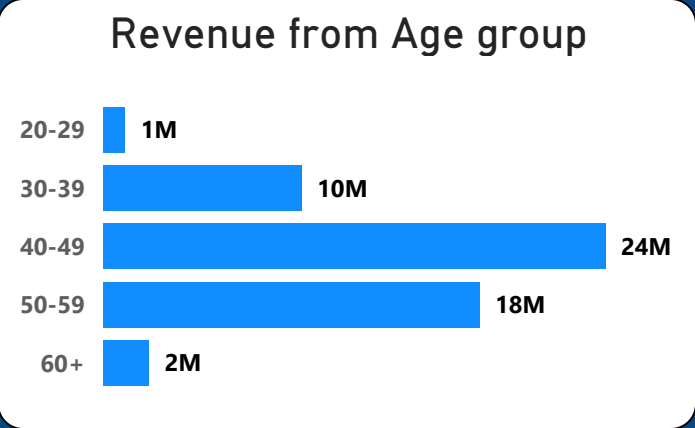
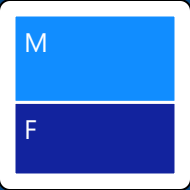
670

Delinquent Rate (%)

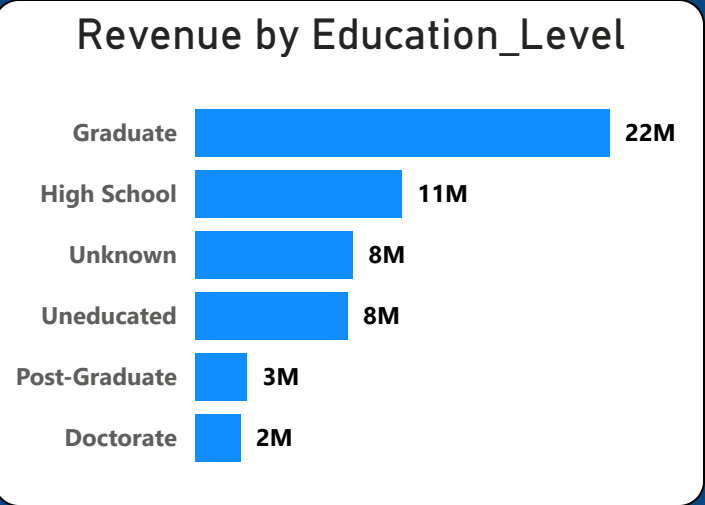
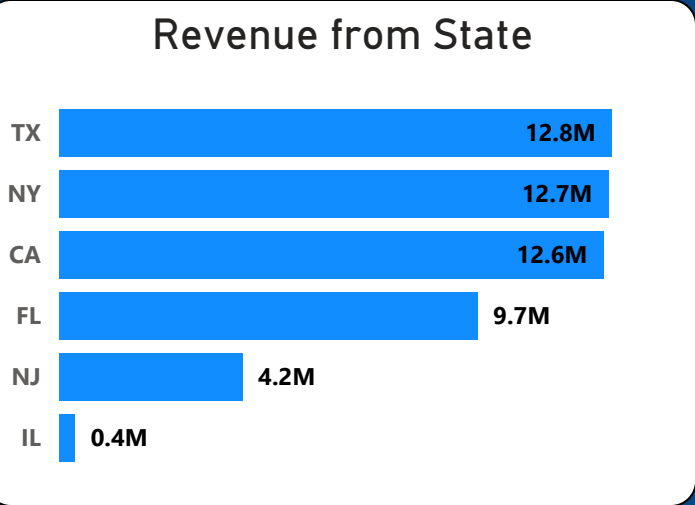
6.07

Activation Rate (%)

57.47



Customer_Job	people(%)	Revenue %	Profit Margin (%)
Selfemployeed	25.47	14.94	22.59
Businessman	18.81	31.43	17.84
Blue-collar	15.62	12.48	20.50
White-collar	15.26	18.29	18.71
Govt	15.09	14.66	19.77
Retirees	9.75	8.20	20.11
Total	100.00	100.00	19.51



Weekly Analysis

Week_num2	Current_week_revenue	Previous_week_revenue	wow_revenue
1	1035629		
2	1053089	1035629	0.02
3	1148250	1053089	0.09
4	1071919	1148250	-0.07
5	1064578	1071919	-0.01
6	1121745	1064578	0.05
7	1099909	1121745	-0.02
Total	933134	1070439	-0.13

Highest Revenue

1.2M

Highest Revenue
Week Name

Week-27

Current Week Value

933.1K

Sum of Revenue by Week_num2

