

Credit Card Customer Report

Revenue

55M

Total Interest

7.84M

Income

576M

CSS

3.19

M

F

week start date

All

Q4

Q3

Q2

Q1

Income group

High

Low

Med

Silver

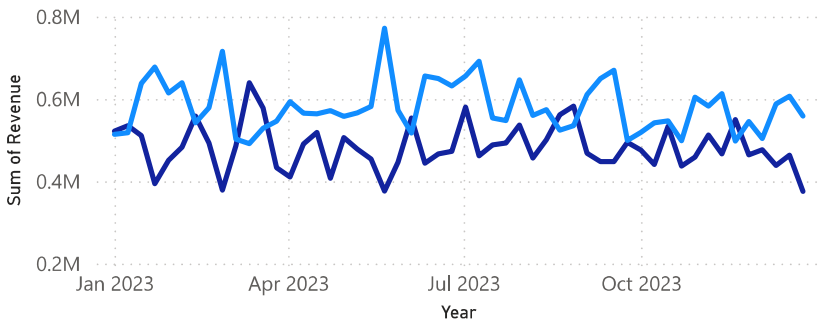
Blue

Gold

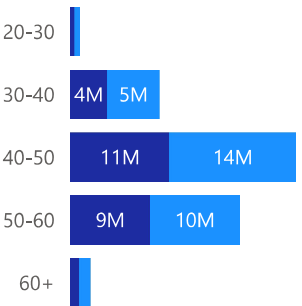
Platinum

Revenue by week

gender ● F ● M



Revenue by age group



customer_job	Sum of Revenue	Sum of interest_earned	Sum of income
--------------	----------------	------------------------	---------------

Blue-collar	6904279	9,52,800.57	72262158
-------------	---------	-------------	----------

Businessman	17387832	25,39,390.31	186959919
-------------	----------	--------------	-----------

Govt	8111701	11,60,016.37	88773989
------	---------	--------------	----------

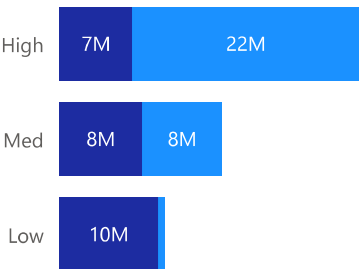
Retirees	4535184	6,30,359.24	48675030
----------	---------	-------------	----------

Selfemployeed	8261758	11,19,741.81	75313288
---------------	---------	--------------	----------

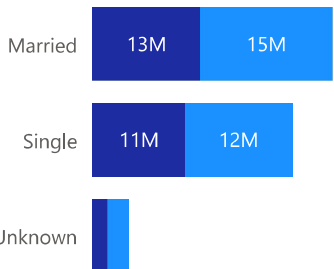
White-collar	10114656	14,41,073.93	103930055
--------------	----------	--------------	-----------

Total	55315410	78,43,382.23	575914439
--------------	-----------------	---------------------	------------------

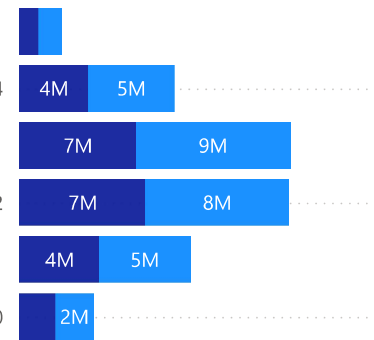
Revenue by income group



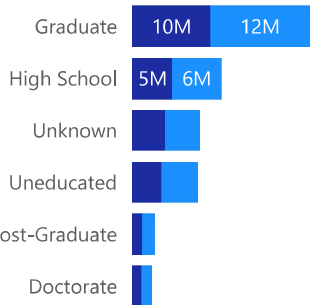
Revenue by marital status



Revenue by dependent count



Revenue by education level



Revenue by state

