

# Netflix Content Analysis

NOTE: I HAVE ANALYZED THE DATA ASSUMING THE MOVIES AND SHOWS ARE THE ONLY CONTENT AVAILABLE FOR US. I DID THIS FOR 2 BASIC REASONS, TO BETTER UNDERSTAND THE TRENDS OF RELEASE AND THE RELATION OF VARIOUS FACTORS IN A BETTER WAY. THE DATA CONSISTS OF DATA FROM 1945 TO 2022 BUT SINCE NOT ALL MOVIES WERE ADDED YET IN IT, I TRIED TO OMIT IT IN A COUPLE OF PLACES WHERE IT MIGHT ALTER THE TRENDS.

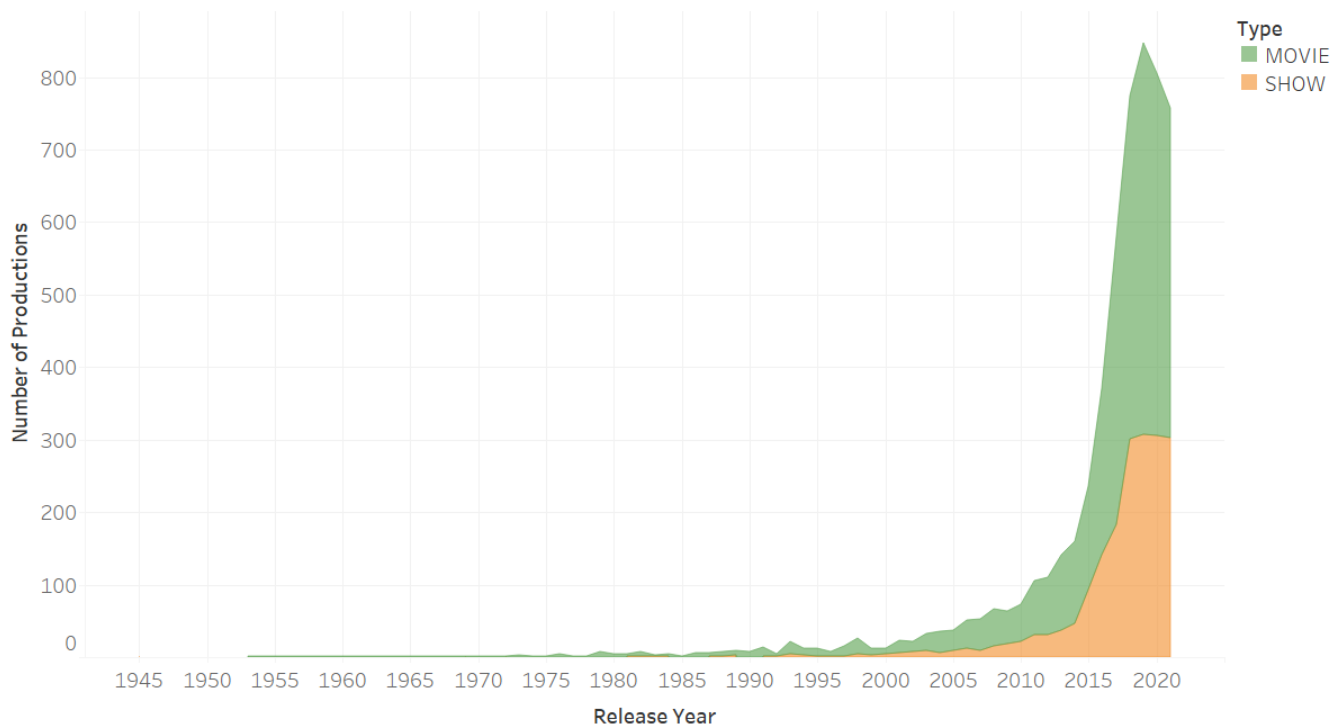
## KEY HIGHLIGHTS:

1. Shows surged, and movies declined post-2018, hinting at an audience shift.
2. Action-Thriller, Romance-Comedy pairs echo viewer preferences.
3. India and Japan showcase stories across cultures on Netflix.
4. Genres match ages, broadening content appeal.

## Exploring Netflix Content Trends through Time

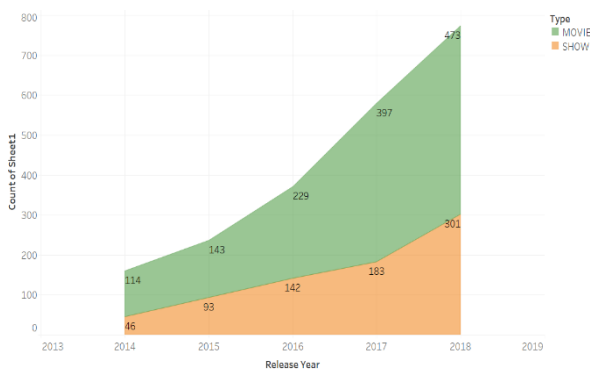
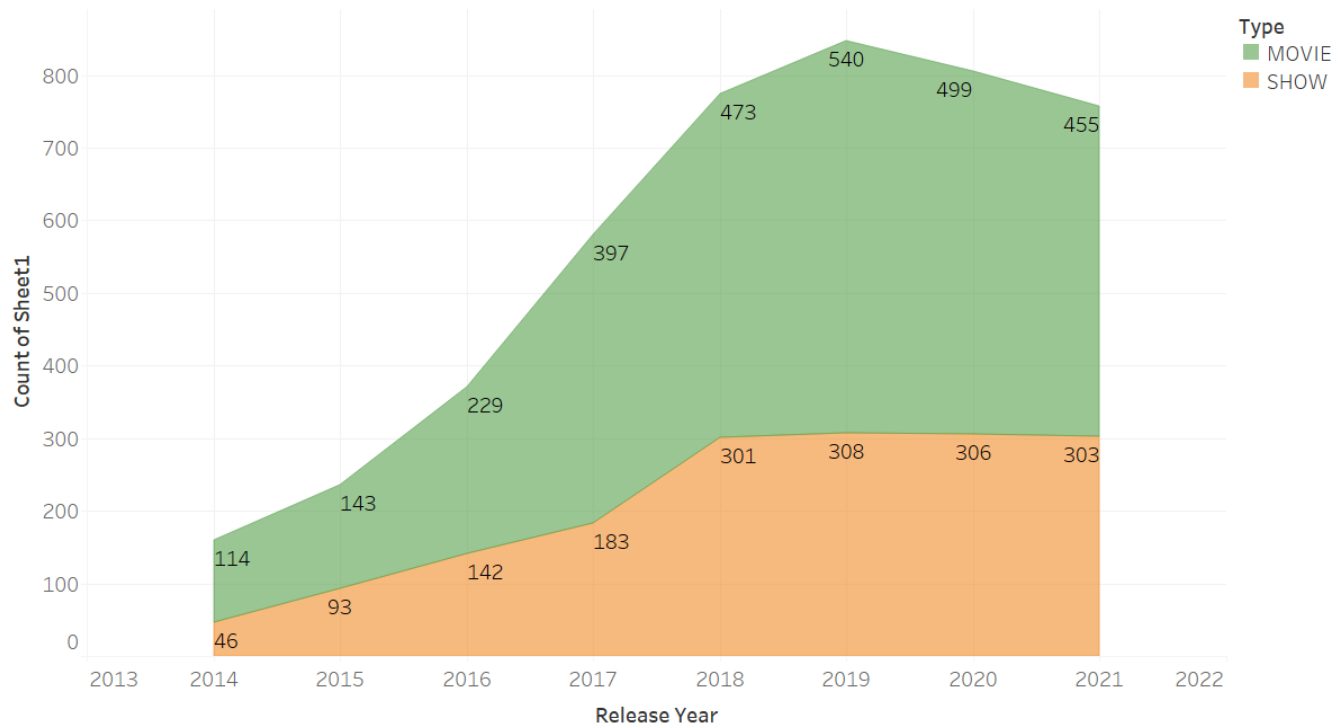
Let's initiate our analysis by examining the yearly trends in content production.

Count of Movies and Tv Shows each year



From the chart, we discern that a surge in show production occurred around 2014, while movies saw a similar push around 2015. The rate of movie releases per year experienced two notable increases, first around 2000, and then again in roughly 2015, resulting in a considerably higher annual movie release rate. A parallel observation emerges for shows; they exhibited two distinct rises, first circa 2004 and then around 2014, with a significantly higher yearly release rate during the latter period. However, these observations provide a high-level view. We must dive deeper into the data, as the graph shows a decline after 2019-2020. For a more comprehensive understanding, we've dissected the data into three distinct segments: content released from 2014 to 2021, 1990 to 2000, and 2000 to 2014.

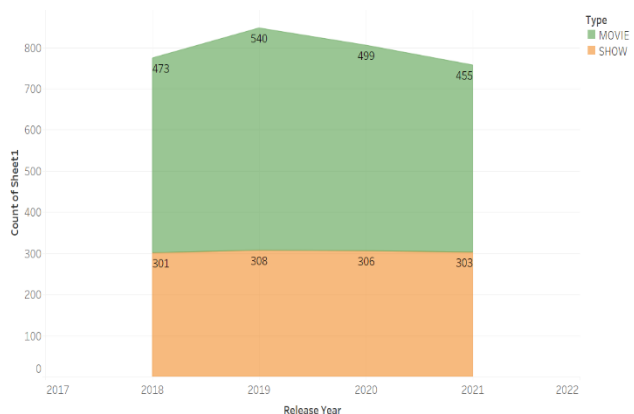
## Between 2014 and 2021, content production underwent dynamic changes.



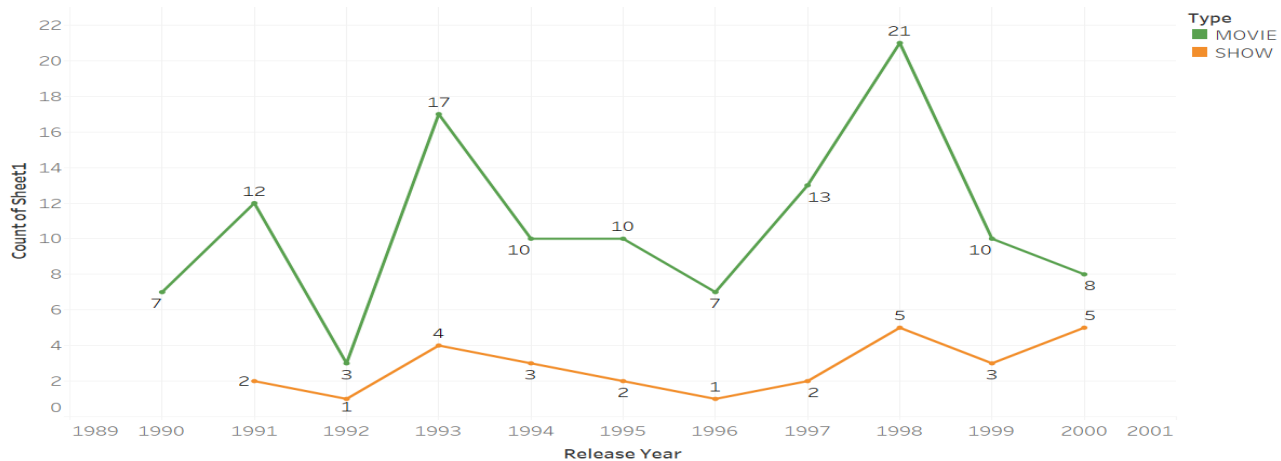
In the first subcategory, from 2014 to 2018, movies exhibited exponential growth, while shows experienced linear growth until 2017, followed by a significant upswing in 2018. During this period, the entertainment landscape appeared to favour movies, with their production booming and setting a remarkable pace.

In contrast, the subsequent period from 2018 to 2021 brought new dynamics into play. While the rate of movie production initially continued to rise in these years, its momentum was notably subdued compared to the earlier period. However, this upward trend was soon met by a decline in movie production, marked by a rate of -42.5. The potential influence of external factors like COVID-19 should be considered, although it's intriguing that show production remained remarkably consistent throughout this phase, challenging the idea that the pandemic was the sole driver of decline. **Could the decrease in movie production be a result of COVID-19?**

In parallel, the surge in show production, which commenced in 2018, might have influenced the decline in movie production. This intriguing correlation suggests a notable shift in audience preferences toward shows since 2018. Moreover, insights from a Forbes article highlight that industry analysts had already noted this evolving trend, and the pandemic may have accelerated the ongoing shift.

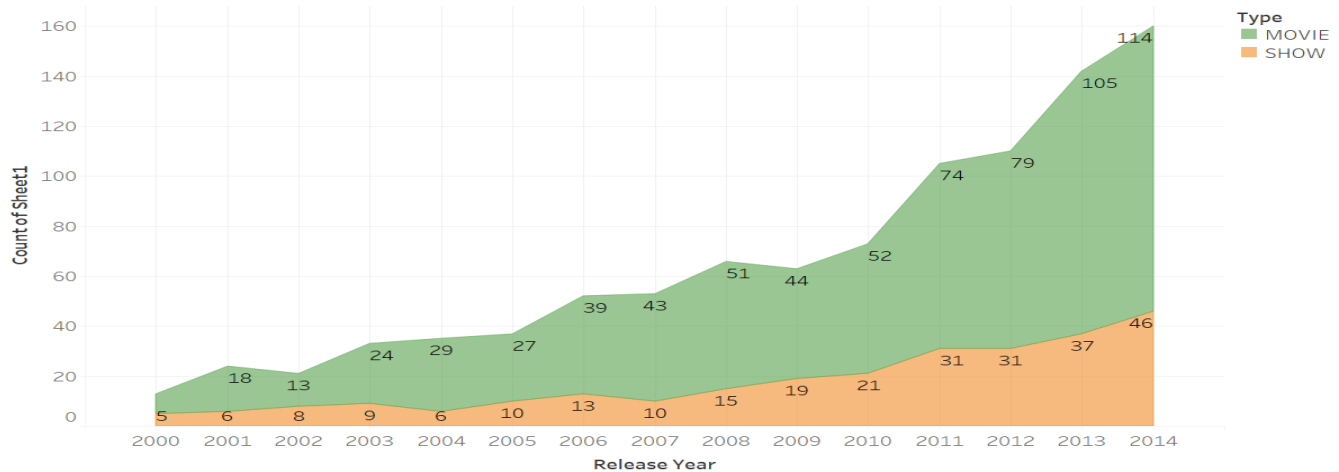


### During the 1990 to 2000 period, content production displayed fluctuating dynamics.



In this era, both movies and shows experienced volatility in production. For movies, a recurring pattern emerged—significant production increases were often followed by subsequent decreases. Notably, this pattern is evident in 1993, 1998, and the recent 2014-2018 period. The correlation between movie and show production becomes apparent during these peaks; when movies surged, show production followed suit, indicating a potential link between the two.

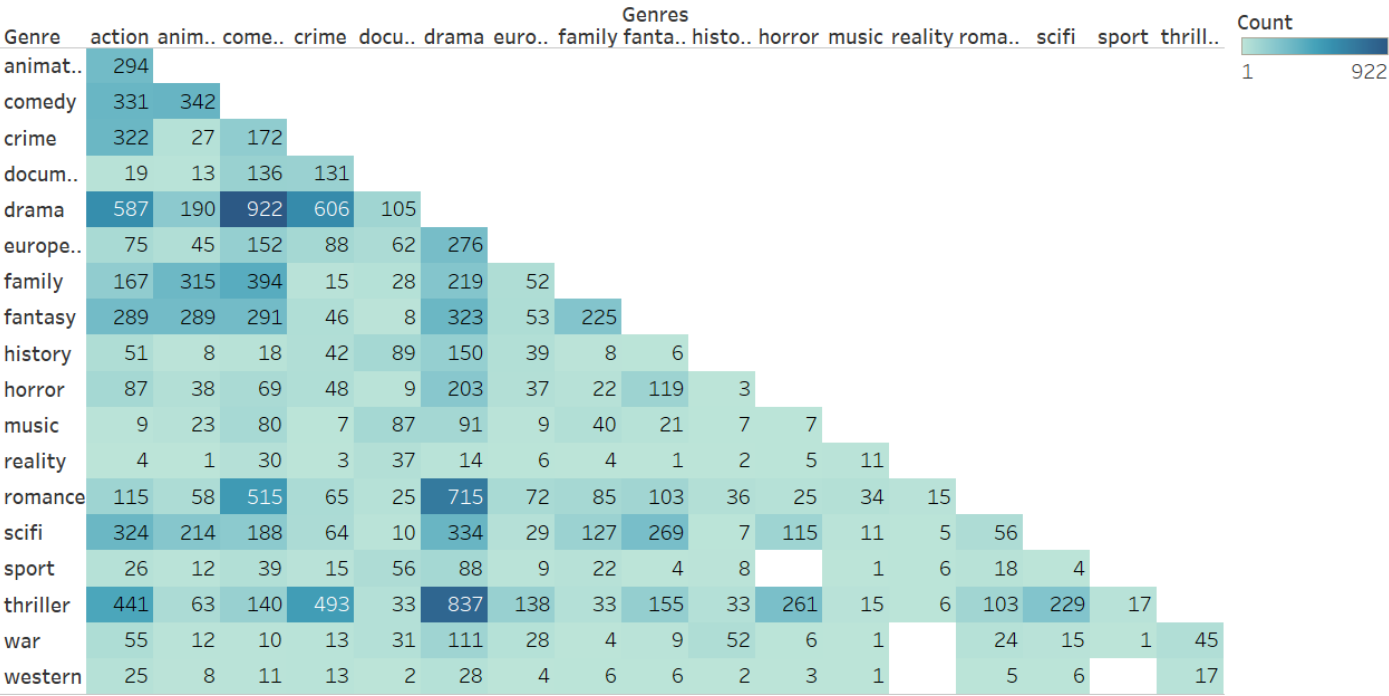
### From 2000 to 2014, content production experienced consistent growth and changing landscapes.



During this time frame, shows witnessed steady growth, notably beginning around 2007 and continuing without significant declines. This period marks the ascent of shows' popularity. Movies, on the other hand, saw consistent growth from 2000 to 2014, with no observable production declines during this period. This reaffirms 2010 as a pivotal year marking the rise of movies.

# Genre Dynamics on Netflix

Which Two Genres goes hand in hand the most



In this section, we delve into a fascinating exploration of genre dynamics within the realm of Netflix content. By analyzing the correlations between two distinct genres, we aim to uncover the genre pairings that frequently coexist in both movies and shows. As the world of entertainment becomes increasingly diverse, understanding the genres that often go hand in hand provides valuable insights into audience preferences and the evolving landscape of storytelling.

- Dynamic Alliances: Action and Thriller**

The action genre forms a robust alliance with thriller, creating a vibrant synergy that characterizes a significant portion of movies and shows. This partnership reflects viewers' craving for adrenaline-pumping action interwoven with suspenseful narratives.
- Heartfelt Entanglements: Comedy and Romance**

Comedy and romance share an intimate connection, showcasing the appeal of heart-warming, feel-good tales infused with romantic nuances. This combination caters to audiences seeking both laughter and emotional resonance in their entertainment.
- Compelling Convergence: Drama and Thriller**

Drama and thriller converge frequently, blending intense narratives and character-driven arcs to captivate audiences. This amalgamation caters to those who crave thought-provoking tales laced with suspenseful elements.
- Imaginative Companionship: Fantasy and Sci-Fi**

Fantasy and sci-fi intertwine seamlessly, captivating viewers with imaginative realms and futuristic concepts. This pairing resonates with those seeking narratives that transcend reality's boundaries.
- Tense Unions: Horror and Thriller**

Horror and thriller coexist closely, catering to audiences drawn to suspenseful narratives infused with fear and tension. This correlation appeals to fans of adrenaline-charged storytelling experiences.
- Emotional Journeys: Romance and Drama**

Romance and drama intersect frequently, highlighting the emotional depth and character-driven plots that resonate with viewers. This alignment underscores the timeless popularity of stories centered on human relationships.
- Historical Insights: War and Drama**

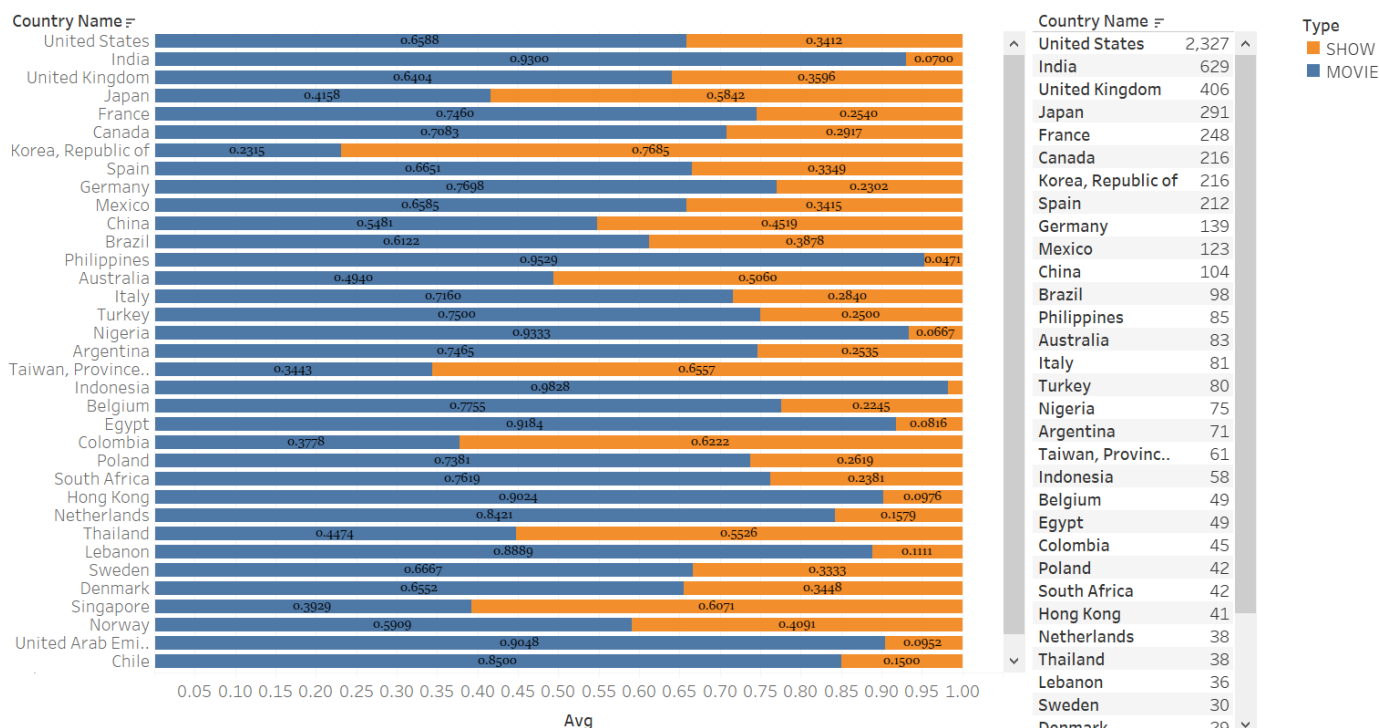
War and drama genres intertwine, offering narratives exploring the emotional impact of historical events. This connection provides a window into the human experience during times of conflict.
- Wholesome Harmony: Family and Animation**

Family and animation genres harmonize, catering to diverse audiences with content suitable for children and families. This blend satisfies the demand for inclusive, family-friendly entertainment.

By unraveling these genre correlations, our analysis not only informs content creation strategies for producers but also enriches viewers' appreciation of the diverse narratives they engage with.

# Global Content Contribution: Unveiling Country-Genre Relationships

In this segment, we embark on a global journey to unveil the distinctive contributions of various countries to the extensive library of Netflix content. By quantifying the share of movies and shows produced by each nation, we gain insights into the diverse cultural influences that shape the streaming platform's offerings. This exploration not only highlights the geographical origins of content but also underscores the platform's commitment to representing a wide spectrum of voices and narratives from around the world.



- United States: A Balanced Spectrum**

Movies: 65.9%      Shows: 34.1%

The United States leads the charge in content creation with an almost equal distribution between movies and shows, exemplifying its diverse storytelling prowess.

- India: Embracing Film Diversity**

Movies: 93.0%      Shows: 7.0%

India predominantly contributes to movies, showcasing its rich cinematic heritage and the cultural significance of the film.

- United Kingdom: Bridging Traditions**

Movies: 64.0%      Shows: 36.0%

The UK strikes a balance between movies and shows, emphasizing its role as a melting pot of classic and contemporary narratives.

- Japan: Showcasing Anime Mastery**

Movies: 41.6%      Shows: 58.4%

Japan's substantial focus on shows reflects its mastery of the realm of anime, capturing global audiences with captivating animated content.

- France: Nuanced Artistry**

Movies: 74.6%      Shows: 25.4%

France's emphasis on movies highlights its reputation for producing sophisticated and artful cinematic experiences.

- Canada: Diverse Contributions**

Movies: 70.8%      Shows: 29.2%

Canada's contributions reflect its diverse storytelling, spanning movies and shows that cater to varied tastes.

- **Korea, Republic of: Dramatic Impact**

Movies: 23.1%      Shows: 76.9%

Korean content predominantly comprises shows, demonstrating its global influence through compelling dramas and narratives.

- **Spain: A Balanced Palette**

Movies: 66.5%      Shows: 33.5%

Spain maintains a well-rounded portfolio with an equitable mix of movies and shows, offering an array of content choices.

- **Germany: Focusing on Film**

Movies: 76.9%      Shows: 23.1%

Germany's emphasis on movies underscores its commitment to cinematic storytelling and creative expression.

These insights provide a glimpse into the complex fabric of global content creation on Netflix, showcasing the unique contributions of each country to the platform's expansive library. The interplay of movies and shows underscores the versatility and cultural richness that collectively shape our entertainment experiences.

## **Exploring the Intersection of Age Certification and Genres in Netflix Content**

### Which Genre belongs to which Age Certification

Genre	Age Certification											Count
	G	NC-17	PG	PG-13	R	TV-14	TV-G	TV-MA	TV-PG	TV-Y	TV-Y7	
action	10	9	60	158	251	100	13	152	34	18	80	1537
animation	44	3	96	44	10	67	23	59	33	94	100	
comedy	66	4	178	204	181	157	40	241	66	56	92	1537
crime	3	5	27	60	239	63		268	4	1	1	
documentation	12	2	36	56	61	66	13	160	32		3	1537
drama	46	10	137	322	468	290	18	537	63	8	33	
european	5	1	23	63	122	22	12	41	8	11	10	1537
family	52		154	26	2	20	45	5	41	80	90	
fantasy	25	5	88	95	51	83	15	87	30	31	59	1537
history			11	43	42	30		53	8			
horror	2	4	2	49	117	30	1	71	12	1	1	1537
music	11		12	18	26	13	6	20	8	5	6	
No Data	1			1	5	3	2	2	3	5	2	1537
reality	1			2	1	50	11	56	50		1	
romance	27	2	74	137	107	104	8	96	21	1	7	1537
scifi	7	2	36	59	90	113	14	135	30	14	61	
sport	2		26	24	22	16	4	30	3		1	1537
thriller	4	7	32	151	406	67	3	245	11	2	6	
war	1	1	3	36	49	16		36	1			1537
western			3	6	25	4		7			3	

In this analysis, we delve into the intriguing relationship between age certification and genres in the landscape of Netflix content. By examining the distribution of age certifications across various genres, we unearth valuable insights into the alignment of content with different audience preferences. Here are the most noteworthy observations from our investigation:

- **Family-Friendly Fare: The G-Rated Allure**

Genres like animation, comedy, drama, family, fantasy, and romance predominantly hold the "G" certification, indicating their suitability for audiences of all ages. This alignment underscores the prevalence of heartwarming and inclusive narratives intended for family viewing.

- **Teen and Adult Engagement: PG and TV-14 Balance**

The genres spanning action, animation, comedy, drama, fantasy, and thriller commonly feature the "PG" and "TV-14" certifications. This finding highlights the balance between engaging storytelling and age-appropriate content, appealing to both teenagers and a broader audience.

- **Mature Exploration: The Realm of R-Rated Narratives**

The "R" certification frequently correlates with genres such as crime, drama, horror, and thriller. This observation reflects the inclination towards mature and intense narratives that cater to an adult audience, embracing complex themes and emotions.

- **Genre-agnostic Maturity: NC-17 and TV-MA Intricacies**

Genres like crime, drama, horror, and thriller are closely associated with both "NC-17" and "TV-MA" certifications. This suggests a willingness to explore mature content across various storytelling styles, while also addressing the complexity of human experiences.

- **Versatility in Genre Certification**

Certain genres exhibit a range of age certifications, reflecting their adaptability to cater to diverse audiences. This versatility underscores the multifaceted nature of content creation that transcends age boundaries.

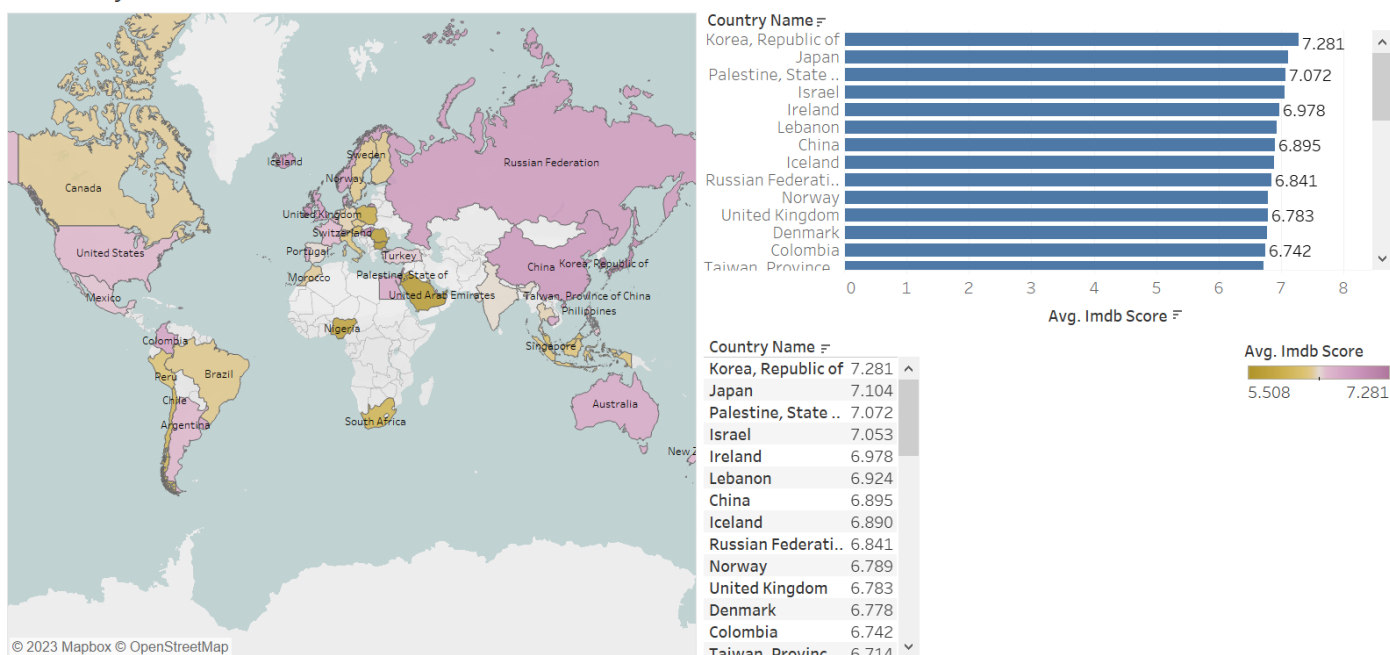
By examining the interplay between age certification and genres, our analysis provides a deeper understanding of how content creators navigate the fine line between storytelling and audience suitability. This exploration enriches our comprehension of the intricacies driving content selection and production on the Netflix platform.

## **Confluence of Quality, Popularity, and Global Recognition: Unveiling the Tapestry of Entertainment**

Amidst the bustling expanse of cinematic wonder and television marvels, an intricate dance between IMDB scores, TMDB popularity, and TMDB scores orchestrates a symphony of insight into content's quality, its allure to audiences, and its global resonance. Our voyage through this analysis, where these three pivotal metrics intertwine, is not just a journey of understanding storytelling; it's a glimpse into the delicate yet dynamic relationship between creators and the world they captivate.

### **The Quality-Recognition Nexus: IMDB Scores**

Country - IMDB Score



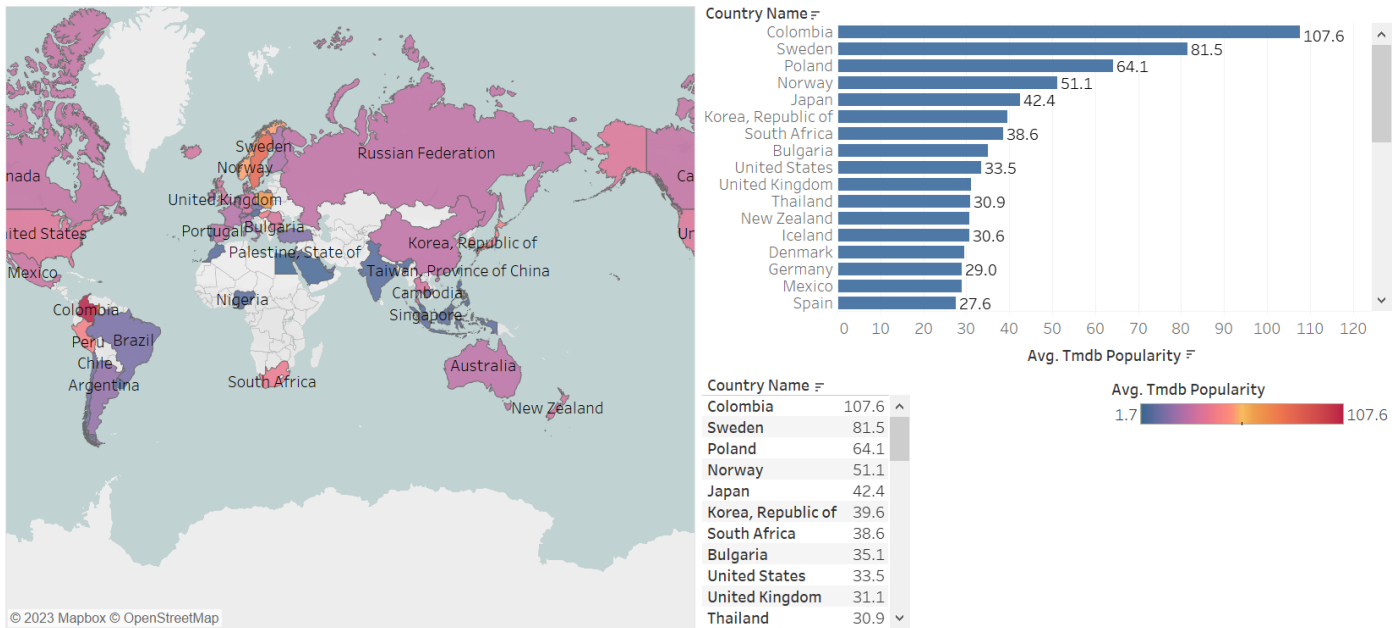
IMDB scores, akin to the echoes of a discerning audience's applause, provide a portal into the heart of artistic craftsmanship. Behold the enchantment of Japan and the Republic of Korea, where creativity takes flight and IMDB scores touch 7.10 and 7.28,



a symphony of storytelling brilliance. Here, numbers become the verses of tales that blend finesse and approval, where films and shows metamorphose into universal storytellers, transcending borders and speaking to souls across continents.

Cultural Narratives and Global Impact: TMDb Popularity

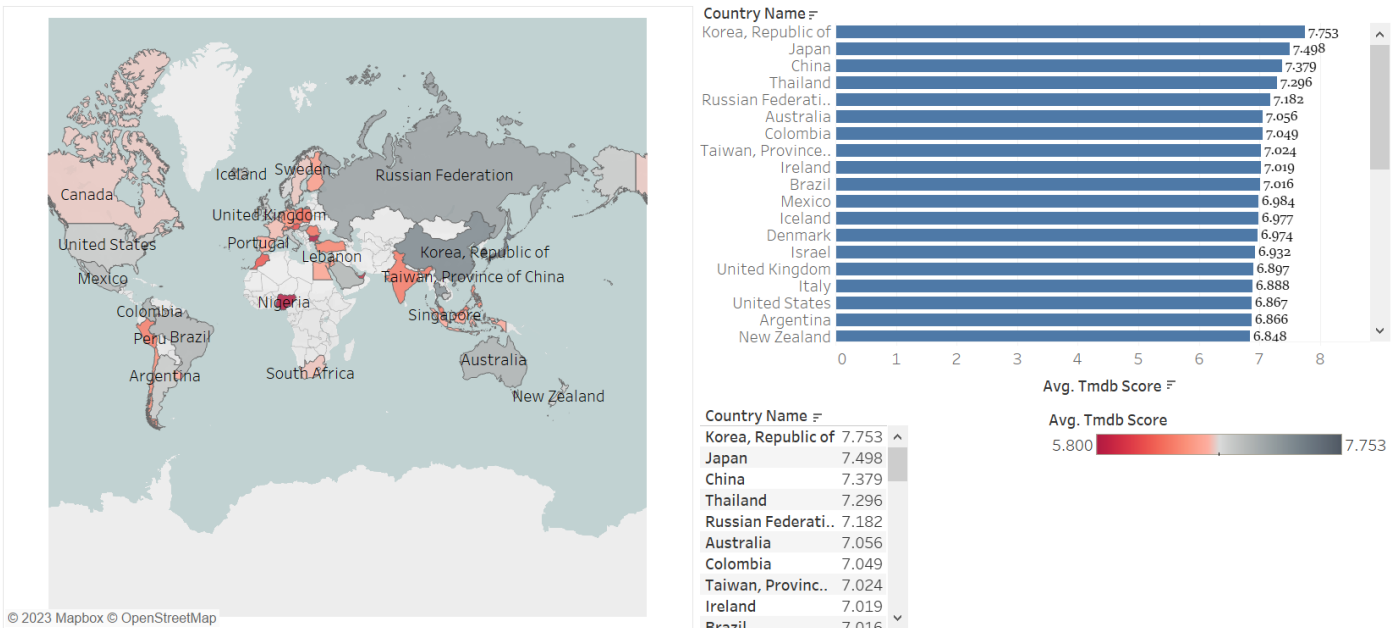
Country TMDb Popularity



In the grand theater of entertainment, where borders blur and narratives transcend, TMDb's popularity unfurls as the tapestry that unites global audiences. The echo of Japan's stories, resonating with a TMDb popularity of 42.45, reverberates across diverse cultures. Similarly, the United States (33.50 TMDb popularity) and Korea, Republic of (39.56 TMDb popularity) radiate an irresistible allure that traverses languages and traditions, proving that stories are passports to a united imagination.

Harmony of Appeal and Craftsmanship: TMDb Scores

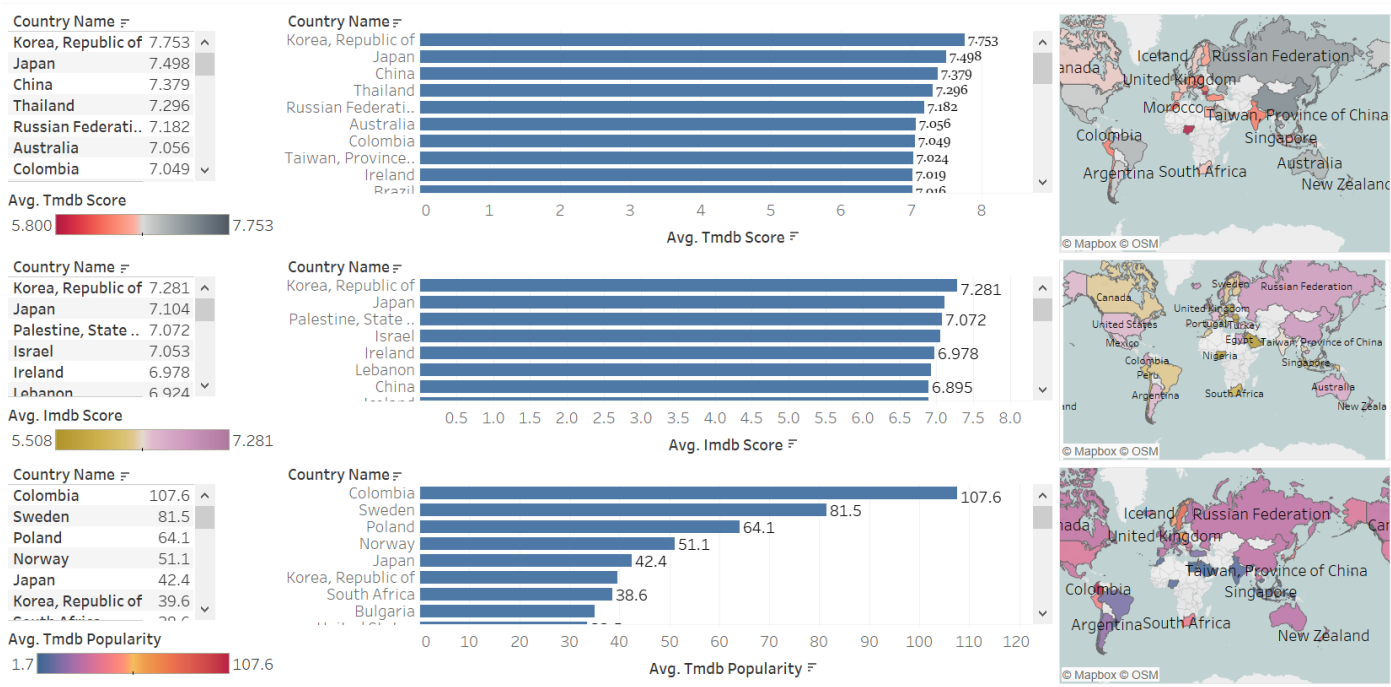
Country TMDb Score



The crescendo of our exploration arrives with TMDb scores, the culmination of storytelling's delicate dance. In this intricate choreography, Japan's content boasts a majestic 7.50 TMDb score, where narrative brilliance finds its zenith. Echoing this harmonious melody is Korea, Republic of, with a captivating 7.75 TMDb score, epitomizing the exquisite interplay between artistic prowess and audience adoration. Here, figures don't just quantify; they harmonize creativity with reception.



Harmonizing Quality, Reach, and Audience Connection



As the chapters of IMDB scores, TMDB popularity, and TMDB scores intertwine, they weave a vibrant tapestry of global storytelling. The enchantment of Japan's tales, the allure of the United States, and the magnetic narratives of Korea, Republic of, all converge in a tale of unquenchable thirst for exceptional content. This journey isn't just about entertainment; it's about the evolution of creativity's touch across humanity's heartstrings, forging connections beyond borders, transcending cultures, and painting a canvas of creativity, impact, and unity.