

# EMPLOYEE ATTRITION DASHBOARD

Human  
Resources

Research &  
Development

Sales

## Attrition by Gender

Male

Female

140

79

Count Of Employee

1470

Attrition

237

Attrition Rate

16%

Average Age

37

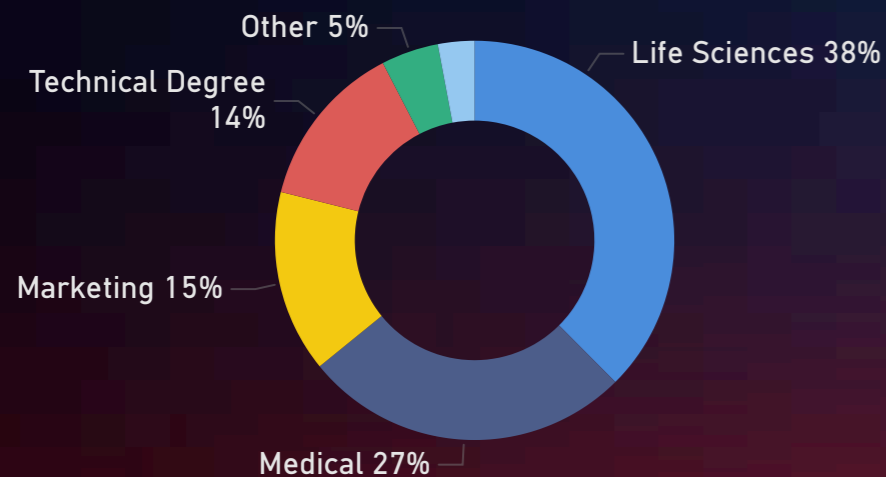
Average Salary

7K

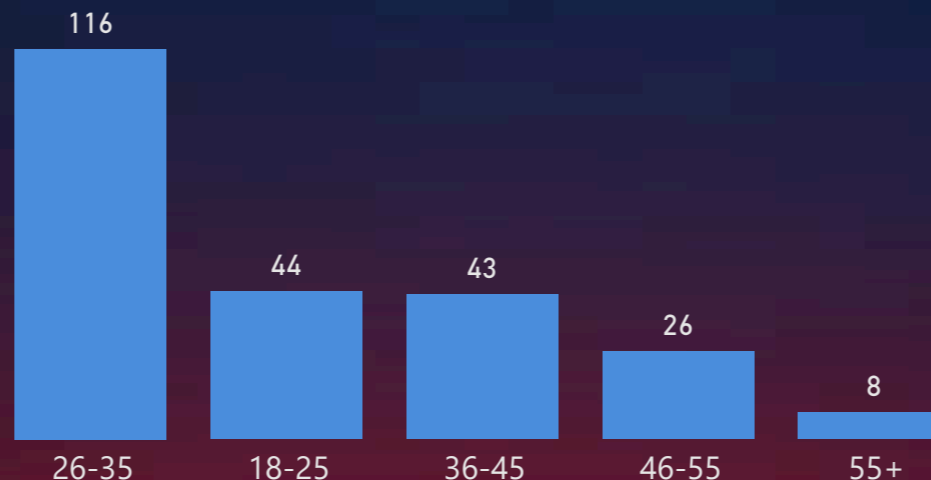
Average Years

7

## Attrition by Education



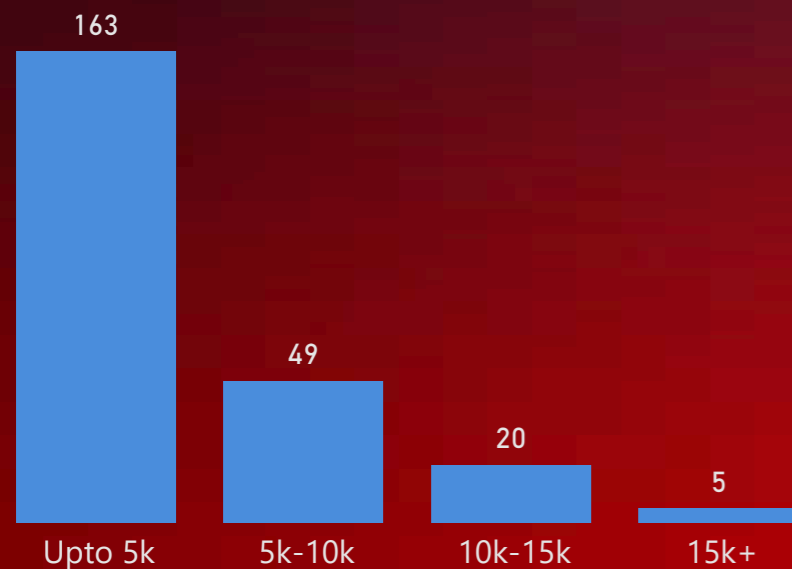
## Attrition by Age Group



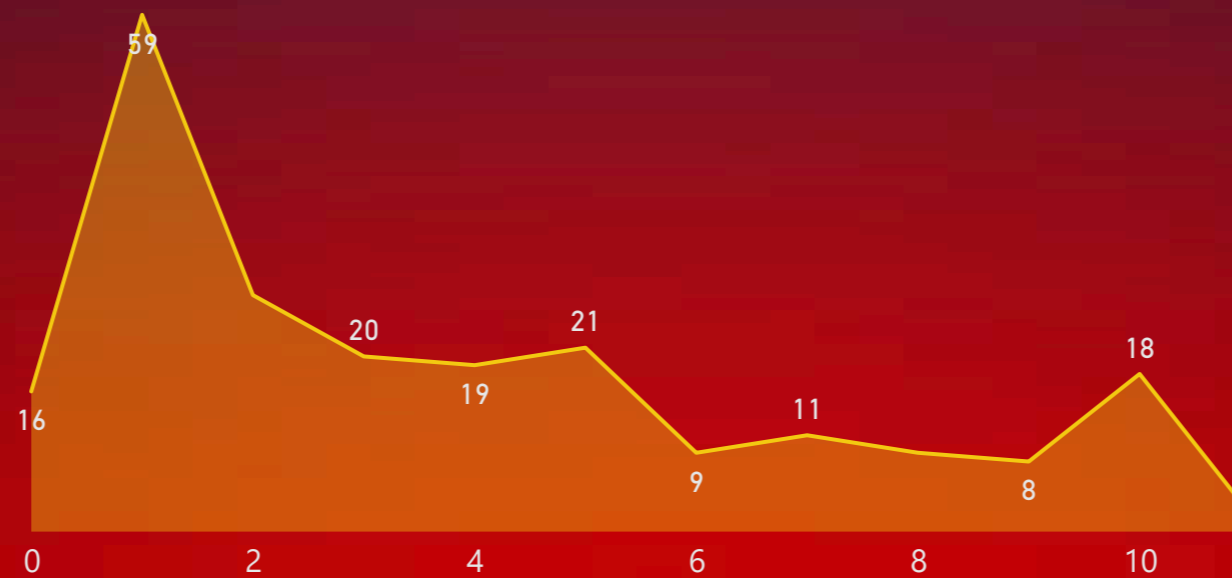
## JobRole

JobRole	1	2	3	4	Total
Sales Representative	7	10	9	7	33
Sales Executive	16	9	18	14	57
Research Scientist	13	10	15	9	47
Research Director	0	1	1	0	2
Manufacturing Director	2	2	4	2	10
Manager	1	2	1	1	5
Laboratory Technician	20	8	21	13	62
Human Resources	5	2	3	2	12
Healthcare Representative	2	2	1	4	9
Total	66	46	73	52	237

## Attrition by Salary Slab



## Attrition by Year at Work



## Attrition by Job Role

